# (GA0) DISTRICT OF COLUMBIA PUBLIC SCHOOLS

#### MISSION

The District of Columbia Public Schools (DCPS) is dedicated to serving the needs of public education from pre-kindergarten through twelfth grade. The Department of General Services (DGS), established in FY 2012, is the implementer agency for the substantial rehabilitation of existing facilities and the construction of new facilities. With guidance from the Office of the Deputy Mayor for Education, the two agencies are revising a Facilities Master Plan that will be submitted to Council for approval. DCPS capital projects are funded by a combination of long-term financing and pay-as-you-go revenues transferred from the General Fund.

#### CAPITAL PROGRAM OBJECTIVES

- 1. Direct and manage the modernization or construction of DCPS schools and facilities.
- 2. Manage routine maintenance, repairs, and small capital projects that are beyond the scope of the janitorial and custodial staff.
- 3. Implement education-related facility projects for other District agencies.

#### RECENT ACCOMPLISHMENTS

- · In FY2012, DGS completed the full modernization of Anacostia HS, Turner ES, and Moten ES in time for the school year.
- · Whittier EC received a cafeteria addition, and DGS completed its largest number of systemic modernizations to date at Amidon ES, Brookland EC at Bunker Hill, Bruce-Monroe ES at Parkview, Ketcham ES, LaSalle, Leckie ES, Nalle ES, Ross ES, and Simon ES in line with DCPS standards for "Phase 1" enhancement projects.
- · Construction progressed on Cardozo HS, Dunbar HS, and Stuart Hobson MS, with planning and design efforts underway on Ballou HS, Brookland MS, Duke Ellington School of the Performing Arts, Hearst ES, Mann ES, Powell ES, The historic Rose Reno School at Deal MS, and Roosevelt HS.
- · Stabilization efforts continued on various fronts with window replacement initiatives for Hyde ES, Jefferson MS, Ketcham ES, LaSalle Backus, and Simon ES. Door replacements occurred at Adams ES, Bunker Hill, and Peabody ES. Other stabilization initiatives consisted of remediation of fire and health code violations identified via work orders, along with HVAC and small capital improvements.
- · Over 50 percent of the trade jobs employed District residents, while DGS continued to exceed the CBE participation established by DSLBD, which is approximately 51 percent.
- · Design excellence is at the forefront of each DGS project, which is reflected in several awards from the design and construction industry:

#### 1. Eastern High School

• 2012 Excellence in Historic Preservation Award – (Historic Preservation Office within the DC Office of Planning)

#### 2. Wilson High School \

- 2012 State Historic Preservation Officer's Award
- 2012 CEFPI World Congress Lee J. Brokway Award for Outstanding Renovation
- 2012 AIA/DC Award of Merit in Historic Resources 2012 American School & University Magazine Architectural Showcase of Outstanding Design
- 2012 LEED Gold Certification in USGBC's LEED for Schools rating system
- 2012 WBC Craftsmanship Award winner in four categories: Atrium Skylight, Masonry, Structural Steel Framing, Foundations & Excavation
- 2012 NAIOP Award of Excellence Best Renovation Historic Restoration
- 2012 CMAA Project of the Year Honorable Mention Renovation / Modernization, Constructed Value Greater Than \$15M

#### Elements on this page of the Agency Summary include:

- Funding Tables: Past budget allotments show the allotment balance, calculated as allotments received to date less all obligations (the sum of expenditures, encumbrances, intra-District advances and pre-encumbrances). Agencies are allowed to encumber and pre-encumber funds up to the limit of a capital project's budget authority, which might be higher than allotments received to date. For this reason, a negative balance on a projectsheet does not necessarily indicate overspending or an anti-deficiency violation. A negative balance is permitted in this calculation of remaining allotment authority.
- Additional Appropriations Data (\$000): Provides a summary of the budget authority over the life of the project. The table can be read as follows:
  - Original 6-Year Budget Authority: Represents the authority from the fiscal year in which budget was first appropriated through the next 5 years.
  - Budget Authority Thru FY 2018: Represents the lifetime budget authority, including the 6 year budget authority for FY 2013 through 2018
  - . FY 2013 Budget Authority Revisions: Represents the changes to the budget authority as a result of reprogramming, redirections and rescissions (also reflected in Appendix F) for the current fiscal year.
  - 6-Year Budget Authority Thru 2018: This is the total 6-year authority for FY 2013 through FY 2018 including changes from the current fiscal year.
  - . Budget Authority Request for 2014 through 2019: Represents the 6 year budget authority for 2014 through 2019
  - Increase (Decrease): This is the change in 6 year budget requested for FY 2014 FY 2019 (change in budget authority is shown in Appendix A).
- Estimated Operating Impact: If a project has operating impacts that the agency has quantified, the effects are summarized in the respective year of impact
- FTE Data (Total budget in FTE Table might differ from actual budget due to rounding): Provides the number for Full Time Equivalent (FTE) employees approved as eligible to be charged to capital projects by, or on behalf of, the agency. Additionally it provides the total budget for these employees (Personal Services), the non personnel portion of the budget in the agency's capital plan and, the percentage of the agency CIP budget from either expense category.
- Facility Location Map: For those agencies with facilities projects, a map reflecting projects and their geographic location within the District of Columbia.

	Funding By Ph	nase - Prio	r Funding		P	roposed Fui	nding					
Phase	Allotments		Enc/ID-Adv	Pre-Enc	Balance	FY 2014	FY 2015	FY 2016	FY 2017	FY 2018	FY 2019	6 Yr Tota
(01) Design	28,754	18,384	3,963	326	6,081	500	0	0	0	0	0	50
(03) Project Management	53,424	45,642	4,464	12	3,306	14,201	15,868	14,554	12,442	13,788	14,734	85,58
(04) Construction	734,700	409,976	178,594	92,480	53,651	435,982	333,690	266,433	162,623	212,495	273,943	1,685,16
05) Equipment	20,451	14,241	5,286	41	884	0	0	0	0	0	0	
06) IT Requirements												
Development/Systems	2,187	2,175	0	12	0	0	2,538	0	0	0	0	2,53
Design												
(07) IT Development &	4.283	4,214	0	0	69	4,500	4,500	0	0	0	0	9,00
Testing	7,200	7,217	J	J	03	4,000	4,000	Ū	·	J	Ū	3,00
(08) IT Deployment &	7.077	5,038	1,123	8	907	0	0	0	0	0	0	
Tumover	,											
TOTALS	850,877	499,670	193,430	92,878	64,898	455,183	356,596	280,987	175,065	226,283	288,677	1,782,79
	Funding By So	urce - Pric	r Funding		P	roposed Fu	nding					
Source	Allotments	Spent	Enc/ID-Adv	Pre-Enc	Balance	FY 2014	FY 2015	FY 2016	FY 2017	FY 2018	FY 2019	6 Yr Tota
GO Bonds - New (0300)	816,392	475,524	186,641	92,543	61,684	455,183	356,596	280,987	175,065	226,283	288,677	1,782,79
Pay Go (0301)	26,675	17,770	6,789	335	1,780	0	0	0	0	0	0	
Equipment Lease (0302)	6,046	5,937	0	0	109	0	0	0	0	0	0	1
Capital QZAB Funds(0308)	1,663	339	0	0	1,325	0	0	0	0	0	0	1
Community HealthCare	101	101	0	0	٥	0	0	0	0	0	n	
Financing Fund (3109)		- 101	U	U	U	U	U	U	U	U	U	,
TOTALS	850,877	499,670	193,430	92,878	64,898	455,183	356,596	280,987	175,065	226,283	288,677	1,782,79
Additional Appropriation	n Data				erating Impa	ct Summary						
First Appropriation FY			2001 Ex	cpenditure (+	-) or	FY 2015 FY			٤,	Year		

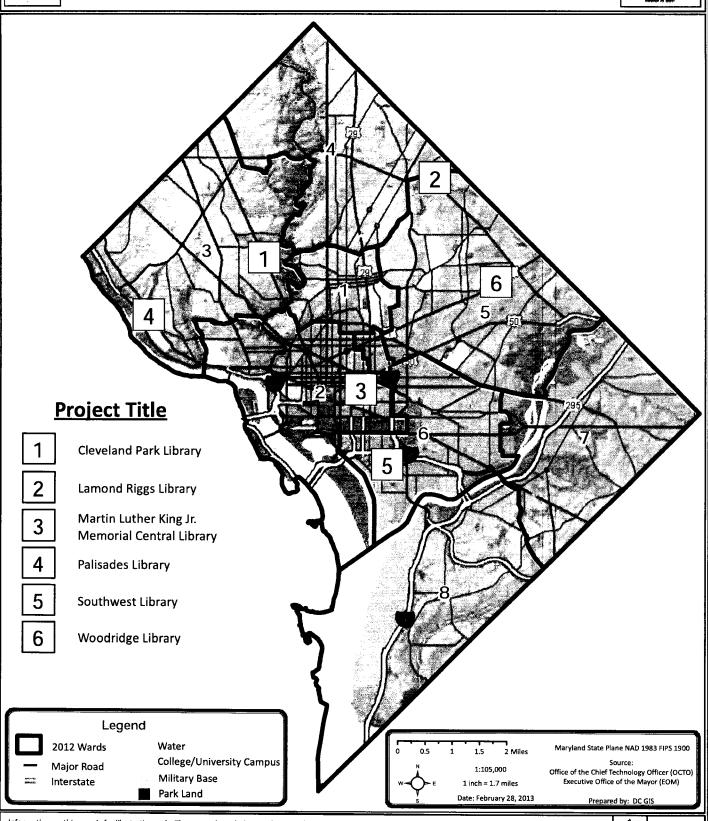
Additional Appropriation Data	Estimated Operating Impact Summary									
First Appropriation FY	2001	Expenditure (+) or	EV 2014	EV 2015	EV 2016	EV 2017	EV 2019	FY 2019	6 Year	
Original 6-Year Budget Authority	2,104,128	Cost Reduction (-)	1 1 2014	1 1 2013	1 1 2010	1 1 2017	1 1 2010	1 1 2013	Total	
Budget Authority Thru FY 2013	2,239,270	Personnel Services	3,740	6,307	7,642	8,364	9,376	9,842	45,270	
FY 2013 Budget Authority Changes		Materials/Supplies	673	1,212	1,468	1,662	1,836	1,928	8,778	
Reprogrammings YTD for FY 2013	509	Fixed Costs	8,020	14,431	17,482	19,791	21,868	22,957	104,549	
Current FY 2013 Budget Authority	2,239,779	Contractual Services	1,886	3,393	4,110	4,653	5,141	5,397	24,579	
Budget Authority Request for FY 2014	2,633,667	ΙΤ	718	1,292	1,566	1,772	1,959	2,056	9,363	
Increase (Decrease)	393,889	TOTAL	15,038	26,635	32,268	36,242	40,179	42,179	192,540	

Full Time Equivalent Data			
Object	FTE FY	2014 Budget	% of Project
Personal Services	12.8	1,379	0.3
Non Personal Services	0.0	453,804	99.7

DE GIS

# **District of Columbia Public Libraries**





Information on this map is for illustration only. The user acknowledges and agrees that the use of this information is at the sole risk of the user. No endorsement, liability, or responsibility for information or opinions expressed are assumed or accepted by any agency of the District of Columbia Government.



octo

# AM0-GM303-ADA COMPLIANCE - DCPS

Agency:

DISTRICT OF COLUMBIA PUBLIC SCHOOLS (GA0)

Implementing Agency:

DEPARTMENT OF GENERAL SERVICES (AM0)

Project No:

GM303

Ward:

Location:

DISTRICT-WIDE

Facility Name or Identifier: VARIOUS

Status:

Ongoing Subprojects

Useful Life of the Project:

Estimated Full Funding Cost: \$9,715,000

Description:

This stabilization project encompasses critical small capital modifications and mandates to ensure that school facilities are ADA compliant.

Justification:

Progress Assessment:

**Related Projects:** 

	Funding By Phase -	Prior Fundi	ng	-	Р	roposed Fu	inding					
Phase	Allotments	Spent En	c/ID-Adv	Pre-Enc	Balance	FY 2014	FY 2015	FY 2016	FY 2017	FY 2018	FY 2019	6 Yr Total
(04) Construction	1,196	76	331	364	424	1,217	2,181	2,181	939	1,001	1,000	8,519
TOTALS	1,196	76	331	364	424	1,217	2,181	2,181	939	1,001	1,000	8,519
	Funding By Source -	Prior Fund	ing		P	roposed F	unding					
Source	Allotments	Spent En		Pre-Enc	Balance	FY 2014	FY 2015	FY 2016	FY 2017	FY 2018	FY 2019	6 Yr Total
GO Bonds - New (0300)	1,196	<u> 76</u>	331	364	424	1,217	2,181	2,181	939	1,001	1,000	8,519
TOTALS	1 196	76	331	364	424	1 217	2 181	2 181	030	1.001	1 000	8 510

Additional Appropriation Data	
First Appropriation FY	2012
Original 6-Year Budget Authority	8,011
Budget Authority Thru FY 2013	7,716
FY 2013 Budget Authority Changes	. 0
Current FY 2013 Budget Authority	7,716
Budget Authority Request for FY 2014	9,715
Increase (Decrease)	1,999

Estimated Operating Impact Summary								
Expenditure (+) or Cost Reduction (-)	FY 2014	FY 2015	FY 2016	FY 2017	FY 2018	FY 2019	6 Yr Total	Ξ
No estimated operating impact								

Milestone Data	Projected	Actual
Environmental Approvals		
Design Start (FY)		
Design Complete (FY)		
Construction Start (FY)		
Construction Complete (FY)		
Closeout (FY)		

Full Time Equivalent Data			
Object	FTE	FY 2014 Budget	% of Project
Personal Services	0.0	· 0	0.0
Non Personal Services	0.0	1,217	100.0

# AM0-YY160-ADAMS ES MODERNIZATION/RENOVATION

Agency:

DISTRICT OF COLUMBIA PUBLIC SCHOOLS (GA0)

Implementing Agency:

DEPARTMENT OF GENERAL SERVICES (AM0)

**Project No:** 

YY160

Ward:

1

Location:

2000 19TH STREET NW

Facility Name or Identifier: ADAMS ES

Status:

In multiple phases

Useful Life of the Project:

Estimated Full Funding Cost:\$14,883,000

#### **Description:**

The Adams ES Modernization project involves the modernization and renovation of this school using a systemic/phased approach consisting of three phases. Each phase is spaced out over multiple fiscal years. The modernization will include classroom renovations; mechanical, electrical, window, and plumbing replacements; restoration of the exterior; new roofing; other interior improvements; new fixtures, furniture, and equipment; and IT upgrades.

#### Justification:

This project was included in the Master Facilities Plan adopted by Section 4111 of the Fiscal Year 2011 Budget Support Act of 2010. Improved learning environments contribute to student achievement. This project aligns with Sustainable DC Actions: Equity and Diversity 1.1 and Built Environment 3.5.

#### **Progress Assessment:**

#### **Related Projects:**

(Donais in Thousand	13 <i>)</i>											
	Funding By Phase	- Prior Fund	ding		i P	roposed Fi	unding					
Phase	Allotments	Spent E	nc/ID-Adv	Pre-Enc	Balance	FY 2014	FY 2015	FY 2016	FY 2017	FY 2018	FY 2019	6 Yr Total
(04) Construction	2,000	0	_ 0	1,990	9	0	7,877	0	0	0_	5,006	12,883
TOTALS	2,000	0	0	1,990	9	0	7,877	0	0	0	5,006	12,883
	Funding By Source	- Prior Fun	ding		P	roposed Fi	unding					
Source	Allotments	Spent E	nc/ID-Adv	Pre-Enc	Balance	FY 2014	FY 2015	FY 2016	FY 2017	FY 2018	FY 2019	6 Yr Total
GO Bonds - New (0300)	2,000	0	0	1,990	9	0	7,877	0	. 0	0_	5,006	12,883
TOTALS	2.000	0	0	1,990	9	0	7,877	0	0	0	5.006	12.883

Additional Appropriation Data	
First Appropriation FY	2012
Original 6-Year Budget Authority	8,990
Budget Authority Thru FY 2013	10,531
FY 2013 Budget Authority Changes	0
Current FY 2013 Budget Authority	10,531
Budget Authority Request for FY 2014	14,883
Increase (Decrease)	4.352

Milestone Data	Projected	Actual
Environmental Approvals	04/15/2015	
Design Start (FY)	01/05/2015	
Design Complete (FY)	05/31/2015	
Construction Start (FY)	06/30/2015	
Construction Complete (FY) Closeout (FY)	08/31/2022	

Expenditure (+) or Cost Reduction (-)	FY 2014	FY 2015	FY 2016	FY 2017	FY 2018	FY 2019	6 Year Total
Personnel Services	0	85	89	94	98	103	470
Materials/Supplies	0	15	16	16	17	18	82
Fixed Costs	0	177	186	195	205	215	977
Contractual Services	0	42	44	46	48	51	230
IT .	0	16	17	17	18	19	88
TOTAL	0	334	351	368	387	406	1,846

Full Time Equivalent Data			
Object	FTE	FY 2014 Budget	% of Project
Personal Services	0.0	0	0.0
Non Personal Services	0.0	0	0.0

#### AM0-YY176-AITON ES RENOVATION/MODERNIZATION

Agency:

DISTRICT OF COLUMBIA PUBLIC SCHOOLS (GA0)

Implementing Agency:

DEPARTMENT OF GENERAL SERVICES (AM0)

Project No:

YY176

Ward:

7

Location:

534 48TH PLACE NE

Facility Name or Identifier: AITON ES

Status:

In multiple phases

Useful Life of the Project:

30

Estimated Full Funding Cost:\$17,099,000

#### Description:

The Aiton ES Modernization project involves the modernization and renovation of this school using a systemic/phased approach consisting of three phases. Each phase is spaced out over multiple fiscal years. The modernization will include classroom renovations; mechanical, electrical, window, and plumbing replacements; restoration of the exterior; new roofing; other interior improvements; new fixtures, furniture, and equipment; and IT upgrades.

#### Justification:

This project was included in the Master Facilities Plan adopted by Section 4111 of the Fiscal Year 2011 Budget Support Act of 2010. Improved learning environments contribute to student achievement. This project aligns with Sustainable DC Actions: Equity and Diversity 1.1 and Built Environment 3.5.

#### **Progress Assessment:**

#### **Related Projects:**

(Dollars in I nousand	S)											
	Funding By Phase -	Prior Fundin	g		P	roposed Fi	unding					
Phase	Allotments	Spent Enc	/ID-Adv	Pre-Enc	Balance	FY 2014	FY 2015	FY 2016	FY 2017	FY 2018	FY 2019	6 Yr Totai
(04) Construction	0	_ 0	0	0	0	3,500	7,680	0	0	5,919	. 0	17,099
TOTALS	0	0	0	0	0	3,500	7,680	0		5,919	0	17,099
	Funding By Source	- Prior Fundir	ng		P	roposed F	unding					
Source	Aliotments	Spent Enc	/ID-Adv	Pre-Enc	Balance	FY 2014	FY 2015	FY 2016	FY 2017	FY 2018	FY 2019	6 Yr Total
GO Bonds - New (0300)	0	0	0	0	0	3,500	7,680	0	0	5,919	0	17,099
TOTALS				0	- 0	3 500	7 680	0	_	5 919		17 099

Additional Appropriation Data	
First Appropriation FY	2012
Original 6-Year Budget Authority	9,700
Budget Authority Thru FY 2013	9,294
FY 2013 Budget Authority Changes	0
Current FY 2013 Budget Authority	9,294
Budget Authority Request for FY 2014	17,099
Increase (Decrease)	7,805

Milestone Data	Projected	Actua
Environmental Approvals	04/15/2015	
Design Start (FY)	01/05/2015	
Design Complete (FY)	05/31/2015	
Construction Start (FY)	06/30/2015	
Construction Complete (FY) Closeout (FY)	08/31/2021	

Expenditure (+) or Cost Reduction (-)	FY 2014	FY 2015	FY 2016	FY 2017	FY 2018	FY 2019	6 Year Total
Personnel Services	0	85	89	94	98	103	470
Materials/Supplies	0	11	11	12	12	13	59
Fixed Costs	0	128	134	141	148	155	705
Contractual Services	0	30	31	33	35	36	166
iT	0	11	12	13	13	14	63
TOTAL	0	265	278	292	306	322	1,462

Full Time Equivalent Data			
Object	FTE	FY 2014 Budget	% of Project
Personal Services	0.0	0	0.0
Non Personal Services	0.0	3.500	100.0

# AM0-YY140-AMIDON ES MODERNIZATION/RENOVATION

Agency:

DISTRICT OF COLUMBIA PUBLIC SCHOOLS (GA0)

Implementing Agency:

DEPARTMENT OF GENERAL SERVICES (AM0)

Project No:

YY140

Ward:

6

Location:

401 I STREET SW

Facility Name or Identifier: AMIDON-BOWEN ES

Status:

In multiple phases

Useful Life of the Project:

Estimated Full Funding Cost:\$13,343,000

#### Description:

The Amidon ES Modernization project involves the modernization and renovation of this school using a systemic/phased approach consisting of three phases. Each phase is spaced out over multiple fiscal years. The modernization will include classroom renovations; mechanical, electrical, window. and plumbing replacements; restoration of the exterior; new roofing; other interior improvements; new fixtures, furniture, and equipment; and IT upgrades.

#### Justification:

This project was included in the Master Facilities Plan adopted by Section 4111 of the Fiscal Year 2011 Budget Support Act of 2010. Improved learning environments contribute to student achievement. This project aligns with Sustainable DC Actions: Equity and Diversity 1.1 and Built Environment 3.5.

#### **Progress Assessment:**

#### **Related Projects:**

(Donas m Thousand	"											
	Funding By Phase -	Prior Fun	ding		P	roposed Fu	unding					
Phase	Aliotments	Spent I	Enc/ID-Adv	Pre-Enc	Balance	FY 2014	FY 2015	FY 2016	FY 2017	FY 2018	FY 2019	6 Yr Total
(04) Construction	6,000	5,955	_ 42	2	1	0	0	0	0	7,343	0	7,343
TOTALS	6,000	5,955	42	2	1	0	0	0	0	7,343	0	7,343
	Funding By Source -	Prior Fur	nding			roposed Fu	unding					
Source	Allotments	Spent I	Enc/ID-Adv	Pre-Enc	Balance	FY 2014	FY 2015	FY 2016	FY 2017	FY 2018	FY 2019	6 Yr Total
GO Bonds - New (0300)	5,895	5,853	42	0	0	0	0	0	0	7,343	0	7,343
Pay Go (0301)	105	103	0_	2	1	_ 0	0	0	0		0	0
TOTALS	6,000	5,955	42	2	1	0	0	0	0	7,343		7,343

Additional Appropriation Data	
First Appropriation FY	2012
Original 6-Year Budget Authority	13,200
Budget Authority Thru FY 2013	12,876
FY 2013 Budget Authority Changes	, o
Current FY 2013 Budget Authority	12,876
Budget Authority Request for FY 2014	13,343
Increase (Decrease)	467

Milestone Data	Projected	Actu
Environmental Approvals	04/15/2011	
Design Start (FY)	01/05/2011	
Design Complete (FY)	05/31/2011	
Construction Start (FY)	06/30/2011	
Construction Complete (FY)	08/31/2021	
Closeout (FY)		

Estimated Operat	ing Imp	act Sum	mary				
Expenditure (+) or Cost Reduction (-)	FY 2014	FY 2015	FY 2016	FY 2017	FY 2018	FY 2019	6 Year Total
Personnel Services	85	89	94	98	103	108	578
Materials/Supplies	13	14	15	15	16	17	90
Fixed Costs	158	166	174	183	192	202	1,075
Contractual Services	37	39	41	43	45	47	253
IT	14	15	_ 16	16	17	18	96
TOTAL	308	323	339	356	374	393	2,093

Full Time Equivalent Data		-	
Object	FTE	FY 2014 Budget	% of Project
Personal Services	0.0	0	0.0
Non Personal Services	0.0	0	0.0

#### AM0-YY105-ANNE M. GODING ES

Agency:

DISTRICT OF COLUMBIA PUBLIC SCHOOLS (GA0)

Implementing Agency:

DEPARTMENT OF GENERAL SERVICES (AM0)

Project No:

YY105

Ward:

6

Location:

920 F STREET NE

Facility Name or Identifier: PROSPECT LEARNING CENTER

Status:

In multiple phases

Useful Life of the Project:

30

Estimated Full Funding Cost:\$12,627,000

Description:

The Anne M. Goding ES Modernization project involves the modernization and renovation of the former Prospect school using a systemic/phased approach consisting of three phases. Each phase is spaced out over multiple fiscal years. The modernization will include classroom renovations; mechanical, electrical, window, and plumbing replacements; restoration of the exterior; new roofing; other interior improvements; new fixtures, furniture, and equipment; and IT upgrades.

#### Justification:

This project was included in the Master Facilities Plan adopted by Section 4111 of the Fiscal Year 2011 Budget Support Act of 2010. Improved learning environments contribute to student achievement. This project aligns with Sustainable DC Actions: Equity and Diversity 1.1 and Built Environment 3.5.

#### **Progress Assessment:**

#### **Related Projects:**

(Dollars in Thousand	s)											
	Funding By Phase -	Prior Fundir	g		P	roposed F	unding					
Phase	Allotments	Spent End	/ID-Adv	Pre-Enc	Balance	FY 2014	FY 2015	FY 2016	FY 2017	FY 2018	FY 2019	6 Yr Tota
(04) Construction	0	0	_ 0	0	0	0	8,074	0	0	0	4,553	12,627
TOTALS	0	0	0	0	0	0	8,074	0	0	0	4,553	12,627
	Funding By Source	- Prior Fundir	ng		P	roposed F	unding					
Source	Allotments	Spent End	/ID-Adv	Pre-Enc	Balance	FY 2014	FY 2015	FY 2016	FY 2017	FY 2018	FY 2019	6 Yr Total
GO Bonds - New (0300)	0	0	_ 0	. 0	0	0	8,074	0	0	0	4,553	12,627
TOTALS	0	0			0	0	8.074	0	0	0	4 553	12 627

Additional Appropriation Data	
First Appropriation FY	2012
Original 6-Year Budget Authority	4,282
Budget Authority Thru FY 2013	8,270
FY 2013 Budget Authority Changes	0
Current FY 2013 Budget Authority	8,270
Budget Authority Request for FY 2014	12,627
Increase (Decrease)	4,357

Milestone Data	Projected	Actual
Environmental Approvals	04/15/2016	
Design Start (FY)	01/15/2016	
Design Complete (FY)	05/31/2016	
Construction Start (FY)	06/30/2016	
Construction Complete (FY)	08/31/2022	
Closeout (FY)		

Expenditure (+) or Cost Reduction (-)	FY 2014	FY 2015	FY 2016	FY 2017	FY 2018	FY 2019	6 Year Total
Personnel Services	0	0	85	89	94	98	366
Materials/Supplies	0	0	11	12	12	13	48
Fixed Costs	0	0	132	139	146	153	570
Contractual Services	0	0	31	33	34	36	134
IT	0	0	12	12	13	14	51
TOTAL	0	0	271	285	299	314	1,169

Full Time Equivalent Data			
Object	FTE	FY 2014 Budget	% of Project
Personal Services	0.0	Ō	0.0
Non Personal Services	0.0	0	0.0



#### AM0-NA637-BALLOU SHS

Agency:

DISTRICT OF COLUMBIA PUBLIC SCHOOLS (GA0)

Implementing Agency:

DEPARTMENT OF GENERAL SERVICES (AM0)

Project No:

NA637

Ward:

8

Location:

3720 4TH STREET SE

Facility Name or Identifier: BALLOU SHS

Status:

In multiple phases

Useful Life of the Project:

Estimated Full Funding Cost:\$146,136,000

The Ballou HS Modernization project encompasses the construction of a new state-of-the-art high school, demolition of the former high school and the construction of a new stadium.

#### Justification:

This project is included in the Master Facilities Plan adopted by Section 4111 of the Fiscal Year 2011 Budget Support Act of 2010. Improved learning environments contribute to student achievement. This project aligns with Sustainable DC Actions: Equity and Diversity 1.1 and Built Environment 3.5.

#### Progress Assessment:

#### Related Projects:

(Dollars in Thousands)

(Dollars in Thousand	is)											
	Funding By Phase -	Prior Fur	nding	Proposed Funding								
Phase	Allotments	Spent	Enc/ID-Adv	Pre-Enc	Balance	FY 2014	FY 2015	FY 2016	FY 2017	FY 2018	FY 2019	6 Yr Totai
(01) Design	1,962	1,941	1	0	20	0	0	0	٥	0	0	0
(04) Construction	57,292	6,278	12,014	28,898	10,101	85,153	1,729	0	0	0	0	86,882
TOTALS	59,254	8,219	12,016	28,898	10,121	85,153	1,729	0	0	0	0	86,882
	Funding By Source	- Prior Fu	nding		Р	roposed Fi	unding					
Source	Aliotments	Spent	Enc/ID-Adv	Pre-Enc	Balance	FY 2014	FY 2015	FY 2016	FY 2017	FY 2018	FY 2019	6 Yr Total
GO Bonds - New (0300)	59,101	8,219	12,016	28,898	9,968	85,153	1,729	0	0	0	0	86,882
Pay Go (0301)	153	_0	0	0	153	0	0	0	0	0		0
TOTALS	59,254	8,219	12,016	28,898	10,121	85,153	1,729	0	0	0		86,882

Additional Appropriation Data	
First Appropriation FY	2012
Original 6-Year Budget Authority	3,180
Budget Authority Thru FY 2013	114,016
FY 2013 Budget Authority Changes	0
Current FY 2013 Budget Authority	114,016
Budget Authority Request for FY 2014	146,136
Increase (Decrease)	32,120

Expenditure (+) or Cost Reduction (-)	FY 2014	FY 2015	FY 2016	FY 2017	FY 2018	FY 2019	6 Year Total
Personnel Services	0	170	178	187	197	207	939
Materials/Supplies	0	92	97	102	107	112	511
Fixed Costs	0	1,102	1,157	1,215	1,275	1,339	6,087
Contractual Services	0	259	272	286	300	315	1,431
IT	0	99	104	109	114	120	545
TOTAL	Ö	1,722	1,808	1,898	1,993	2,093	9,514

Milestone Data	Projected
Environmental Approvals	04/15/2011
Design Start (FY)	01/01/2011
Design Complete (FY)	05/31/2012
Construction Start (FY)	06/15/2014
Construction Complete (FY)	08/31/2015
Closeout (FY)	

Full Time Equivalent Data			
Object	FTE	FY 2014 Budget	% of Project
Personal Services	0.0	0	0.0
Non Personal Services	0.0	85,153	100.0

# AM0-YY177-BANCROFT ES MODERNIZATION/RENOVATION

Agency:

DISTRICT OF COLUMBIA PUBLIC SCHOOLS (GA0)

Implementing Agency:

DEPARTMENT OF GENERAL SERVICES (AM0)

Project No:

YY177

Ward:

1

Location:

1735 NEWTON STREET NW

Facility Name or Identifier: BANCROFT ES Status:

In multiple phases

Useful Life of the Project:

Estimated Full Funding Cost:\$18,282,000

#### Description:

The Bancroft ES Modernization project involves the modernization and renovation of this school using a systemic/phased approach consisting of three phases. Each phase is spaced out over multiple fiscal years. The modernization will include classroom renovations; mechanical, electrical, window, and plumbing replacements; restoration of the exterior; new roofing; other interior improvements; new fixtures, furniture, and equipment; and IT upgrades.

#### Justification:

This project was included in the Master Facilities Plan adopted by Section 4111 of the Fiscal Year 2011 Budget Support Act of 2010. Improved learning environments contribute to student achievement. This project aligns with Sustainable DC Actions: Equity and Diversity 1.1 and Built Environment 3.5.

#### **Progress Assessment:**

#### **Related Projects:**

(Donais in Thousands)	,											
	Funding By Phase -	Prior Fundin	g		Р	roposed F	unding					
Phase	Allotments	Spent Enc/	ID-Adv	Pre-Enc	Balance	FY 2014	FY 2015	FY 2016	FY 2017	FY 2018	FY 2019	6 Yr Total
(04) Construction	0	0	0	0	0	5,296	5,536	0	0	0_	7,450	18,282
TOTALS	0	0	0	0	0	5,296	5,536	0	0	0	7,450	18,282
	Funding By Source	Prior Fundin	g		P	roposed Fi	unding					
Source	Allotments	Spent Enc.	1D-Adv	Pre-Enc	Balance	FY 2014	FY 2015	FY 2016	FY 2017	FY 2018	FY 2019	6 Yr Total
GO Bonds - New (0300)			0_	0		5,296	5,536	_0	0	0_	7,450	18,282
TOTALS						5 296	5 536		- 0		7.450	18 282

Additional Appropriation Data	2010
First Appropriation FY	2012
Original 6-Year Budget Authority	12,933
Budget Authority Thru FY 2013	12,267
FY 2013 Budget Authority Changes	C
Current FY 2013 Budget Authority	12,267
Budget Authority Request for FY 2014	18,282
Increase (Decrease)	6.015

Milestone Data	Projected	Actual
Environmental Approvals	04/15/2016	
Design Start (FY)	01/05/2016	
Design Complete (FY)	05/31/2016	
Construction Start (FY)	06/30/2016	
Construction Complete (FY) Closeout (FY)	08/31/2022	

Estimated Operat	ing Imp	act Sumi	mary				
Expenditure (+) or Cost Reduction (-)	FY 2014	FY 2015	FY 2016	FY 2017	FY 2018	FY 2019	6 Year Total
Personnel Services	0	0	85	89	94	98	366
Materials/Supplies	0	0	15	16	16	17	64
Fixed Costs	0	0	178	187	196	205	766
Contractual Services	0	0	42	44	46	48	180
IT	0	0	16	17	18	18	69
TOTAL	0	0	336	353	370	386	1,445

Full Time Equivalent Data			
Object	FTE	FY 2014 Budget	% of Project
Personal Services	0.0	_ 0	0.0
Non Personal Services	0.0	5 296	100.0

# AM0-YY101-BANNEKER HS MODERNIZATION/RENOVATION

DISTRICT OF COLUMBIA PUBLIC SCHOOLS (GA0)

Implementing Agency:

DEPARTMENT OF GENERAL SERVICES (AM0)

Project No:

YY101

Ward:

Location:

800 EUCLID STREET NW

Facility Name or Identifier: BANNEKER HS

Status:

In multiple phases

Useful Life of the Project:

Estimated Full Funding Cost:\$63,025,000

### **Description:**

Full modernization of Banneker HS consists of designing and constructing a fully renovated high school. The work includes: hazardous material abatement, interior renovation, exterior façade improvements, window and roof replacement, interior improvements, structural modifications, HVAC/Electrical/Plumbing systems replacement, site improvements, FFE, and AV/IT improvements.

This project was included in the Master Facilities Plan adopted by Section 4111 of the Fiscal Year 2011 Budget Support Act of 2010. Improved learning environments contribute to student achievement. This project aligns with Sustainable DC Actions: Equity and Diversity 1.1 and Built Environment 3.5.

#### **Progress Assessment:**

#### **Related Projects:**


(Donars in Thousand	3)											
	Funding By Phase	e - Prior Fu	nding			Proposed F	unding					
Phase	Allotments	Spent	Enc/ID-Adv	Pre-Enc	Balance	FY 2014	FY 2015	FY 2016	FY 2017	FY 2018	FY 2019	6 Yr Total
(04) Construction	0	0		0	0	0	0	2,157	20,976	39,892	0	63,025
TOTALS		0		0	0	0	0	2,157	20,976	39,892	0	63,025
	Funding By Sourc	e - Prior Fu	ınding			Proposed F	unding					
Source	Allotments	Spent	Enc/ID-Adv	Pre-Enc	Balance	FY 2014	FY 2015	FY 2016	FY 2017	FY 2018	FY 2019	6 Yr Total
GO Bonds - New (0300)		0	C	0	0	0	0	2,157	20,976	39,892	0	63,025
TOTALS						0	0	2,157	20,976	39,892		63,025

Additional Appropriation Data	
First Appropriation FY	2012
Original 6-Year Budget Authority	42,108
Budget Authority Thru FY 2013	58,242
FY 2013 Budget Authority Changes	0
Current FY 2013 Budget Authority	58,242
Budget Authority Request for FY 2014	63,025
Increase (Decrease)	4,783

Milestone Data	Projected	Actual
Environmental Approvals	04/15/2016	
Design Start (FY)	01/15/2016	
Design Complete (FY)	05/31/2016	
Construction Start (FY)	06/30/2016	
Construction Complete (FY)	08/31/2018	
Closeout (FY)		

Expenditure (+) or Cost Reduction (-)	FY 2014	FY 2015	FY 2016	FY 2017	FY 2018	FY 2019	6 Year Total
Personnel Services	0	0	0	0	170	178	348
Materials/Supplies	0	0	0	0	45	47	92
Fixed Costs	0	0	0	0	536	563	1.099
Contractual Services	0	0	0	0	126	132	258
IT	0	0	0	0	48	50	98
TOTAL	0	0	0	0	925	971	1.896

Full Time Equivalent Data			
Object	FTE	FY 2014 Budget	% of Project
Personal Services	0.0	_ 0	0.0
Non Personal Services	0.0	0	0.0



#### AM0-YY161-BEERS ES MODERNIZATION/RENOVATION

Agency: DISTRICT OF COLUMBIA PUBLIC SCHOOLS (GA0)

Implementing Agency: DEPARTMENT OF GENERAL SERVICES (AM0)

Project No: YY16
Ward: 7

**Location:** 3600 ALABAMA AVENUE SE

Facility Name or Identifier: BEERS ES
Status: In multiple phases

Useful Life of the Project: 30

Estimated Full Funding Cost: \$21,343,000

#### Description:

The Beers ES Modernization project involves the modernization and renovation of this school using a systemic/phased approach consisting of three phases. Each phase is spaced out over multiple fiscal years. The modernization will include classroom renovations; mechanical, electrical, window, and plumbing replacements; restoration of the exterior; new roofing; other interior improvements; new fixtures, furniture, and equipment; and IT upgrades.

#### Justification:

This project was included in the Master Facilities Plan adopted by Section 4111 of the Fiscal Year 2011 Budget Support Act of 2010. Improved learning environments contribute to student achievement. This project aligns with Sustainable DC Actions: Equity and Diversity 1.1 and Built Environment 3.5.

#### Progress Assessment:

#### **Related Projects:**

(Dollars in Thousand	IS)											
	Funding By Phase -	Prior Fur	nding		Р	roposed Fi	unding					
Phase	Allotments	Spent	Enc/ID-Adv	Pre-Enc	Balance	FY 2014	FY 2015	FY 2016	FY 2017	FY 2018	FY 2019	6 Yr Total
(04) Construction	15,147	501	14,101	29	517	0	0	0	. 0	6,196	0_	6,196
TOTALS	15,147	501	14,101	29	517	0	0	0	0	6,196	0	6,196
	Funding By Source	- Prior Fu	nding		Р	roposed Fi	unding					
Source	Allotments		Enc/ID-Adv	Pre-Enc	Balance	FY 2014	FY 2015	FY 2016	FY 2017	FY 2018	FY 2019	6 Yr Total
GO Bonds - New (0300)	15,147	501	14,101	29	517	0	. 0	0	0	6,196	0_	6,196
TOTALS	15.147	501	14,101	29	517	0	0	0	0	6.196	0	6.196

Additional Appropriati	on Data		Estimated Operat	ing Imp	act Sum	mary				
First Appropriation FY		2012	Expenditure (+) or Cost Reduction (-)	FY 2014	FY 2015	FY 2016	FY 2017	FY 2018	FY 2019	6 Year Total
Original 6-Year Budget Autho		11,512	Personnel Services	0	0	0	0	85	89	174
Budget Authority Thru FY 20		20,973	Materials/Supplies	0	0	0	0	15	15	30
FY 2013 Budget Authority Ch			Fixed Costs	0	0	0	0	173	182	355
Current FY 2013 Budget Auti		20,973	Contractual Services	0	0	0	0	41	43	83
Budget Authority Request for	FY 2014	21,343	IT	0	0	0	0	16	16	32
Increase (Decrease)		370	TOTAL	0	0	0	0	329	345	674
Milestone Data	Projected	Actual	Full Time Equiva	ent Data						_

Milestone Data	Projected	Actual	Full Time Equivalent Data			
Environmental Approvals	04/15/2013		Object	FTE	FY 2014 Budget	% of Project
Design Start (FY)	01/05/2013		Personal Services	0.0	0	0.0
Design Complete (FY)	05/31/2013		Non Personal Services	0.0	0	0.0
Construction Start (FY)	06/30/2013					
Construction Complete (FY)	08/31/2021					
Closeout (FY)						



# **AM0-GM102-BOILER REPAIRS - DCPS**

Agency:

DISTRICT OF COLUMBIA PUBLIC SCHOOLS (GA0)

Implementing Agency:

DEPARTMENT OF GENERAL SERVICES (AM0)

Project No:

GM102

Ward:

Location:

DISTRICT-WIDE

Facility Name or Identifier: VARIOUS

Status:

In multiple phases

Useful Life of the Project:

Estimated Full Funding Cost:\$33,577,000

Description:

This stabilization project encompasses small capital boiler/HVAC projects and boiler/HVAC replacement projects required to ensure that school facilities are properly heated and cooled.

#### Justification:

This project aligns with SustainableDC Actions: Equity and Diversity 1.1 and Built Environment 3.5.

#### Progress Assessment:

This project is ongoing.

#### Related Projects:

There are no related projects.

	Funding By Phase -	Prior Fur	nding		Р	roposed Fu	unding					
Phase	Allotments	Spent	Enc/ID-Adv	Pre-Enc	Balance	FY 2014	FY 2015	FY 2016	FY 2017	FY 2018	FY 2019	6 Yr Total
(04) Construction	16,949	14,895	1,820	187	48	7,000	4,814	4,814	0	0	0	16,628
TOTALS	16,949	14,895	1,820	187	48	7,000	4,814	4,814	0	0	0	16,628
	Funding By Source	- Prior Fu	nding		Р	roposed Fu	unding					
Source	Allotments	Spent	Enc/ID-Adv	Pre-Enc	Balance	FY 2014	FY 2015	FY 2016	FY 2017	FY 2018	FY 2019	6 Yr Total
GO Bonds - New (0300)	16,943	14,895	1,820	187	41	7,000	4,814	4,814	0	0	0	16,628
Pay Go (0301)		0	0	0	7	0	0	0	0	0	0	0
				187								

Additional Appropriation Data	
First Appropriation FY	2012
Original 6-Year Budget Authority	36,610
Budget Authority Thru FY 2013	35,792
FY 2013 Budget Authority Changes	0
Current FY 2013 Budget Authority	35,792
Budget Authority Request for FY 2014	33,577
Increase (Decrease)	-2,215

Estimated Operating Impact Summary							
Expenditure (+) or Cost Reduction (-)	FY 2014	FY 2015	FY 2016	FY 2017	FY 2018	FY 2019	6 Yr Total
No estimated operating impact							

Milestone Data	Projected	Actual
Environmental Approvals		
Design Start (FY)		
Design Complete (FY)		
Construction Start (FY)		
Construction Complete (FY)		
Closeout (FY)		

Full Time Equivalent Data			
Object	FTE	FY 2014 Budget	% of Project
Personal Services	0.0	0	0.0
Non Personal Services	0.0	7,000	100.0

#### AM0-TB137-BRENT ES MODERNIZATION

Agency:

DISTRICT OF COLUMBIA PUBLIC SCHOOLS (GA0)

Implementing Agency:

DEPARTMENT OF GENERAL SERVICES (AM0)

Project No:

TB137

Ward:

6

Location:

420 3RD STREET SE

Facility Name or Identifier: BRENT ES

Status:

In multiple phases

Useful Life of the Project:

Estimated Full Funding Cost:\$8,600,000

#### Description:

The Brent ES Modernization project involves the modernization and renovation of this school using a systemic/phased approach consisting of three phases. Each phase is spaced out over multiple fiscal years. The modernization will include classroom renovations; mechanical, electrical, window, and plumbing replacements; restoration of the exterior; new roofing; other interior improvements; new fixtures, furniture, and equipment; and IT upgrades.

#### Justification:

This project was included in the Master Facilities Plan adopted by Section 4111 of the Fiscal Year 2011 Budget Support Act of 2010. Improved learning environments contribute to student achievement. This project aligns with Sustainable DC Actions: Equity and Diversity 1.1 and Built Environment 3.5.

### Progress Assessment:

#### **Related Projects:**

( DO OTTOM DE L'ILO MONITO	•••											
	nding	Proposed Funding										
Phase	Allotments	Spent	Enc/ID-Adv	Pre-Enc	Balance	FY 2014	FY 2015	FY 2016	FY 2017	FY 2018	FY 2019	6 Yr Totai
(04) Construction	10	0	10	_ 0_	0	0	0	3,658	0	0	4,935	8,593
TOTALS	10	0	10	0		0	0	3,658	0	0	4,935	8,593
	Funding By Source	Prior Fu	nding		F	roposed Fu	unding					
Source	Allotments	Spent	Enc/ID-Adv	Pre-Enc	Balance	FY 2014	FY 2015	FY 2016	FY 2017	FY 2018	FY 2019	6 Yr Totai
GO Bonds - New (0300)	10	0	10	0_	0_	0	0	3,658	0_	0	4,935	8,593
TOTALS	10		10	Ō	0	0	0	3.658	0	0	4,935	8.593

First Appropriation FY	2012
Original 6-Year Budget Authority	3,898
Budget Authority Thru FY 2013	8,271
FY 2013 Budget Authority Changes	0
Current FY 2013 Budget Authority	8,271
Budget Authority Request for FY 2014	8,603
Increase (Decrease)	332

Milestone Data	Projected	Actual
Environmental Approvals	04/15/2009	
Design Start (FY)	01/15/2009	
Design Complete (FY)	05/31/2009	
Construction Start (FY)	06/30/2009	
Construction Complete (FY) Closeout (FY)	08/31/2019	

Estimated Operat	ing Impa	act Sum	mary				
Expenditure (+) or Cost Reduction (-)	FY 2014	FY 2015	FY 2016	FY 2017	FY 2018	FY 2019	6 Year Total
Personnel Services	85	89	94	98	103	108	578
Materials/Supplies	9	9	10	10	11	11	61
Fixed Costs	106	111	117	123	129	135	722
Contractual Services	25	26	27	29	30	32	170
ΙT	10	10	10	11	12	12	65
TOTAL	234	246	258	271	285	299	1,594

Full Time Equivalent Data			
Object	FTE	FY 2014 Budget	% of Project
Personal Services	0.0	0	0.0
Non Personal Services	0.0	n	0.0

# AM0-YY141-BROOKLAND ES MODERNIZATION/RENOVATION

**Agency:** DISTRICT OF COLUMBIA PUBLIC SCHOOLS (GA0)

Implementing Agency: DEPARTMENT OF GENERAL SERVICES (AM0)

Project No: YY141
Ward: 5

Location: 1401 MICHIGAN AVENUE NE
Facility Name or Identifier: BROOKLAND @ BUNKER HILL EC

Status: In multiple phases

Useful Life of the Project: 30

Estimated Full Funding Cost: \$12,428,000

### Description:

The Brookland at Bunker Hill ES Modernization project involves the modernization and renovation of this school using a systemic/phased approach consisting of three phases. Each phase is spaced out over multiple fiscal years. The modernization will include classroom renovations; mechanical, electrical, window, and plumbing replacements; restoration of the exterior; new roofing; other interior improvements; new fixtures, furniture, and equipment; and IT upgrades.

#### Justification:

This project was included in the Master Facilities Plan adopted by Section 4111 of the Fiscal Year 2011 Budget Support Act of 2010. Improved learning environments contribute to student achievement. This project aligns with Sustainable DC Actions: Equity and Diversity 1.1 and Built Environment 3.5.

#### **Progress Assessment:**

#### **Related Projects:**

(Dollars in Thousands)

(Dollars in I nousands	·)											
	Funding By Phase -	Prior Fund	ling		P	roposed Fi	unding					
Phase	Allotments	Spent E	nc/ID-Adv	Pre-Enc	Balance	FY 2014	FY 2015	FY 2016	FY 2017	FY 2018	FY 2019	6 Yr Total
(04) Construction		6,056	279	212	20	0	0_	0	0	5,861	0	5,861
TOTALS	6,568	6,056	279	212	20		0		0	5,861	0	5,861
	Funding By Source -	Prior Fund	ding		P	roposed Fi	unding					
Source	Allotments	Spent E	nc/ID-Adv	Pre-Enc	Balance	FY 2014	FY 2015	FY 2016	FY 2017	FY 2018	FY 2019	6 Yr Total
GO Bonds - New (0300)	6,568	6,056	279	212	20	0	0_	0	0	5,861	0	5,861
TOTALS	6,568	6,056	279	212	20	Ö	0	0	0	5,861	0	5,861

Budget Authority Request for FY 2014 Increase (Decrease)	12,428 370	TOTAL	19 376	19 395	20 415	21 435	22 457	24 480	126 2,558
Current FY 2013 Budget Authority	12,058	Contractual Services	49	51	54	56	59	62	330
Reprogrammings YTD for FY 2013	222	Fixed Costs	207	217	228	239	251	264	1,406
Budget Authority Thru FY 2013 FY 2013 Budget Authority Changes	11,836	Personnel Services Materials/Supplies	85 17	89 18	94 19	98 20	103 21	108 22	578 118
First Appropriation FY Original 6-Year Budget Authority	2012 15,195	Expenditure (+) or Cost Reduction (-)				FY 2017			6 Year Total

 Milestone Data
 Projected
 Actual
 Full Time Equivalent Data

 Environmental Approvals
 04/15/2011
 Object
 FTE
 FY 2014 Budget
 % of Project

 Design Start (FY)
 01/05/2011
 Personal Services
 0.0
 0
 0
 0

 Design Complete (FY)
 05/31/2011
 Non Personal Services
 0.0
 0
 0
 0.0

 Construction Start (FY)
 06/30/2011
 08/31/2021
 08/31/2021
 08/31/2021
 08/31/2021
 08/31/2021
 08/31/2021
 08/31/2021
 08/31/2021
 08/31/2021
 08/31/2021
 08/31/2021
 08/31/2021
 08/31/2021
 08/31/2021
 08/31/2021
 08/31/2021
 08/31/2021
 08/31/2021
 08/31/2021
 08/31/2021
 08/31/2021
 08/31/2021
 08/31/2021
 08/31/2021
 08/31/2021
 08/31/2021
 08/31/2021
 08/31/2021
 08/31/2021
 08/31/2021
 08/31/2021
 08/31/2021
 08/31/2021
 08/31/2021
 08/31/2021
 08/31/2021
 08/31/2021
 08/31/2021
 08/31/2021
 08/31/2021
 08/31/2021
 08/31/2021
 08/31/2021
 08/31/2021<

# AM0-BRK37-BROOKLAND MS MODERNIZATION

Agency:

DISTRICT OF COLUMBIA PUBLIC SCHOOLS (GA0)

Implementing Agency:

DEPARTMENT OF GENERAL SERVICES (AM0)

Project No:

BRK37

Ward:

5

Location:

1150 MICHIGAN AV. NE

Facility Name or Identifier: BROOKLAND MS

Status:

Ongoing Subprojects

Useful Life of the Project:

Estimated Full Funding Cost: \$56,501,000

#### Description:

The Brookland MS project involves re-opening the existing Brookland ES, modernizing it, and transforming it into a new middle school. The scope of the project consists of either fully modernizing the existing school with a gymnasium addition, or demolishing the existing school and constructing a new middle school.

#### Justification:

Ward 5 student population warrants one or more new middle schools. This project aligns with Sustainable DC Actions: Equity and Diversity 1.1 and Built Environment 3.5.

#### **Progress Assessment:**

Requirements are being developed.

#### Related Projects:

NJ837C, McKinley Technology High School

Funding By Phase - Prior Funding				Proposed Funding								
Phase	Allotments	Spent E	Enc/ID-Adv	Pre-Enc	Balance	FY 2014	FY 2015	FY 2016	FY 2017	FY 2018	FY 2019	6 Yr Total
01) Design	4,000	0	997	0	3,003	0	0	0	0	0	0	0
(04) Construction		297	_830 _	10,123	3,600	_ 37,651	0	0	0	0	0	37,651
TOTALS	18,850	297	1,827	10,123	6,603	37,651	0	0	0	0	0	37,651
	Funding By Source -	Prior Fun	ding		Р	roposed Fu	unding				-	
Source	Allotments	Spent I	Enc/ID-Adv	Pre-Enc	Balance	FY 2014	FY 2015	FY 2016	FY 2017	FY 2018	FY 2019	6 Yr Total
GO Bonds - New (0300)	18,850	297	1,827	10,123	6,603	37,651	0	0	0	0	0	37,651
TOTALS	18,850	297	1,827	10,123	6,603	37,651	0	0	0	0	0	37,651

Additional Appropriation Data	
First Appropriation FY	2012
Original 6-Year Budget Authority	4,269
Budget Authority Thru FY 2013	28,116
FY 2013 Budget Authority Changes	C
Current FY 2013 Budget Authority	28,116
Budget Authority Request for FY 2014	56,501
Increase (Decrease)	28,385

Projected	
riojecteu	Actu
05/15/2013	
10/15/2012	
08/15/2013	
05/01/2013	
08/15/2014	
	05/15/2013 10/15/2012 08/15/2013 05/01/2013

Estimated Operat	ing Imp	act Sumi	nary				
Expenditure (+) or Cost Reduction (-)	FY 2014	FY 2015	FY 2016	FY 2017	FY 2018	FY 2019	6 Year Total
Personnel Services	340	357	375	394	413	434	2,313
Materials/Supplies	18	18	19	20	21	22	119
Fixed Costs	208	219	230	241	253	266	1,418
Contractual Services	49	51	54	57	60	63	333
IT	19	20	21	22	23	24	127
TOTAL	634	665	699	733	770	809	4,310

Full Time Equivalent Data			
Object	FTE	FY 2014 Budget	% of Project
Personal Services	0.0	Ō	0.0
Non Personal Services	0.0	37.651	100.0

# AM0-YY108-BROWNE EC MODERNIZATION

Agency:

DISTRICT OF COLUMBIA PUBLIC SCHOOLS (GA0)

Implementing Agency:

DEPARTMENT OF GENERAL SERVICES (AM0)

Project No:

YY108

Ward:

Location:

801 26TH STREET NE

Facility Name or Identifier: BROWNE EC

Status:

In multiple phases

Useful Life of the Project:

Estimated Full Funding Cost:\$34,258,000

30

#### Description:

The Browne EC Modernization project involves the modernization and renovation of this school using a systemic/phased approach consisting of three phases. Each phase is spaced out over multiple fiscal years. The modernization will include classroom renovations; mechanical, electrical, window, and plumbing replacements; restoration of the exterior; new roofing; other interior improvements; new fixtures, furniture, and equipment; and IT upgrades.

#### Justification:

This project was included in the Master Facilities Plan adopted by Section 4111 of the Fiscal Year 2011 Budget Support Act of 2010. Improved learning environments contribute to student achievement. This project aligns with Sustainable DC Actions: Equity and Diversity 1.1 and Built Environment 3.5.

#### Progress Assessment:

#### Related Projects:

	Funding By Phase -	Funding By Phase - Prior Funding			P	Proposed Funding						
Phase	Allotments	Spent Enc	/ID-Adv	Pre-Enc	Balance	FY 2014	FY 2015	FY 2016	FY 2017	FY 2018	FY 2019	6 Yr Total
(04) Construction	2,300	_ 0 _	_ 0_	_ 0_	_ 2,300	. 0	0	14,441	0	0	17,517	31,958
TOTALS	2,300	0	0	0	2,300	0	0	14,441	0	0	17,517	31,958
	Funding By Source -	Prior Fundir	ng		P	roposed Fu	unding					
Source	Aliotments	Spent Enc	/ID-Adv	Pre-Enc	Balance	FY 2014	FY 2015	FY 2016	FY 2017	FY 2018	FY 2019	6 Yr Total
GO Bonds - New (0300)	2,300	0	0_		2,300	0	0	14,441	_ 0	0	17,517	31,958
TOTALS	2,300	0	0	0	2,300	0	0	14.441	0	0	17.517	31,958

First Appropriation FY	2012
Original 6-Year Budget Authority	15,417
Budget Authority Thru FY 2013	33,373
FY 2013 Budget Authority Changes	0
Current FY 2013 Budget Authority	33,373
Budget Authority Request for FY 2014	34,258
Increase (Decrease)	885

Milestone Data	Projected	Actual
Environmental Approvals	04/15/2016	
Design Start (FY)	01/15/2016	
Design Complete (FY)	05/31/2016	
Construction Start (FY)	06/30/2016	
Construction Complete (FY) Closeout (FY)	08/31/2022	

Estimated Operat Expenditure (+) or Cost Reduction (-)				FY 2017	FY 2018	FY 2019	6 Year Total
Personnel Services	0	0	85	89	94	98	366
Materials/Supplies	0	0	40	42	45	47	174
Fixed Costs	0	0	481	505	530	557	2,073
Contractual Services	0	0	113	119	125	131	487
IT	0	0	43	45	47	50	186
TOTAL	0	0	763	801	841	883	3,287

Full Time Equivalent Data			
Object	FTE	FY 2014 Budget	% of Project
Personal Services	0.0	0	0.0
Non Personal Services	0.0	0	0.0

# AM0-YY142-BRUCE MONROE @ PARKVIEW ES MODERNIZATION/RENOVAT'N

Agency: DISTRICT OF COLUMBIA PUBLIC SCHOOLS (GA0)

Implementing Agency: DEPARTMENT OF GENERAL SERVICES (AM0)

Project No: YY14
Ward: 1

**Location:** 3570 WARDER STREET NW

Facility Name or Identifier: BRUCE MONROE @ PARKVIEW ES

Status: In multiple phases

Useful Life of the Project: 30

Estimated Full Funding Cost:\$18,000,000

#### Description:

The Bruce Monroe at Parkview ES Modernization project involves the modernization and renovation of this school using a systemic/phased approach consisting of three phases. Each phase is spaced out over multiple fiscal years. The modernization will include classroom renovations; mechanical, electrical, window, and plumbing replacements; restoration of the exterior; new roofing; other interior improvements; new fixtures, furniture, and equipment; and IT upgrades.

#### Justification:

This project was included in the Master Facilities Plan adopted by Section 4111 of the Fiscal Year 2011 Budget Support Act of 2010. Improved learning environments contribute to student achievement. This project aligns with Sustainable DC Actions: Equity and Diversity 1.1 and Built Environment 3.5.

#### **Progress Assessment:**

#### **Related Projects:**

(Dollars in Thousands)

(Donais in Thousand	la)											
	Funding By Phase -	Prior Fur	nding		P	roposed Fi	unding					
Phase	Allotments	Spent	Enc/ID-Adv	Pre-Enc	Balance	FY 2014	FY 2015	FY 2016	FY 2017	FY 2018	FY 2019	6 Yr Total
(04) Construction	11,425	11,264	4	115	42	0	0	0	. 0_	6,581	0	6,581
TOTALS	11,425	11,264	44_	115	42	0	0	0	0	6,581	0	6,581
	Funding By Source -	Prior Fu	nding		2	roposed Fi	unding					
Source	Allotments	Spent	Enc/ID-Adv	Pre-Enc	Balance	FY 2014	FY 2015	FY 2016	FY 2017	FY 2018	FY 2019	6 Yr Total
GO Bonds - New (0300)	11,391	11,264	4	115	8	0	0	0	0	6,581	0	6,581
Pay Go (0301)	34	0	. 0_	. 0	34	0	0	0	0	0	0	0
TOTALS	11,425	11,264	4	115	42	0	0	0	0	6,581	0	6,581

Additional Appropriation Data	
First Appropriation FY	2012
Original 6-Year Budget Authority	17,925
Budget Authority Thru FY 2013	17,633
FY 2013 Budget Authority Changes	. 0
Current FY 2013 Budget Authority	17,633
Budget Authority Request for FY 2014	18,006
Increase (Decrease)	373

Actual

Expenditure (+) or Cost Reduction (-)	FY 2014	FY 2015	FY 2016	FY 2017	FY 2018	FY 2019	6 Year Total
Personnel Services	85	89	94	98	103	108	578
Materials/Supplies	15	16	17	18	19	20	105
Fixed Costs	184	193	202	212	223	234	1,249
Contractual Services	43	45	48	50	52	55	294
IT .	16	17	18	19	20	21	112
TOTAL	344	361	379	398	418	438	2,337

Milestone Data	Projected
Environmental Approvals	04/15/2011
Design Start (FY)	01/05/2011
Design Complete (FY)	05/31/2011
Construction Start (FY)	06/30/2011
Construction Complete (FY)	08/31/2021
Closeout (FY)	

Full Time Equivalent Data			
Object	FTE	FY 2014 Budget	% of Project
Personal Services	0.0	0	0.0
Non Personal Services	0.0	0	0.0

# AM0-TB237-BURROUGHS ES MODERNIZATION/RENOVATION

Agency:

DISTRICT OF COLUMBIA PUBLIC SCHOOLS (GA0)

Implementing Agency:

DEPARTMENT OF GENERAL SERVICES (AM0)

**Project No:** 

TB237

Ward:

5

Location:

1820 MONROE STREET NE

Facility Name or Identifier: BURROUGHS ES

Status:

In multiple phases

Useful Life of the Project:

Estimated Full Funding Cost:\$17,075,000

#### Description:

The Burroughs ES Modernization project involves the modernization and renovation of this school using a systemic/phased approach consisting of three phases. Each phase is spaced out over multiple fiscal years. The modernization will include a cafeteria addition, classroom renovations, mechanical, electrical, window replacements and plumbing replacement; restoration of the exterior; new roofing; other interior improvements; new fixtures, furniture, and equipment; and IT upgrades.

#### Justification:

This project was included in the Master Facilities Plan adopted by Section 4111 of the Fiscal Year 2011 Budget Support Act of 2010. Improved learning environments contribute to student achievement. This project aligns with Sustainable DC Actions: Equity and Diversity 1.1 and Built Environment 3.5.

#### **Progress Assessment:**

### Related Projects:

(Dollars in Thousands)

Construction Complete (FY)
Closeout (FY)

(TO OTTOM DE L'ITO MOMENTA	,											
	Funding By Phase	- Prior Fu	nding		P	roposed Fu	unding					
Phase	Allotments	Spent	Enc/ID-Adv	Pre-Enc	Balance	FY 2014	FY 2015	FY 2016	FY 2017	FY 2018	FY 2019	6 Yr Total
(04) Construction	3,793	2,025	<u>1,</u> 125	623	20	0	0	6,643			6,639	13,282
TOTALS	3,793	2,025	1,125	623	20	0	0	6,643	0	0	6,639	13,282
	Funding By Source	- Prior Fu	ınding		P	roposed Fo	unding					
Source	Allotments	Spent	Enc/iD-Adv	Pre-Enc	Balance	FY 2014	FY 2015	FY 2016	FY 2017	FY 2018	FY 2019	6 Yr Total
GO Bonds - New (0300)	3,793	2,025	1,125	623_	20	0	. 0	6,643	0_	0	6,639	_13,282
TOTALS	3 793	2.025	1 125	623	20			6 643	0		6 639	13 282

Additional Appropriation		Estimated Operating Impact Summary								
First Appropriation FY Original 6-Year Budget Authori	ity	2012 10,210	Expenditure (+) or Cost Reduction (-)	FY 2014	FY 2015	FY 2016	FY 2017	FY 2018	FY 2019	6 Year Total
Budget Authority Thru FY 2013	3	16,068	Personnel Services	85	89	94	98	103	108	578
FY 2013 Budget Authority Cha	nges		Materials/Supplies	17	18	19	20	21	22	116
Reprogrammings YTD for F	Y 2013	602	Fixed Costs	202	212	223	234	246	258	1,376
Current FY 2013 Budget Author	ority	16,670	Contractual Services	48	50	52	55	58	61	323
Budget Authority Request for F	Y 2014	17,075	IT	_ 18	19	20	21	22	23	123
increase (Decrease)		405	TOTAL	370	388	408	428	_450	472	2,516
Milestone Data	Projected	Actual	Full Time Equiva	lent Data	-					
Environmental Approvals	04/15/2009		Object			FTE	FY 201	4 Budget	% of	Project
Design Start (FY)	01/15/2009		Personal Services			0.0		0		0.0
Design Complete (FY)	05/31/2009		Non Personal Service	es		0.0		0		0.0
Construction Start (FY)	06/30/2009									

# AM0-PB337-BURRVILLE ES MODERNIZATION/RENOVATION

Agency:

DISTRICT OF COLUMBIA PUBLIC SCHOOLS (GA0)

Implementing Agency:

DEPARTMENT OF GENERAL SERVICES (AM0)

Project No:

PB337

Ward:

Location:

811 DIVISION AVENUE NE

Facility Name or Identifier: BURRVILLE ES

Status:

In multiple phases

Useful Life of the Project:

Estimated Full Funding Cost: \$16,847,000

### Description:

The Burrville ES Modernization project involves the modernization and renovation of this school using a systemic/phased approach consisting of three phases. Each phase is spaced out over multiple fiscal years. The modernization will include classroom renovations; mechanical, electrical, window, and plumbing replacements, restoration of the exterior, new roofing; other interior improvements; new fixtures, furniture, and equipment; and IT upgrades.

#### Justification:

This project was included in the Master Facilities Plan adopted by Section 4111 of the Fiscal Year 2011 Budget Support Act of 2010. Improved learning environments contribute to student achievement. This project aligns with Sustainable DC Actions: Equity and Diversity 1.1 and Built Environment 3.5.

#### Progress Assessment:

#### Related Projects:

Funding By Phase - Prior Funding			3		Proposed Funding							
Phase	Allotments	Spent Enc/l	D-Adv	Pre-Enc	Balance	FY 2014	FY 2015	FY 2016	FY 2017	FY 2018	FY 2019	6 Yr Total
(04) Construction	4	. 0 _	_ 4_	0	_ 0_	0	0_	_ 0	6,972	0	9,871	16,843
TOTALS	4	0	4_	0	0	0	0	0	6,972	0	9,871	16,843
	Funding By Source	- Prior Funding	g		F	roposed F	unding					
Source	Allotments	Spent Enc/l	D-Adv	Pre-Enc	Balance	FY 2014	FY 2015	FY 2016	FY 2017	FY 2018	FY 2019	6 Yr Total
GO Bonds - New (0300)	4		4	0	0	0	0	0	6,972	0	9,871	16,843
TOTALS	4	0	4	. 0	0	0	0	0	6.972	0	9.871	16 843

First Appropriation FY	2012
Original 6-Year Budget Authority	7,304
Budget Authority Thru FY 2013	6,976
FY 2013 Budget Authority Changes	0
Current FY 2013 Budget Authority	6,976
Budget Authority Request for FY 2014	16,847
Increase (Decrease)	9.871

Milestone Data	Projected	Actual
Environmental Approvals	04/15/2010	
Design Start (FY)	01/15/2010	
Design Complete (FY)	05/31/2010	
Construction Start (FY)	06/30/2010	
Construction Complete (FY) Closeout (FY)	08/31/2019	

Expenditure (+) or Cost Reduction (-)	FY 2014	FY 2015	FY 2016	FY 2017	FY 2018	FY 2019	6 Year Total
Personnel Services	85	89	94	98	103	108	578
Materials/Supplies	18	19	20	21	22	23	121
Fixed Costs	212	223	234	246	258	271	1,443
Contractual Services	50	52	55	58	61	64	339
IT	19	20	21	22	23	24	129
TOTAL	384	403	423	444	467	490	2,611

Full Time Equivalent Data			
Object	FTE	FY 2014 Budget	% of Project
Personal Services	0.0	0	0.0
Non Personal Services	0.0	0	0.0

# AM0-CHA37-CHALLENGER CENTER FOR SPACE ED

Agency:

DISTRICT OF COLUMBIA PUBLIC SCHOOLS (GA0)

Implementing Agency:

DEPARTMENT OF GENERAL SERVICES (AM0)

Project No:

CHA37

Ward:

Location:

**TBD** 

Facility Name or Identifier: CHALLENGER CENTER

Status:

Predesign

Useful Life of the Project:

Estimated Full Funding Cost:\$1,500,000

#### Description:

The budget will support the cost of improved space to accomodate a two-room simulator that consists of a space station, complete with communications, medical, life, and computer science equipment, and a mission control room patterned after NASA's Johnson Space Center and a space lab ready for exploration.

#### Justification:

The simulator provides educational opportunity for students to see themselves in successful roles as scientists, engineers and researchers.

#### Progress Assessment:

### Related Projects:

AM0 LL337C, Langley ES Modernization & AM0 NJ837C, McKinley Technology High School.

	Funding By Phase	Prior Fund	ing		F	roposed Fi	unding					
Phase	Allotments	Spent Ei	nc/ID-Adv	Pre-Enc	Balance	FY 2014	FY 2015	FY 2016	FY 2017	FY 2018	FY 2019	6 Yr Total
(01) Design	1,000	0	0	0	1,000	500	0	0	0	0	0	500
TOTALS	1,000	0	0	0	1,000	500	0	0	0	0	0	500
	Funding By Source	- Prior Fund	ling		F	roposed Fi	unding					
Source	Allotments	Spent E	nc/ID-Adv	Pre-Enc	Balance	FY 2014	FY 2015	FY 2016	FY 2017	FY 2018	FY 2019	6 Yr Total
GO Bonds - New (0300)	1,000		0	0	1,000	500	0	0	0	0	0	500
TOTALS	1,000	0			1.000	500		0	0	0	- 0	500

Additional Appropriation Data	
First Appropriation FY	2013
Original 6-Year Budget Authority	1,000
Budget Authority Thru FY 2013	1,000
FY 2013 Budget Authority Changes	0
Current FY 2013 Budget Authority	1,000
Budget Authority Request for FY 2014	1,500
Increase (Decrease)	500

stimated Operating Impact Summary								
xpenditure (+) or Cost Reduction (-)	FY 2014	FY 2015	FY 2016	FY 2017	FY 2018	FY 2019	6 Yr Total	Ī
o estimated operating impact								

Milestone Data	Projected	Actual
Environmental Approvals		
Design Start (FY)		
Design Complete (FY)		
Construction Start (FY)		
Construction Complete (FY)		
Closeout (FY)		

Full Time Equivalent Data			
Object	FTE	FY 2014 Budget	% of Project
Personal Services	0.0	0	0.0
Non Personal Services	0.0	500	100.0

# AM0-NX837-COOLIDGE HS MODERNIZATION/RENOVATION

Agency:

DISTRICT OF COLUMBIA PUBLIC SCHOOLS (GA0)

Implementing Agency:

DEPARTMENT OF GENERAL SERVICES (AM0)

Project No:

NX837

Ward:

4

Location:

6401 5TH STREET NW

Facility Name or Identifier: COOLIDGE HS

Status:

In multiple phases

Useful Life of the Project:

Estimated Full Funding Cost:\$103,000,000

#### Description:

Full modernization of Coolidge HS consists of designing and constructing a fully renovated high school. The work includes: hazardous material abatement, interior renovation, exterior façade improvements, window and roof replacement, interior improvements, structural modifications, HVAC/Electrical/Plumbing systems replacement, site improvements, FFE, and AV/IT improvements.

This project was included in the Master Facilities Plan adopted by Section 4111 of the Fiscal Year 2011 Budget Support Act of 2010. Improved learning environments contribute to student achievement. This project aligns with Sustainable DC Actions: Equity and Diversity 1.1 and Built Environment 3.5.

#### **Progress Assessment:**

#### **Related Projects:**

(Dollars III Thousand	s <i>)</i>											
	Funding By Phase	- Prior Fundi	ng		P	roposed F	unding					
Phase	Allotments	Spent En	c/ID-Adv	Pre-Enc	Balance	FY 2014	FY 2015	FY 2016	FY 2017	FY 2018	FY 2019	6 Yr Total
(04) Construction	6	0	6	0	0	0	3,000	40,896	58,893	0	0	_102,789
TOTALS	6	0	- 6	0	0	0	3,000	40,896	58,893			102,789
	Funding By Source	- Prior Fundi	ing		P	roposed F	unding					
Source	Allotments	Spent En	c/ID-Adv	Pre-Enc	Balance	FY 2014	FY 2015	FY 2016	FY 2017	FY 2018	FY 2019	6 Yr Total
GO Bonds - New (0300)	6	0	6	0	0	0	3,000	40,896	58,893	. 0	0	102,789
=ATALA												

Additional Appropriation Data	
First Appropriation FY	2012
Original 6-Year Budget Authority	84,206
Budget Authority Thru FY 2013	95,623
FY 2013 Budget Authority Changes	. 0
Current FY 2013 Budget Authority	95,623
Budget Authority Request for FY 2014	102,795
Increase (Decrease)	7,172

Milestone Data	Projected	Actu
Environmental Approvals	04/15/2015	
Design Start (FY)	01/15/2015	
Design Complete (FY)	05/31/2015	
Construction Start (FY)	06/30/2015	
Construction Complete (FY)	08/31/2017	
Closeout (FY)		

Expenditure (+) or Cost Reduction (-)	٠,,	FY 2015		FY 2017	FY 2018	FY 2019	6 Year Total
Personnel Services	0	0	0	85	89	94	268
Materials/Supplies	0	0	0	68	71	75	214
Fixed Costs	0	0	0	808	848	891	2,547
Contractual Services	0	0	0	190	199	209	599
IT	0	0	0	72	76	80	228
TOTAL	Ō	0	0	1,223	1,284	1,348	3,855

Full Time Equivalent Data			
Object	FTE	FY 2014 Budget	% of Project
Personal Services	0.0	0	0.0
Non Personal Services	0.0	0	0.0

# AM0-YY178-CW HARRIS ES RENOVATION/MODERNIZATION

Agency:

DISTRICT OF COLUMBIA PUBLIC SCHOOLS (GA0)

Implementing Agency:

DEPARTMENT OF GENERAL SERVICES (AM0)

Project No:

YY178

Ward:

7

Location:

301 53RD STREET SE

Facility Name or Identifier: CW HARRIS ES

Status:

In multiple phases

Useful Life of the Project:

Estimated Full Funding Cost:\$13,226,000

Description:

The C.W. Harris ES Modernization project involves the modernization and renovation of this school using a systemic/phased approach consisting of three phases. Each phase is spaced out over multiple fiscal years. The modernization will include classroom renovations; mechanical, electrical, window, and plumbing replacements; restoration of the exterior; new roofing; other interior improvements; new fixtures, furniture, and equipment; and IT upgrades.

Justification:

This project was included in the Master Facilities Plan adopted by Section 4111 of the Fiscal Year 2011 Budget Support Act of 2010. Improved learning environments contribute to student achievement. This project aligns with Sustainable DC Actions: Equity and Diversity 1.1 and Built Environment 3.5.

#### **Progress Assessment:**

#### **Related Projects:**

(Donais in Thousand	· · · · · · · · · · · · · · · · · · ·											
	Funding By Phase -	Prior Fundi	ng		P	roposed Fi	unding					
Phase	Allotments	Spent En	c/ID-Adv	Pre-Enc	Balance	FY 2014	FY 2015	FY 2016	FY 2017	FY 2018	FY 2019	6 Yr Total
(04) Construction	0	0	0	0	0	0	0	7,680	0	0	5,546	13,226
TOTALS	0	0	0	0	0	0	00	7,680	0	0	5,546	13,226
	Funding By Source	- Prior Fund	ing		P	roposed F	unding					
Source	Allotments	Spent En	c/ID-Adv	Pre-Enc	Balance	FY 2014	FY 2015	FY 2016	FY 2017	FY 2018	FY 2019	6 Yr Total
GO Bonds - New (0300)			0	0	0	0	0	7,680	0	0	5,546	13,226
TOTALS	0	0	Ō	0	0	0	0	7,680	0	0	5,546	13,226

Additional Appropriation Data	
First Appropriation FY	2012
Original 6-Year Budget Authority	9,399
Budget Authority Thru FY 2013	8,934
FY 2013 Budget Authority Changes	0
Current FY 2013 Budget Authority	8,934
Budget Authority Request for FY 2014	13,226
Increase (Decrease)	4,292

Milestone Data	Projected	Actua
Environmental Approvals	04/15/2016	
Design Start (FY)	01/05/2016	
Design Complete (FY)	05/31/2016	
Construction Start (FY)	06/30/2016	
Construction Complete (FY)	08/31/2022	
Closeout (FY)		

Estimated Operating Impact Summary  Expenditure (+) or FY 2014 FY 2015 FY 2016 FY 2017 FY 2018 FY 2019  Cost Reduction (-)							6 Year Total	
Personnel Services	0	0	85	89	94	98	366	
Materials/Supplies	ō	ō	10	11	12	12	45	
Fixed Costs	ō	ō	125	131	138	145	539	
Contractual Services	0	Ó	29	31	32	34	127	
IT	0	0	11	12	12	13	48	
TOTAL	. 0	. 0	261	274	288	302	1,126	

Full Time Equivalent Data			
Object	FTE	FY 2014 Budget	% of Project
Personal Services	0.0	0	0.0
Non Personal Services	0.0	0	0.0



# TO0-T2247-DCPS DCSTARS HW UPGRADE

Agency:

DISTRICT OF COLUMBIA PUBLIC SCHOOLS (GA0)

Implementing Agency:

OFFICE OF CHIEF TECHNOLOGY OFFICER (TO0)

Project No:

T2247

Ward:

Location:

DISTRICT-WIDE

Facility Name or Identifier: INFORMATION TECHNOLOGY

Status:

New

Useful Life of the Project:

10

Estimated Full Funding Cost:\$2,538,000

Description:

The DC Student Tracking and Reporting System (DCSTARS) is a web-based student information system that is installed in all of the public schools and manages the unique studen ID number, student demographic information, and all student academic information. Provide Hardware upgrades/enhancements to the DC Student Tracking and Reporting System.

There is a need to continue progress in making DCSTARS a robust tool to collect, analyze, and report data.

#### Progress Assessment:

N/A

#### Related Projects:

N/A

(Dollars	in	Thousan	ds)

Closeout (FY)

	Funding By Phase .	Prior Fur	nding			Proposed F	unding					
Phase	Allotments	Spent	Enc/ID-Adv	Pre-Enc	Balance	FY 2014	FY 2015	FY 2016	FY 2017	FY 2018	FY 2019	6 Yr Total
(06) IT Requirements  Development/Systems Design	0	0	0	0	0	0	2,538	0	0	0	0	2,538
TOTALS		0		0	0	0	2,538	. 0	0	0	0	2,538
	Funding By Source	Prior Fu	nding			Proposed F	unding					
Source	Allotments	Spent	Enc/ID-Adv	Pre-Enc	Balance	FY 2014	FY 2015	FY 2016	FY 2017	FY 2018	FY 2019	6 Yr Total
GO Bonds - New (0300)	0	0	. 0	0	0		2,538	0	0	0	_ 0	2,538
TOTALS	0	0	. 0	0	0	0	2,538	0	0	0	0	2,538

Estimated Operating Impact Summary Expenditure (+) or Cost Reduction (-)

Object

Personal Services Non Personal Services

Additional Appropriation Data	
First Appropriation FY	
Original 6-Year Budget Authority	0
Budget Authority Thru FY 2013	0
FY 2013 Budget Authority Changes	0
Current FY 2013 Budget Authority	0
Budget Authority Request for FY 2014	2,538
Increase (Decrease)	2,538

Milestone Data	Projected	Actual
Environmental Approvals		
Design Start (FY)		
Design Complete (FY)		
Construction Start (FY)		
Construction Complete (EV)		

Full Time Equivalent Data		

0.0

FY 2014 Budget

FY 2014 FY 2015 FY 2016 FY 2017 FY 2018 FY 2019 6 Yr Total

#### TO0-N8005-DCPS IT INFRASTRUCTURE UPGRADE

Agency:

DISTRICT OF COLUMBIA PUBLIC SCHOOLS (GA0)

Implementing Agency:

OFFICE OF CHIEF TECHNOLOGY OFFICER (TO0)

Project No:

N8005

Ward:

Location:

DISTRICT-WIDE

Facility Name or Identifier: INFORMATION TECHNOLOGY

Status:

Ongoing Subprojects

Useful Life of the Project:

Estimated Full Funding Cost:\$9,000,000

#### **Description:**

DCPS has set a goal to modernize the IT infrastructure at the Schools so that all students and staff have access to a high-speed, reliable, and secure network. Schools need to have 100% wireless coverage in all teaching and administrative areas, and each classroom should have active network drops to support any device plugged into them (printers, PC's, interactive whiteboards, etc.).

Seventy schools have or will be modernized by the 2014 - 2015 school year. Thirty - three more schools desperately need new routers, new switches, power upgrades, cabling work and new wireless Access Points (AP's) installed to be modernized by the 2-15 - 2016 school year. DC-Net analyzed all of the network equipment components and identified those components at the end of their useful life cycle, thus needing replacement. This aging equipment fails often, is costly to maintain, and gets in the way of establishing the wireless network needed by the Schools.

This project will upgrade information technology at DCPS facilities lacking modern technology infrastructure such as cabling and wiring, routers, switches, high speed internet connections, and other related improvements necessary for a fully functioning and technologically modern school.

#### **Progress Assessment:**

The project is progressing as planned.

#### **Related Projects:**

N8001C- DCPS IT Infrastructure Upgrade

(Donars in Thousands)	(Dollars	in	Thousands)
-----------------------	----------	----	------------

	Funding By Phase - Prior Funding				Proposed Funding							
Phase	Allotments	Spent	Enc/ID-Adv	Pre-Enc	Balance	FY 2014	FY 2015	FY 2016	FY 2017	FY 2018	FY 2019	6 Yr Total
(07) IT Development & Testing	0	0	0	0	0	4,500	4,500	0	0	0	0	9,000
TOTALS	0	0	0_	0	0	4,500	4,500	0	0	0	0	9,000
	Funding By Source	- Prior Fu	nding			roposed F	unding					
Source	Allotments	Spent	Enc/ID-Adv	Pre-Enc	Balance	FY 2014	FY 2015	FY 2016	FY 2017	FY 2018	FY 2019	6 Yr Total
GO Bonds - New (0300)	0	0_	_ 0	. 0	_ 0	4 <u>,5</u> 00	4,500	0		0_	0	9,000
TOTALS		0	0	0	0	4,500	4,500	0	0	0	0	9,000

Additional Appropriation Data	
First Appropriation FY	
Original 6-Year Budget Authority	0
Budget Authority Thru FY 2013	0
FY 2013 Budget Authority Changes	0
Current FY 2013 Budget Authority	0
Budget Authority Request for FY 2014	9,000
Increase (Decrease)	9,000

Actual

Estimated Operating Impact Summary							
Expenditure (+) or Cost Reduction (-)	FY 2014	FY 2015	FY 2016	FY 2017	FY 2018	FY 2019	6 Yr Total
No estimated operating impact							

Milestone Data	Projected
Environmental Approvals	
Design Start (FY)	
Design Complete (FY)	
Construction Start (FY)	
Construction Complete (FY)	
Closeout (FY)	

Full Time Equivalent Data			
Object	FTE	FY 2014 Budget	% of Project
Personal Services	0.0	0	0.0
Non Personal Services	0.0	4,500	100.0

# AM0-PE337-DREW ES MODERNIZATION/RENOVATION

Agency:

DISTRICT OF COLUMBIA PUBLIC SCHOOLS (GA0)

Implementing Agency:

DEPARTMENT OF GENERAL SERVICES (AM0)

Project No:

PE337

Ward:

7

Location:

5600 EADS STREET NE

Facility Name or Identifier: DREW ES

Status:

In multiple phases

Useful Life of the Project:

30

Estimated Full Funding Cost:\$13,500,000

Description:

The Drew ES Modernization project involves the modernization and renovation of this school using a systemic/phased approach consisting of three phases. Each phase is spaced out over multiple fiscal years. The modernization will include classroom renovations; mechanical, electrical, window, and plumbing replacements; restoration of the exterior; new roofing; other interior improvements; new fixtures, furniture, and equipment; and IT upgrades.

Justification:

This project was included in the Master Facilities Plan adopted by Section 4111 of the Fiscal Year 2011 Budget Support Act of 2010. Improved learning environments contribute to student achievement. This project aligns with Sustainable DC Actions: Equity and Diversity 1.1 and Built Environment 3.5.

#### **Progress Assessment:**

#### Related Projects:

(Donars in Thousand	is)											
	Funding By Phase -	Prior Fundin	g		F	roposed Fi	unding					
Phase	Allotments	Spent Enc	/ID-Adv	Pre-Enc	Balance	FY 2014	FY 2015	FY 2016	FY 2017	FY 2018	FY 2019	6 Yr Total
(04) Construction		26	0	0	0	0	0_	0	5,873	0_	7,564	13,437
TOTALS	26	26	0	0	0	0	0		5,873	Ō	7,564	13,437
	Funding By Source -	Prior Fundir	ıg		F	roposed Fi	unding					
Source	Allotments	Spent Enc	/ID-Adv	Pre-Enc	Balance	FY 2014	FY 2015	FY 2016	FY 2017	FY 2018	FY 2019	6 Yr Total
GO Bonds - New (0300)		26	0	0	0		0	_ 0	5,873	0	7,564	13,437
TOTALS		26	0	0	0	0			5.873		7.564	13,437

Additional Appropriation Data	
First Appropriation FY	2012
Original 6-Year Budget Authority	6,261
Budget Authority Thru FY 2013	12,996
FY 2013 Budget Authority Changes	C
Current FY 2013 Budget Authority	12,996
Budget Authority Request for FY 2014	13,463
Increase (Decrease)	467

Milestone Data	Projected	Act
Environmental Approvals	04/15/2010	
Design Start (FY)	01/15/2010	
Design Complete (FY)	05/31/2010	
Construction Start (FY)	06/30/2010	
Construction Complete (FY) Closeout (FY)	08/31/2019	

Estimated Operating Impact Summary								
Expenditure (+) or Cost Reduction (-)	FY 2014	FY 2015	FY 2016	FY 2017	FY 2018	FY 2019	6 Year Total	
Personnel Services	85	89	94	98	103	108	578	
Materials/Supplies	14	14	15	16	17	17	93	
Fixed Costs	163	171	179	188	198	207	1,106	
Contractual Services	38	40	42	44	46	49	260	
IT.	15	15	16	17	18	19	99	
TOTAL	314	330	346	363	382	401	2,136	

Full Time Equivalent Data			
Object	FTE	FY 2014 Budget	% of Project
Personal Services	0.0	0	0.0
Non Personal Services	0.0	0	0.0



#### AM0-MH137-DUNBAR SHS MODERNIZATION

Agency: DISTRICT OF COLUMBIA PUBLIC SCHOOLS (GA0)

Implementing Agency: DEPARTMENT OF GENERAL SERVICES (AM0)

Project No: MH137
Ward: 5

Location: 1301 NEW JERSEY AVENUE NW

Facility Name or Identifier: DUNBAR SHS
Status: DUNBAR SHS
In multiple phases

Useful Life of the Project: 30

Estimated Full Funding Cost: \$123,387,000

#### Description:

The Dunbar SHS Modernization project encompasses the construction of a new state-of-the-art high school, demolition of the former high school, and the construction of a new stadium, along with associated site and roadway improvements.

#### Justification

This project was included in the Master Facilities Plan adopted by Section 4111 of the Fiscal Year 2011 Budget Support Act of 2010. Improved learning environments contribute to student achievement. This project aligns with Sustainable DC Actions: Equity and Diversity 1.1 and Built Environment 3.5.

#### **Progress Assessment:**

Under construction.

### Related Projects:

(Donais in Thousand	w <i>)</i>											
	Funding By Phase -	Prior Fu	nding		ĮΡ	roposed Fi	unding					
Phase	Allotments	Spent	Enc/ID-Adv	Pre-Enc	Balance	FY 2014	FY 2015	FY 2016	FY 2017	FY 2018	FY 2019	6 Yr Total
(01) Design	2,554	. 8	1,649	41	857	0	0	0	0	0	0	0
(04) Construction	111,570	81,123	30,120	334	-6	8,611	0	0	0	0	0	8,611
(05) Equipment	652	0	557	0	95_	_ 0	0	0	0	0	0	0
TOTALS	114,776	81,131	32,325	375	945	8,611	0	0	0	0	0	8,611
	Funding By Source	Prior Fu	ınding		F	roposed Fi	unding					
Source	Allotments	Spent	Enc/ID-Adv	Pre-Enc	Balance	FY 2014	FY 2015	FY 2016	FY 2017	FY 2018	FY 2019	6 Yr Total
GO Bonds - New (0300)	114,125	81,131	31,769	375	850	8,611	0	0	0	0	0	8,611
D O- (0004)	0.50	_	557	_			_	_	_	_	_	_

Additional Appropriation Data First Appropriation FY	2012
Original 6-Year Budget Authority	130,648
Budget Authority Thru FY 2013	122,387
FY 2013 Budget Authority Changes	
Reprogrammings YTD for FY 2013	1,000
Current FY 2013 Budget Authority	123,387
Budget Authority Request for FY 2014	123,387
Increase (Decrease)	0

Milestone Data	Projected	Actua
Environmental Approvals	04/15/2011	
Design Start (FY)	02/15/2011	
Design Complete (FY)	01/15/2012	
Construction Start (FY)	07/26/2012	
Construction Complete (FY) Closeout (FY)	08/31/2014	

Estimated Operating Impact Summary							
Expenditure (+) or Cost Reduction (-)	FY 2014	FY 2015	FY 2016	FY 2017	FY 2018	FY 2019	6 Year Total
Personnel Services	85	89	94	98	103	108	578
Materials/Supplies	62	66	69	72	76	80	425
Fixed Costs	744	782	821	862	905	950	5,063
Contractual Services	175	184	193	203	213	223	1,190
IT	67	70	. 74	77	81	85	453
TOTAL	1,134	1,190	1,250	1,312	1,378	1,447	7,710

Full Time Equivalent Data			
Object	FTE	FY 2014 Budget	% of Project
Personal Services	0.0	0	0.0
Non Personal Services	0.0	8,611	100.0



#### AM0-YY1EL-EARLY LEARNING CTR

Agency:

DISTRICT OF COLUMBIA PUBLIC SCHOOLS (GA0)

Implementing Agency:

DEPARTMENT OF GENERAL SERVICES (AM0)

Project No:

YYIEL

Ward:

Location:

DISTRICT-WIDE

Facility Name or Identifier: EARLY LEARNING CTR

Status:

Developing scope of work

Useful Life of the Project:

30

Estimated Full Funding Cost:\$1,800,000

#### Description:

Early Learning Centers (ELCs) will accomplish three important goals: (i) expand the number of high quality early childhood seats in Wards 7 and 8; (ii) provide information and models for teachers to improve the quality of teaching in all early childhood settings; and (iii) ultimately improve literacy and math outcomes for DCPS students. These centers would provide PS and PK classrooms, as well as an opportunity to coordinate with other DCPS programs including Early Stages, and community-based providers serving infants and toddlers and their parents.

The proposed early learning centers would allow the Office of Early Childhood Education to create model centers to facilitate peer-to-peer learning and professional development across DCPS early childhood programs using the Tools of the Mind curriculum. Each ELC would be designed to serve children, from birth to age five, in collaboration with a community child care partner.

#### **Progress Assessment:**

This is a new project.

#### **Related Projects:**

(Dollars in Thousands)

(Donars in Thousand												
	Funding By Pha:	se - Prior Fu	unding			Proposed F	unding					
Phase	Allotmen	s Spen	t Enc/ID-Adv	Pre-Enc	Balance	FY 2014	FY 2015	FY 2016	FY 2017	FY 2018	FY 2019	6 Yr Tota
(04) Construction		0 (	. 0	0	. 0	1,800	_ 0	0	0	0	_ 0	1,800
TOTALS		0	0 0	0	0	1,800	0	0	0	0	0	1,800
	Funding By Sour	ce - Prior F	unding			Proposed F	unding					
Source	Allotmen	ts Spen	t Enc/ID-Adv	Pre-Enc	Balance	FY 2014	FY 2015	FY 2016	FY 2017	FY 2018	FY 2019	6 Yr Tota
GO Bonds - New (0300)		0 _ (	00	0	0	1,800	0_	0	0	0_	0	1,800
TOTALS		0	0 0	0	0	1.800	0	0				1.800

Additional Appropriation Data	
First Appropriation FY	
Original 6-Year Budget Authority	0
Budget Authority Thru FY 2013	0
FY 2013 Budget Authority Changes	0
Current FY 2013 Budget Authority	0
Budget Authority Request for FY 2014	1,800
Increase (Decrease)	1,800

Actual

Estimated Operating Impact Summary Expenditure (+) or Cost Reduction (-) FY 2014 FY 2015 FY 2016 FY 2017 FY 2018 FY 2019 6 Yr Tota No estimated operating impact

Milestone Data	Projected
Environmental Approvals	
Design Start (FY)	
Design Complete (FY)	
Construction Start (FY)	
Construction Complete (FY)	
Closeout (FY)	

Full Time Equivalent Data			
Object	FTE	FY 2014 Budget	% of Project
Personal Services	0.0	0	0.0
Non Personal Services	0.0	1,800	100.0

#### AM0-YY180-EATON ES RENOVATION/MODERNIZATON

DISTRICT OF COLUMBIA PUBLIC SCHOOLS (GA0)

Implementing Agency:

DEPARTMENT OF GENERAL SERVICES (AM0)

Project No:

YY180

Ward:

3

Location:

3201 34TH STREET NW

Facility Name or Identifier: EATON ES

Status:

In multiple phases

Useful Life of the Project:

Estimated Full Funding Cost:\$10,700,000

#### Description:

The Eaton ES Modernization project involves the modernization and renovation of this school using a systemic/phased approach consisting of three phases. Each phase is spaced out over multiple fiscal years. The modernization will include classroom renovations; mechanical, electrical, window, and plumbing replacements; restoration of the exterior, new roofing; other interior improvements; new fixtures, furniture, and equipment; and IT upgrades.

#### Justification:

This project was included in the Master Facilities Plan adopted by Section 4111 of the Fiscal Year 2011 Budget Support Act of 2010. Improved learning environments contribute to student achievement. This project aligns with Sustainable DC Actions: Equity and Diversity 1.1 and Built Environment 3.5.

#### **Progress Assessment:**

#### **Related Projects:**

(Donais in Thousands	<i>)</i>											
	Funding By Phase -	Prior Fundin	g		P	roposed Fu	unding					
Phase	Allotments	Spent Enc.	ID-Adv	Pre-Enc	Balance	FY 2014	FY 2015	FY 2016	FY 2017	FY 2018	FY 2019	6 Yr Total
(04) Construction	0		0	0	0	0	0	6,499	0	0	4,207	10,706
TOTALS	0	0	0	0	0	0	0	6,499	0	0	4,207	10,706
	Funding By Source -	Prior Fundin	g		P	roposed Fu	unding					
Source	Allotments	Spent Enc.	ID-Adv	Pre-Enc	Balance	FY 2014	FY 2015	FY 2016	FY 2017	FY 2018	FY 2019	6 Yr Total
GO Bonds - New (0300)	0	0	0	0	0	0	0	6,499	0	0	4,207	1 <u>0,706</u>
TOTALS	0		_					6.400	_		4 207	40.706

Additional Appropriation Data	
First Appropriation FY	2012
Original 6-Year Budget Authority	6,406
Budget Authority Thru FY 2013	6,102
FY 2013 Budget Authority Changes	0
Current FY 2013 Budget Authority	6,102
Budget Authority Request for FY 2014	10,706
Increase (Decrease)	4,604

Milestone Data	Projected	Actual
Environmental Approvals	04/15/2016	
Design Start (FY)	01/05/2016	
Design Complete (FY)	05/31/2016	
Construction Start (FY)	06/30/2016	
Construction Complete (FY)	08/31/2022	
Closeout (EV)		

Expenditure (+) or Cost Reduction (-)	FY 2014	FY 2015	FY 2016	FY 2017	FY 2018	FY 2019	6 Year Tota
Personnel Services	0	0	85	89	94	98	366
Materials/Supplies	0	0	9	10	10	11	40
Fixed Costs	0	0	110	115	121	127	473
Contractual Services	0	0	26	27	28	30	111
IT	0	0	10	10	11	11	42
TOTAL	0	0	239	251	264	277	1,032

Full Time Equivalent Data			
Object	FTE	FY 2014 Budget	% of Project
Personal Services	0.0	_ o	0.0
Non Personal Services	0.0	0	0.0

# AM0-YY181-ELIOT-HINE JHS RENOVATION/MODERNIZATION

Agency:

DISTRICT OF COLUMBIA PUBLIC SCHOOLS (GA0)

Implementing Agency:

DEPARTMENT OF GENERAL SERVICES (AM0)

Project No:

YY181

Ward:

Location:

1830 CONSTITUTION AVENUE NE

Facility Name or Identifier: ELIOT-HINE MS

Status:

In multiple phases

Useful Life of the Project:

Estimated Full Funding Cost:\$22,730,000

#### Description:

The Eliot-Hine MS Modernization project involves the modernization and renovation of this school using a systemic/phased approach consisting of more than one phase. Each phase is spaced out over multiple fiscal years. The modernization will include classroom renovations; mechanical, electrical, window, and plumbing replacements; restoration of the exterior; new roofing; other interior improvements; new fixtures, furniture, and equipment; and IT upgrades.

#### Justification:

This project was included in the Master Facilities Plan adopted by Section 4111 of the Fiscal Year 2011 Budget Support Act of 2010. Improved learning environments contribute to student achievement. This project aligns with Sustainable DC Actions: Equity and Diversity 1.1 and Built Environment 3.5.

#### **Progress Assessment:**

#### **Related Projects:**

(Dollars in Thousands)

(Dollars in Thousands	s)											
	Funding By Phase -	Prior Funding	g		P	roposed Fi	unding					
Phase	Allotments	Spent Enc/	D-Adv	Pre-Enc	Balance	FY 2014	FY 2015	FY 2016	FY 2017	FY 2018	FY 2019	6 Yr Totai
(04) Construction	0	0	_ 0	0	0	0	0	10,123	12,606	0_	0	22,729
TOTALS	0	0	0	. 0	0	0	0	10,123	12,606	0		22,729
	Funding By Source -	Prior Fundin	g		F	roposed F	unding	_				
Source	Allotments	Spent Enc/	ID-Adv	Pre-Enc	Balance	FY 2014	FY 2015	FY 2016	FY 2017	FY 2018	FY 2019	6 Yr Total
GO Bonds - New (0300)	0	0	_ 0	0	0_	0	0	10,123	12,606	0_	0	22,729
TOTALS			0					10 123	12 606			22 729

Estimated Operating Impact Summary

Additional Appropriation Data	
First Appropriation FY	2012
Original 6-Year Budget Authority	24,041
Budget Authority Thru FY 2013	22,729
FY 2013 Budget Authority Changes	0
Current FY 2013 Budget Authority	22,729
Budget Authority Request for FY 2014	22,729
Increase (Decrease)	0

Appropriation FY	2012	Cost Reduction (-)	FY 2014	FY 2015	FY 2016	FY 2017	FY 2018	FY 2019	o rear Total
eal 6-Year Budget Authority et Authority Thru FY 2013	24,041 22,729	Personnel Services Materials/Supplies	0	0	0	170 39	178 41	187 43	536 122
013 Budget Authority Changes nt FY 2013 Budget Authority	0 22.729	Fixed Costs	Ö	0	0	462	485	509	1,456
et Authority Request for FY 2014	22,729	Contractual Services	0	0	0	109 41	114 43	120 46	342 130
ase (Decrease)	0	TOTAL	0	0	0	821	862	905	2,587
stone Data Projected	Actual	Full Time Equival	ent Data						

Milestone Data	Projected
Environmental Approvals	04/15/2016
Design Start (FY)	01/05/2016
Design Complete (FY)	05/31/2016
Construction Start (FY)	06/30/2016
Construction Complete (FY)	08/31/2017
01	

Full Time Equivalent Data			
Object	FTE	FY 2014 Budget	% of Project
Personal Services	0.0	_ 0	0.0
Non Personal Services	0.0	0	0.0



# AM0-YY159-ELLINGTON MODERNIZATION/RENOVATION

Agency:

DISTRICT OF COLUMBIA PUBLIC SCHOOLS (GA0)

Implementing Agency:

DEPARTMENT OF GENERAL SERVICES (AM0)

Project No:

YY159

Ward:

2

Location:

1680 35TH STREET NW

Facility Name or Identifier: ELLINGTON HS

Status:

In multiple phases

Useful Life of the Project:

30

Estimated Full Funding Cost:\$81,500,000

#### Description:

The Ellington HS Modernization project consists of designing and constructing a fully renovated high school. The work includes: hazardous material abatement, historical restoration, interior renovation, exterior façade improvements, window and roof replacement, interior improvements, structural modifications, HVAC/Electrical/Plumbing systems replacement, site improvements, FFE, and AV/IT improvements.

#### Justification:

This project was included in the Master Facilities Plan adopted by Section 4111 of the Fiscal Year 2011 Budget Support Act of 2010. Improved learning environments contribute to student achievement. This project aligns with Sustainable DC Actions: Equity and Diversity 1.1 and Built Environment 3.5.

#### **Progress Assessment:**

#### **Related Projects:**

(Donars in Thousand	is)											
	Funding By Phase	Prior Fundi	ng		7	roposed Fi	unding					
Phase	Allotments	Spent Er	ic/ID-Adv	Pre-Enc	Balance	FY 2014	FY 2015	FY 2016	FY 2017	FY 2018	FY 2019	6 Yr Total
(04) Construction	3,954	207	30	60	3,657	19,731	57,797	0	0	0	0	77,528
TOTALS	3,954	207	30	- 60	3,657	1 <u>9,</u> 731	57,797	0	0	0	0	77,528
	Funding By Source	- Prior Fund	ing		F	roposed F	unding					
Source	Allotments	Spent Er	nc/ID-Adv	Pre-Enc	Balance	FY 2014	FY 2015	FY 2016	FY 2017	FY 2018	FY 2019	6 Yr Total
GO Bonds - New (0300)		207	30	60	3,657	19,731	57,797	0	_ 0	0	0	77,528
TOTALS	3.954	207	30	60	3 657	19.731	57 797	0	0	0	0	77 528

Additional Appropriation Data First Appropriation FY	2012
Original 6-Year Budget Authority	67,507
Budget Authority Thru FY 2013	79,326
FY 2013 Budget Authority Changes	C
Current FY 2013 Budget Authority	79,326
Budget Authority Request for FY 2014	81,482
Increase (Decrease)	2,156

Milestone Data	Projected	Actual
Environmental Approvals	04/15/2013	
Design Start (FY)	01/05/2013	
Design Complete (FY)	05/31/2013	
Construction Start (FY)	06/30/2013	
Construction Complete (FY) Closeout (FY)	08/31/2015	

Estimated Operat	ing Impa	act Sumi	mary				
Expenditure (+) or Cost Reduction (-)	FY 2014	FY 2015	FY 2016	FY 2017	FY 2018	FY 2019	6 Year Total
Personnel Services	0	170	178	187	197	207	939
Materials/Supplies	0	42	44	46	48	51	231
Fixed Costs	0	499	524	550	577	606	2,756
Contractual Services	0	117	123	129	136	143	648
IT	0	45	47	49	52	54	247
TOTAL_	0	873	916	962	1,010	1,061	4,821

Full Time Equivalent Data	_		
Object	FTE	FY 2014 Budget	% of Project
Personal Services	0.0	0	0.0
Non Personal Services	0.0	19.731	100.0

# AM0-GM312-ES/MS MODERNIZATION CAPITAL LABOR - PROGRAM **MGMT**

Agency:

DISTRICT OF COLUMBIA PUBLIC SCHOOLS (GA0)

Implementing Agency:

DEPARTMENT OF GENERAL SERVICES (AM0)

Project No:

GM312

Ward:

Location:

DISTRICT-WIDE

Facility Name or Identifier: VARIOUS

Status:

Ongoing Subprojects

Useful Life of the Project:

Estimated Full Funding Cost: \$58,350,000

This project funds internal and external capital labor required for elementary and middle school modernization projects.

Justification:

**Progress Assessment:** 

Related Projects:

(Donais m Inousuna	<i>3)</i>											
	Funding By Phase -	Prior Fund	ling		P	roposed Fu	unding					
Phase	Allotments	Spent E	nc/ID-Adv	Pre-Enc	Balance	FY 2014	FY 2015	FY 2016	FY 2017	FY 2018	FY 2019	6 Yr Total
(03) Project Management	4,932	2,971	1,317	0	643	5,784	5,569	9,450	9,450	9,450 _	13,7 <u>15</u>	5 <u>3,4</u> 18
TOTALS	4,932	2,971	1,317	0	643	5,784	5,569	9,450	9,450	9,450	13,715	53,418
	Funding By Source -	Prior Fund	ding		P	roposed Fu	unding					
Source	Allotments	Spent E	nc/ID-Adv	Pre-Enc	Balance	FY 2014	FY 2015	FY 2016	FY 2017	FY 2018	FY 2019	6 Yr Total
GO Bonds - New (0300)	4,932	2,971	1,317	_ 0	643	5,784	5,569	9,450	9,450	9,450	13,715	53,418
TOTALO	4.000	0.074	4 047			E 204	5.500	D 450	A 450	0.450	40.545	40.440

Additional Appropriation Data	
First Appropriation FY	2012
Original 6-Year Budget Authority	4,397
Budget Authority Thru FY 2013	43,308
FY 2013 Budget Authority Changes	0
Current FY 2013 Budget Authority	43,308
Budget Authority Request for FY 2014	58,350
Increase (Decrease)	15,042

Estimated Operating Impact Summary								
Expenditure (+) or Cost Reduction (-)	FY 2014	FY 2015	FY 2016	FY 2017	FY 2018	FY 2019	6 Yr Total	
No antimoted approximations								

Milestone Data	Projected	Actual
Environmental Approvals		
Design Start (FY)		
Design Complete (FY)		
Construction Start (FY)		
Construction Complete (FY)		
Closeout (FY)		

Full Time Equivalent Data	_		-
Object	FTE	FY 2014 Budget	% of Project
Personal Services	4.5	505	8.7
Non Personal Services	0.0	5,279	91.3

# AM0-YY103-FRANCIS/STEVENS ES MODERNIZATION/RENOVATION

Agency:

DISTRICT OF COLUMBIA PUBLIC SCHOOLS (GA0)

Implementing Agency:

DEPARTMENT OF GENERAL SERVICES (AM0)

Project No:

YY103

Ward:

2

Location:

2401 N STREET NW

Facility Name or Identifier: FRANCIS-STEVENS EC

Status:

In multiple phases

Useful Life of the Project:

Estimated Full Funding Cost:\$20,863,000

#### Description:

The Francis/Stevens ES Modernization project involves the modernization and renovation of this school using a systemic/phased approach consisting of three phases. Each phase is spaced out over multiple fiscal years. The modernization will include classroom renovations; mechanical, electrical, window, and plumbing replacements; restoration of the exterior; new roofing; other interior improvements; new fixtures, furniture, and equipment; and IT upgrades.

#### Justification:

This project was included in the Master Facilities Plan adopted by Section 4111 of the Fiscal Year 2011 Budget Support Act of 2010. Improved learning environments contribute to student achievement. This project aligns with Sustainable DC Actions: Equity and Diversity 1.1 and Built Environment 3.5.

#### **Progress Assessment:**

#### Related Projects:

(Donars in Thousand	s)											
	Funding By Phase	- Prior Fund	ding		F	roposed Fi	unding					
Phase	Allotments	Spent 5	Enc/ID-Adv	Pre-Enc	Balance	FY 2014	FY 2015	FY 2016	FY 2017	FY 2018	FY 2019	6 Yr Total
(04) Construction	0	. 0	0_		_ 0	0	12,997	0	0_	0_	7,866	20,863
TOTALS	0	0				0	12,997	0	0	0	7,866	20,863
	Funding By Source	- Prior Fun	ding		F	roposed F	unding					
Source	Allotments	Spent E	Enc/ID-Adv	Pre-Enc	Balance	FY 2014	FY 2015	FY 2016	FY 2017	FY 2018	FY 2019	6 Yr Total
GO Bonds - New (0300)	0	0	0_	0		0	12,997	0	00	0	7,866	_20,863
TOTALS	0	0	0		0	0	12,997				7.866	20.863

First Appropriation FY	2012
Original 6-Year Budget Authority	6,741
Budget Authority Thru FY 2013	13,749
FY 2013 Budget Authority Changes	0
Current FY 2013 Budget Authority	13,749
Budget Authority Request for FY 2014	20,863
Increase (Decrease)	7.114

Milestone Data	Projected	Actua
Environmental Approvals	04/15/2015	
Design Start (FY)	01/15/2015	
Design Complete (FY)	05/31/2015	
Construction Start (FY)	06/30/2015	
Construction Complete (FY) Closeout (FY)	08/31/2021	

Expenditure (+) or Cost Reduction (-)	FY 2014	FY 2015	FY 2016	FY 2017	FY 2018	FY 2019	6 Year Total
Personnel Services	0	85	89	94	98	103	470
Materials/Supplies	0	18	19	20	21	22	99
Fixed Costs	0	212	223	234	246	258	1,173
Contractual Services	0	50	52	55	58	61	276
1T	0	19	20	21	22	23	105
TOTAL		384	403	424	445	467	2,123

Full Time Equivalent Data			
Object	FTE	FY 2014 Budget	% of Project
Personal Services	0.0	0	0.0
Non Personal Services	0.0	0	0.0

# AM0-YY182-GARFIELD ES RENOVATION/MODERNIZATION

Agency:

DISTRICT OF COLUMBIA PUBLIC SCHOOLS (GA0)

Implementing Agency:

DEPARTMENT OF GENERAL SERVICES (AM0)

Project No:

YY182

Ward:

Location:

2401 ALABAMA AVENUE SE

Facility Name or Identifier: GARFIELD ES

Status:

In multiple phases

Useful Life of the Project:

Estimated Full Funding Cost:\$13,703,000

#### Description:

The Garfield ES Modernization project involves the modernization and renovation of this school using a systemic/phased approach consisting of three phases. Each phase is spaced out over multiple fiscal years. The modernization will include classroom renovations; mechanical, electrical, window, and plumbing replacements; restoration of the exterior; new roofing; other interior improvements; new fixtures, furniture, and equipment; and IT upgrades.

#### Justification:

This project was included in the Master Facilities Plan adopted by Section 4111 of the Fiscal Year 2011 Budget Support Act of 2010. Improved learning environments contribute to student achievement. This project aligns with Sustainable DC Actions: Equity and Diversity 1.1 and Built Environment 3.5.

#### **Progress Assessment:**

#### **Related Projects:**

(Donais iii Thousanus	<u>)</u>											
_	Funding By Phase	- Prior Fu	nding		F	Proposed Fi	unding					
Phase	Allotments	Spent	Enc/ID-Adv	Pre-Enc	Balance	FY 2014	FY 2015	FY 2016	FY 2017	FY 2018	FY 2019	6 Yr Total
(04) Construction	0	0	0	0	0	8,074	0	0	0	5,629	0	13,703
TOTALS	0	0	0	0	0	8,074	0	0	Ö	5,629	0	13,703
	Funding By Source	- Prior Fu	inding			Proposed Fi	unding					
Source	Allotments	Spent	Enc/ID-Adv	Pre-Enc	Balance	FY 2014	FY 2015	FY 2016	FY 2017	FY 2018	FY 2019	6 Yr Total
GO Bonds - New (0300)	0	0	0	0	0	8,074	0	0	0	5,629	0	13,703
TOTALS												

Additional Appropriati	on Data	
First Appropriation FY		2012
Original 6-Year Budget Author	ority	9,701
Budget Authority Thru FY 20	113	9,200
FY 2013 Budget Authority Cl	hanges	0
Current FY 2013 Budget Aut	hority	9,200
Budget Authority Request for	r FY 2014	13,703
Increase (Decrease)		4,503
Milestone Data	Projected	Actual

Estimated Operat Expenditure (+) or Cost Reduction (-)	<u> </u>		FY 2016	FY 2017	FY 2018	FY 2019	6 Year Total
Personnel Services	0	85	89	94	98	103	470
Materials/Supplies	0	11	12	12	13	13	61
Fixed Costs	0	132	138	145	152	160	728
Contractual Services	0	31	33	34	36	38	171
IT	0	12	12	13	14	14	65
TOTAL	0	271	284	298	313	329	1,495

Milestone Data	Projected
Environmental Approvals	04/15/2015
Design Start (FY)	01/05/2015
Design Complete (FY)	05/31/2015
Construction Start (FY)	06/30/2015
Construction Complete (FY)	08/31/2021
Closeout (FY)	

Full Time Equivalent Data			
Object	FTÉ	FY 2014 Budget	% of Project
Personal Services	0.0	0	0.0
Non Personal Services	0.0	8,074	100.0

#### AM0-YY183-GARRISON ES RENOVATION/MODERNIZATION

Agency:

DISTRICT OF COLUMBIA PUBLIC SCHOOLS (GA0)

Implementing Agency:

DEPARTMENT OF GENERAL SERVICES (AM0)

Project No:

YY183

Ward:

Location:

1720 - 1730 12TH STREET NW

Facility Name or Identifier: GARRISON ES

Status:

In multiple phases

Useful Life of the Project: Estimated Full Funding Cost:\$14,161,000

Description:

The Garrison ES Modernization project involves the modernization and renovation of this school using a systemic/phased approach consisting of three phases. Each phase is spaced out over multiple fiscal years. The modernization will include classroom renovations; mechanical, electrical, window, and plumbing replacements; restoration of the exterior; new roofing; other interior improvements; new fixtures, furniture, and equipment; and IT upgrades.

#### Justification:

This project is included in the Master Facilities Plan adopted by Section 4111 of the Fiscal Year 2011 Budget Support Act of 2010. Improved learning environments contribute to student achievement. This project aligns with SustainableDC Actions: Equity and Diversity 1.1 and Built Environment 3.5.

#### Progress Assessment:

#### Related Projects:

<b>\</b>	Funding By Phase -	Prior Fundi	ng		P	roposed Fu	unding					
Phase	Allotments	Spent En	c/iD-Adv	Pre-Enc	Balance	FY 2014	FY 2015	FY 2016	FY 2017	FY 2018	FY 2019	6 Yr Total
(04) Construction	0	_ 0	0_	0	0	8,074	. 0	0	0_	0_	6,087	14,161
TOTALS	Ö	0	0	0	0	8,074	0	0	0	0	6,087	14,161
	Funding By Source -	Prior Fundi	ing		Р	roposed Fu	unding					
Source	Allotments	Spent En	c/ID-Adv	Pre-Enc	Balance	FY 2014	FY 2015	FY 2016	FY 2017	FY 2018	FY 2019	6 Yr Total
GO Bonds - New (0300)	0	0	0	0	0	8,074	0	0	_ 0_	0	6,087	14,161
TOTALS	0	0	0	0	0	8,074	0	0	0	0	6,087	14,161

Additional Appropriation Data	
First Appropriation FY	2012
Original 6-Year Budget Authority	10,108
Budget Authority Thru FY 2013	9,605
FY 2013 Budget Authority Changes	0
Current FY 2013 Budget Authority	9,605
Budget Authority Request for FY 2014	14,161
Increase (Decrease)	4,556

		_
Projected	Actual	F
04/15/2015		_
01/05/2015		Р
05/31/2015		N
06/30/2015		
08/31/2022		
	04/15/2015 01/05/2015 05/31/2015 06/30/2015	04/15/2015 01/05/2015 05/31/2015 06/30/2015

Expenditure (+) or Cost Reduction (-)	FY 2014	FY 2015	FY 2016	FY 2017	FY 2018	FY 2019	6 Year Total		
Personnel Services	0	85	89	94	98	103	470		
Materials/Supplies	0	11	12	12	13	14	62		
Fixed Costs	0	134	141	148	156	163	743		
Contractual Services	0	32	33	35	37	38	175		
!T	0	12	13	13	14	15	67		
TOTAL	0	274	288	302	318	333	1,516		

Full Time Equivalent Data	-		
Object	FTE	FY 2014 Budget	% of Project
Personal Services	0.0	0	0.0
Non Personal Services	0.0	8,074	100.0

# AM0-GM120-GENERAL MISCELLANEOUS REPAIRS - DCPS

Agency:

DISTRICT OF COLUMBIA PUBLIC SCHOOLS (GA0)

Implementing Agency:

DEPARTMENT OF GENERAL SERVICES (AM0)

Project No:

GM120

Ward:

Location:

DISTRICT-WIDE

Facility Name or Identifier: VARIOUS

Status:

Ongoing Subprojects

Useful Life of the Project:

10

Estimated Full Funding Cost:\$21,917,000

Description:

This stabilization project encompasses critical small capital projects required to ensure that school facilities can operate and support the academic needs of DCPS.

Justification:

#### **Progress Assessment:**

This project is ongoing.

**Related Projects:** 

	Funding By Phase -	Prior Fu	nding		P	roposed Fi	unding					
Phase	Allotments	Spent	Enc/ID-Adv	Pre-Enc	Balance	FY 2014	FY 2015	FY 2016	FY 2017	FY 2018	FY 2019	6 Yr Total
(04) Construction		11,135	2,096	763	422	2,500	2,500	2,500	0	0	. 0	7,500
TOTALS	14,417	11,135	2,096	763	422	2,500	2,500	2,500	0	0	0	7,500
	Funding By Source -	Prior Fu	inding		Р	roposed Fu	ınding					
Source	Aliotments	Spent	Enc/ID-Adv	Pre-Enc	Balance	FY 2014	FY 2015	FY 2016	FY 2017	FY 2018	FY 2019	6 Yr Total
GO Bonds - New (0300)	14,417	11,135	2,096	763	422	2,500	2,500	2,500	0	0	0	7,500
TOTALS	14,417	11.135	2,096	763	422	2,500	2,500	2,500				7,500

Additional Appropriation Data	
First Appropriation FY	2012
Original 6-Year Budget Authority	25,211
Budget Authority Thru FY 2013	23,683
FY 2013 Budget Authority Changes	
Reprogrammings YTD for FY 2013	-217
Current FY 2013 Budget Authority	23,466
Budget Authority Request for FY 2014	21,917
Increase (Decrease)	-1,549

Estimated Operating Impact Summary							
Expenditure (+) or Cost Reduction (-)	FY 2014	FY 2015	FY 2016	FY 2017	FY 2018	FY 2019	6 Yr Total
No estimated operating impact							

Milestone Data	Projected	Actual
Environmental Approvals		
Design Start (FY)		
Design Complete (FY)		
Construction Start (FY)		
Construction Complete (FY)		
Closeout (FY)		

Full Time Equivalent Data			
Object	FTE	FY 2014 Budget	% of Project
Personal Services	0.0	_ 0	0.0
Non Personal Services	0.0	2,500	100.0

## AM0-NG337-HART MS MODERNIZATION

Agency:

DISTRICT OF COLUMBIA PUBLIC SCHOOLS (GA0)

Implementing Agency:

DEPARTMENT OF GENERAL SERVICES (AM0)

Project No:

NG337

Ward:

8

Location:

601 MISSISSIPPI AVENUE SE

Facility Name or Identifier: HART MS

Status:

In multiple phases

Useful Life of the Project:

30

Estimated Full Funding Cost:\$13,738,000

### Description:

The Hart MS Modernization project involves the modernization and renovation of this school using a systemic/phased approach consisting of more than one phase. Each phase is spaced out over multiple fiscal years. The modernization will include classroom renovations; mechanical, electrical, window, and plumbing replacements; restoration of the exterior; new roofing; other interior improvements; new fixtures, furniture, and equipment; and IT upgrades.

#### Justification:

This project is included in the Master Facilities Plan adopted by Section 4111 of the Fiscal Year 2011 Budget Support Act of 2010. Improved learning environments contribute to student achievement. This project aligns with Sustainable DC Actions: Equity and Diversity 1.1 and Built Environment 3.5.

### **Progress Assessment:**

### **Related Projects:**

(Dollars in Thousands)

	Funding By Phase	- Prior Fu	nding		P	roposed Fu	unding					
Phase	Allotments	Spent	Enc/ID-Adv	Pre-Enc	Balance	FY 2014	FY 2015	FY 2016	FY 2017	FY 2018	FY 2019	6 Yr Total
(01) Design	35	0	31	0	4	0	0	0	0	0	0	0
(04) Construction	1,363	1,237	127	. 0	1	0	_0	12,340		_ 0_	0	12,340
TOTALS	1,398	1,237	157	0	4	0	0	12,340	0	0	0	12,340
	Funding By Source	- Prior Fu	nding		Ρ	roposed Fi	unding					
Source	Allotments	Spent	Enc/ID-Adv	Pre-Enc	Balance	FY 2014	FY 2015	FY 2016	FY 2017	FY 2018	FY 2019	6 Yr Total
GO Bonds - New (0300)	846	685	157	0	4	0	0	12,340	0	0	0	12,340
Pay Go (0301)	551	551	0	0	0	0	0	0	0	0	0	0
TOTALS	1,398	1,237	157		4			12.340				12,340

Additional Appropriation Data	
First Appropriation FY	2012
Original 6-Year Budget Authority	14,361
Budget Authority Thru FY 2013	13,800
FY 2013 Budget Authority Changes	•
Reprogrammings YTD for FY 2013	-62
Current FY 2013 Budget Authority	13,738
Budget Authority Request for FY 2014	13,738
Increase (Decrease)	0

n FY Sudget Auth	ority	2012 14.361	Expenditure (+) or Cost Reduction (-)	FY 2014	FY 2015	FY 2016	FY 2017	FY 2018	FY 2019	6 Year Total
Thru FY 20		13.800	Personnel Services	85	89	94	98	103	108	578
Authority Cl	hanges		Materials/Supplies	46	48	51	53	56	59	312
ngs YTD for		-62	Fixed Costs	546	574	602	632	664	697	3,716
<b>Budget Aut</b>		13,738	Contractual Services	128	135	142	149	156	164	874
Request for		13,738	IT	49	51	54	57	59	62	333
ise)		0	TOTAL	855	897	942	989	1,039	1,091	5,813
ta	Projected	Actual	Full Time Equiva	lent Data	3		_			
pprovals	04/15/2011		Object			FTE	FY 201	4 Budget	% of l	Project

Estimated Operating Impact Summary

Milestone Data	Projected
Environmental Approvals	04/15/2011
Design Start (FY)	01/15/2011
Design Complete (FY)	05/31/2011
Construction Start (FY)	06/30/2011
Construction Complete (FY)	08/31/2016
Classout (EV)	



## AM0-YY162-HEARST ES MODERNIZATION/RENOVATION

Agency:

DISTRICT OF COLUMBIA PUBLIC SCHOOLS (GA0)

Implementing Agency:

DEPARTMENT OF GENERAL SERVICES (AM0)

Project No:

YY162

Ward:

3

Location:

3600 TILDEN STREET NW

Facility Name or Identifier: HEARST ES

. . . . . .

Status:

In multiple phases

Useful Life of the Project:

30

Estimated Full Funding Cost: \$23,000,000

### Description:

The Hearst ES Modernization project involves the modernization and renovation of this school using a systemic/phased approach consisting of more than 1 phase. Each phase is spaced out over multiple fiscal years. The modernization will include an addition, classroom renovations, mechanical, electrical, window, and plumbing replacements; restoration of the exterior; new roofing; other interior improvements; new fixtures, furniture, and equipment; and IT upgrades.

### Justification:

This project was included in the Master Facilities Plan adopted by Section 4111 of the Fiscal Year 2011 Budget Support Act of 2010. Improved learning environments contribute to student achievement. This project aligns with Sustainable DC Actions: Equity and Diversity 1.1 and Built Environment 3.5.

#### **Progress Assessment:**

#### **Related Projects:**

(Donars in Thousands)	<i>)</i>											
	Funding By Phase -	Prior Fu	nding		T P	roposed Fu	unding					
Phase	Allotments	Spent	Enc/ID-Adv	Pre-Enc	Balance	FY 2014	FY 2015	FY 2016	FY 2017	FY 2018	FY 2019	6 Yr Total
(04) Construction	9,464	1,641	7,672	66	85	13,535	0	0	0	0	_ 0	13,535
TOTALS	9,464	1,641	7,672	66	85	13,535	0	0	0	0	0	13,535
	Funding By Source -	Prior Fu	inding		P	roposed Fu	ınding				-	
Source	Allotments	Spent	Enc/ID-Adv	Pre-Enc	Balance	FY 2014	FY 2015	FY 2016	FY 2017	FY 2018	FY 2019	6 Yr Total
GO Bonds - New (0300)	9,464	1,641	7,672	66	85	13,535	0	0	0	0_	. 0	13,535
TOTALS	9,464	1,641	7.672	66	85	13.535	Ò	0			0	13.535

Additional Appropriation Data	
First Appropriation FY	2012
Original 6-Year Budget Authority	12,449
Budget Authority Thru FY 2013	12,043
FY 2013 Budget Authority Changes	0
Current FY 2013 Budget Authority	12,043
Budget Authority Request for FY 2014	22,999
Increase (Decrease)	10.956

Milestone Data	Projected	Actual
Environmental Approvals	04/15/2011	
Design Start (FY)	01/05/2011	
Design Complete (FY)	05/31/2011	
Construction Start (FY)	06/30/2013	
Construction Complete (FY) Closeout (FY)	08/31/2015	

Expenditure (+) or Cost Reduction (-)	FY 2014	FY 2015	FY 2016	FY 2017	FY 2018	FY 2019	6 Year Total
Personnel Services	0	170	178	187	197	207	939
Materials/Supplies	0	14	15	15	16	17	77
Fixed Costs	0	166	174	183	192	202	917
Contractual Services	0	39	41	43	45	47	216
IT	0	15	16	16	17	18	82
TOTAL		404	424	445	467	491	2,231

Full Time Equivalent Data			
Object	FTE	FY 2014 Budget	% of Project
Personal Services	0.0	0	0.0
Non Personal Services	0.0	13,535	100.0

### AM0-YY163-HENDLEY ES MODERNIZATION/RENOVATION

Agency:

DISTRICT OF COLUMBIA PUBLIC SCHOOLS (GA0)

Implementing Agency:

DEPARTMENT OF GENERAL SERVICES (AM0)

Project No:

YY163

Ward:

8

Location:

425 CHESAPEAKE STREET SE

Facility Name or Identifier: HENDLEY ES

Status:

In multiple phases

Useful Life of the Project:

30

Estimated Full Funding Cost:\$22,720,000

### Description:

The Hendley ES Modernization project involves the modernization and renovation of this school using a systemic/phased approach consisting of three phases. Each phase is spaced out over multiple fiscal years. The modernization will include classroom renovations; mechanical, electrical, window, and plumbing replacements; restoration of the exterior; new roofing; other interior improvements; new fixtures, furniture, and equipment; and IT upgrades.

#### Justification:

This project is included in the Master Facilities Plan adopted by Section 4111 of the Fiscal Year 2011 Budget Support Act of 2010. Improved learning environments contribute to student achievement. This project aligns with SustainableDC Actions: Equity and Diversity 1.1 and Built Environment 3.5.

#### **Progress Assessment:**

### Related Projects:


(Donais in Thousand	3)											
	Funding By Phase -	Prior Fun	ding		P	roposed Fi	unding					
Phase	Allotments	Spent	Enc/ID-Adv	Pre-Enc	Balance	FY 2014	FY 2015	FY 2016	FY 2017	FY 2018	FY 2019	6 Yr Total
(04) Construction	16,257	397	1,062	14,190	608	0	0	0	0	6,463	. 0	6,463
TOTALS	16,257	397	1,062	14,190	608	0	0	0		6,463	0	6,463
	Funding By Source -	Prior Fur	nding		P	roposed Fi	unding					
Source	Allotments	Spent	Enc/ID-Adv	Pre-Enc	Balance	FY 2014	FY 2015	FY 2016	FY 2017	FY 2018	FY 2019	6 Yr Total
GO Bonds - New (0300)	16,257	397	1,062	14,190	608	0	0_	0	0	6,463	0	6,463
TOTALS	16.257	397	1.062	14.190	608		- 0			6.463	0	6.463

Additional Appropriation Data	2040
First Appropriation FY	2012
Original 6-Year Budget Authority	11,417
Budget Authority Thru FY 2013	22,369
FY 2013 Budget Authority Changes	0
Current FY 2013 Budget Authority	22,369
Budget Authority Request for FY 2014	22,720
Increase (Decrease)	351

Milestone Data	Projected	Actual
Environmental Approvals	04/15/2013	
Design Start (FY)	01/05/2013	
Design Complete (FY)	05/31/2013	
Construction Start (FY)	06/30/2013	
Construction Complete (FY)	08/31/2021	
Closeout (FY)		

Estimated Operating Impact Summary											
Expenditure (+) or Cost Reduction (-)	FY 2014	FY 2015	FY 2016	FY 2017	FY 2018	FY 2019	6 Year Total				
Personnel Services	0	0	0	0	170	178	348				
Materials/Supplies	0	0	0	0	14	14	28				
Fixed Costs	0	0	0	0	163	172	335				
Contractual Services	0	0	0	0	38	40	79				
IT	0	0	0	0	15	15	30				
TOTAL	0	0	0	0	400	420	821				

Full Time Equivalent Data			
Object	FTE	FY 2014 Budget	% of Project
Personal Services	0.0	0	0.0
Non Personal Services	0.0	0	0.0



## AM0-GM311-HIGH SCHOOL LABOR - PROGRAM MANAGEMENT

Agency:

DISTRICT OF COLUMBIA PUBLIC SCHOOLS (GA0)

Implementing Agency:

DEPARTMENT OF GENERAL SERVICES (AM0)

Project No:

GM311

Ward:

Location:

DISTRICT-WIDE

Facility Name or Identifier: VARIOUS

Status:

Ongoing Subprojects

Useful Life of the Project:

30

Estimated Full Funding Cost:\$31,800,000

Description:

This project funds internal and external capital labor required for high school modernization projects.

Justification:

Improved learning environments contribute to student achievement. This project aligns with SustainableDC Actions: Equity and Diversity 1.1 and Built Environment 3.5.

### **Progress Assessment:**

### Related Projects:

(Donais in Thousand	s)											
	Funding By Phase -	Prior Fund	ing		P	roposed Fu	unding					
Phase	Allotments	Spent Er	nc/ID-Adv	Pre-Enc	Balance	FY 2014	FY 2015	FY 2016	FY 2017	FY 2018	FY 2019	6 Yr Total
(03) Project Management	8,958	4,723_	2,639	0	1,596	6,592	7,429	3,248	2,150	3,438	0	22,857
TOTALS	8,958	4,723	2,639	0	1,596	6,592	7,429	3,248	2,150	3,438	0	22,857
	Funding By Source -	Prior Fund	ling		P	roposed Fi	unding					
Source	Allotments	Spent Er	nc/ID-Adv	Pre-Enc	Balance	FY 2014	FY 2015	FY 2016	FY 2017	FY 2018	FY 2019	6 Yr Total
GO Bonds - New (0300)	8,958	4,723	2,639	0	1,596	6,592	7,429	3,248	2,150	3,438	0	22,857
TOTALS	R 958	4 723	2 639	0	1 596	6 592	7.429	3 248	2 150	3 438		22 857

Additional Appropriation Data		Estimated (
First Appropriation FY	2012	Expenditure (
Original 6-Year Budget Authority	5,377	No estimated
Budget Authority Thru FY 2013	31,627	
FY 2013 Budget Authority Changes	0	
Current FY 2013 Budget Authority	31,627	
Budget Authority Request for FY 2014	31,815	
Increase (Decrease)	188	

Estimated Operating Impact Summary							
Expenditure (+) or Cost Reduction (-)	FY 2014	FY 2015	FY 2016	FY 2017	FY 2018	FY 2019	6 Yr Total
No estimated operating impact							

Milestone Data	Projected	Actual
Environmental Approvals		
Design Start (FY)		
Design Complete (FY)		
Construction Start (FY)		
Construction Complete (FY)		
Closeout (FY)		

Full Time Equivalent Data			
Object	FTE	FY 2014 Budget	% of Project
Personal Services	2.2	253	3.8
Non Personal Services	0.0	6,339	96.2

## AM0-YY144-HOUSTON ES RENOVATION/MODERNIZATION

Agency:

DISTRICT OF COLUMBIA PUBLIC SCHOOLS (GA0)

Implementing Agency:

DEPARTMENT OF GENERAL SERVICES (AM0)

Project No:

YY144

Ward:

7

Location:

1100 50TH PLACE NE

Facility Name or Identifier: HOUSTON ES

In multiple phases

Useful Life of the Project:

Estimated Full Funding Cost:\$15,868,000

### Description:

The Houston ES Modernization project involves the modernization and renovation of this school using a systemic/phased approach consisting of three phases. Each phase is spaced out over multiple fiscal years. The modernization will include classroom renovations; mechanical, electrical, window, and plumbing replacements; restoration of the exterior; new roofing; other interior improvements; new fixtures, furniture, and equipment; and IT upgrades.

### Justification:

This project was included in the Master Facilities Plan adopted by Section 4111 of the Fiscal Year 2011 Budget Support Act of 2010. Improved learning environments contribute to student achievement. This project aligns with Sustainable DC Actions: Equity and Diversity 1.1 and Built Environment 3.5.

### **Progress Assessment:**

#### **Related Projects:**

Construction Complete (FY)

Closeout (FY)

08/31/2021

(Dollars in Thousand	s)											
	Funding By Phase - Prior Funding					Proposed Funding						
Phase	Allotments	Spent End	/ID-Adv	Pre-Enc	Balance	FY 2014	FY 2015	FY 2016	FY 2017	FY 2018	FY 2019	6 Yr Total
(04) Construction	0	0	0	0	0	9,360	0	0	0	6,508	0	15,868
TOTALS	0	0	0	0		9,360	0		0	6,508	0	15,868
	Funding By Source	- Prior Fundi	ng		F	Proposed Fi	unding					
Source	Allotments	Spent End	:/iD-Adv	Pre-Enc	Balance	FY 2014	FY 2015	FY 2016	FY 2017	FY 2018	FY 2019	6 Yr Total
GO Bonds - New (0300)		0	0	0	0	9,360	0	0	0	6,508	. 0	15,868
TOTALS				0	0	9.360	0	0	0	6.508	0	15.868

Additional Appropriation	Data		Estimated Operat	ing Imp	act Sum	mary				
First Appropriation FY Original 6-Year Budget Authority		2012	Cost Reduction (-)	FY 2014	FY 2015	FY 2016	FY 2017	FY 2018	FY 2019	6 Year Total
		5,200	Personnel Services	0	0	0	0	85	89	174
Budget Authority Thru FY 2013		9,542	Materials/Supplies	0	0	0	0	11	12	23
FY 2013 Budget Authority Char		0	Fixed Costs	0	0	0	0	134	140	274
Current FY 2013 Budget Authority	9,542		0	0	0	0	31	33	64	
Budget Authority Request for FY 2014		15,868	ΙΤ	0	0	0	0	12	13	25
Increase (Decrease)		6,326	TOTAL	0	0	0	0	273	287	561
Milestone Data	Projected	Actual	Full Time Equiva	ent Data	1	•				
Environmental Approvals	04/15/2014		Object			FTE	FY 201	4 Budget	% of	Project
Design Start (FY)	01/05/2014		Personal Services			0.0		Ō		0.0
Design Complete (FY)	05/31/2014		Non Personal Service	s		0.0		9,360		100.0
Construction Start (FY)	06/30/2014									

### AM0-YY164-HYDE ES MODERNIZATION/RENOVATION

DISTRICT OF COLUMBIA PUBLIC SCHOOLS (GA0)

Implementing Agency:

DEPARTMENT OF GENERAL SERVICES (AM0)

Project No:

YY164

Ward:

2

Location:

3246 P STREET NW

Facility Name or Identifier: HYDE-ADDISON ES

Status:

In multiple phases

Useful Life of the Project:

Estimated Full Funding Cost: \$9,238,000

### Description:

The Hyde ES Modernization project involves the modernization and renovation of this school using a systemic/phased approach consisting of three phases. Each phase is spaced out over multiple fiscal years. The modernization will include classroom renovations; mechanical, electrical, window, and plumbing replacements; restoration of the exterior; new roofing; other interior improvements; new fixtures, furniture, and equipment; and IT upgrades.

### Justification:

This project was included in the Master Facilities Plan adopted by Section 4111 of the Fiscal Year 2011 Budget Support Act of 2010. Improved learning environments contribute to student achievement. This project aligns with Sustainable DC Actions: Equity and Diversity 1.1 and Built Environment 3.5.

### **Progress Assessment:**

### **Related Projects:**

(Dollars in I nousand	is)											
Funding By Phase - Prior Funding					P	Proposed Funding						
Phase	Allotments	Spent E	nc/ID-Adv	Pre-Enc	Balance	FY 2014	FY 2015	FY 2016	FY 2017	FY 2018	FY 2019	6 Yr Total
(04) Construction	700		0	0	700	<u>8,538</u>	0	0	0	0_	0	8,538
TOTALS	700	0	0		700	8,538	0	0		0	0	8,538
	Funding By Source	- Prior Fun	ding		F	roposed Fu	unding					
Source	Allotments	Spent E	nc/ID-Adv	Pre-Enc	Balance	FY 2014	FY 2015	FY 2016	FY 2017	FY 2018	FY 2019	6 Yr Total
GO Bonds - New (0300)	700	0		0	700	8,538	0	0	0	0	_ 0	8,538
TOTALS	700		0	0	700	8 538						8 538

Additional Appropriation Data	
First Appropriation FY	2012
Original 6-Year Budget Authority	3,538
Budget Authority Thru FY 2013	2,714
FY 2013 Budget Authority Changes	. 0
Current FY 2013 Budget Authority	2.714
Budget Authority Request for FY 2014	9,238
Increase (Decrease)	6,524

Milestone Data	Projected	Actual	Ī
Environmental Approvals	04/15/2014		_
Design Start (FY)	01/05/2014		Р
Design Complete (FY)	05/31/2014		N
Construction Start (FY)	06/30/2014		
Construction Complete (FY) Closeout (FY)	08/31/2014		

Expenditure (+) or Cost Reduction (-)			FY 2016	FY 2017	FY 2018	FY 2019	6 Year Total
Personnel Services	170	178	187	197	207	217	1,156
Materials/Supplies	12	13	14	14	15	16	85
Fixed Costs	149	156	164	172	181	190	1,013
Contractual Services	35	37	39	41	43	45	238
IT	13	14	15	15	16	17	91
TOTAL	380	399	419	440	462	485	2,583

Full Time Equivalent Data			
Object	FTE	FY 2014 Budget	% of Project
Personal Services	0.0	_ 0	0.0
Non Personal Services	0.0	8,538	100.0

## AM0-MJ138-JANNEY ES MODERNIZATION

Agency:

DISTRICT OF COLUMBIA PUBLIC SCHOOLS (GA0)

Implementing Agency:

DEPARTMENT OF GENERAL SERVICES (AM0)

Project No:

MJ138

Ward:

3

Location:

4130 ALBEMARLE ST NW

Facility Name or Identifier: MODERNIZATION

Status:

Developing scope of work

Useful Life of the Project:

Estimated Full Funding Cost:\$4,850,000

### **Description:**

The Janney ES modernization project involves the modernization and renovation of this school using a systematic/phased approach. Each phase is spaced out over multiple fiscal years. This phase involves an addition to the school.

#### Justification:

This project was included in the Master Facilities Plan adopted by Section 4111 of the Fiscal Year 2011 Budget Support Act of 2010. Improved learning environments contribute to student achievement. This project aligns with Sustainable DC actions: Equity and Diversity 1.1 and Built Environment 3.5.

### **Progress Assessment:**

Yes, the project is progressing as planned.

### Related Projects:

MJ137C.

(Dollars in Thousands)

	Funding By Phase -	Prior Fur	nding		P	roposed Fi	unding					
Phase	Allotments	Spent	Enc/ID-Adv	Pre-Enc	Balance	FY 2014	FY 2015	FY 2016	FY 2017	FY 2018	FY 2019	6 Yr Tota
04) Construction	0	0	0	0	_ 0	4,850	0	0	0	0	0	4,850
TOTALS	0	0	0	0	0	4,850	0	0	0	0	0	4,850
	Funding By Source -	Prior Fu	nding		Р	roposed Fi	unding	_			-	
Source	Allotments	Spent	Enc/ID-Adv	Pre-Enc	Balance	FY 2014	FY 2015	FY 2016	FY 2017	FY 2018	FY 2019	6 Yr Totai
GO Bonds - New (0300)	0	0	0	0	0	4,850	0_	0	0	_ 0	0	4,850
TOTALS		0	0	0	0	4.850		0	0		0	4.850

Additional Appropriation Data	
First Appropriation FY	
Original 6-Year Budget Authority	0
Budget Authority Thru FY 2013	0
FY 2013 Budget Authority Changes	0
Current FY 2013 Budget Authority	0
Budget Authority Request for FY 2014	4,850
Increase (Decrease)	4.850

Actual

Estimated Operating Impact Summary							
Expenditure (+) or Cost Reduction (-)	FY 2014	FY 2015	FY 2016	FY 2017	FY 2018	FY 2019	6 Yr Total
No estimated operating impact							

Milestone Data	Projected
Environmental Approvals	
Design Start (FY)	
Design Complete (FY)	
Construction Start (FY)	
Construction Complete (FY)	
Closeout (FY)	

Full Time Equivalent Data			
Object	FTE	FY 2014 Budget	% of Project
Personal Services	0.0	0	0.0
Non Personal Services	0.0	4,850	100.0

## AM0-YY165-JEFFERSON MS MODERNIZATION /RENOVATION

Agency:

DISTRICT OF COLUMBIA PUBLIC SCHOOLS (GA0)

Implementing Agency:

DEPARTMENT OF GENERAL SERVICES (AM0)

Project No:

YY165

Ward:

Location:

801 7TH STREET SW

Facility Name or Identifier: JEFFERSON MS

Status:

In multiple phases

Useful Life of the Project:

30

Estimated Full Funding Cost: \$26,429,000

### Description:

The Jefferson MS Modernization project involves the modernization and renovation of this school using a systemic/phased approach consisting of three phases. Each phase is spaced out over multiple fiscal years. The modernization will include classroom renovations; mechanical, electrical, window, and plumbing replacements; restoration of the exterior; new roofing; other interior improvements; new fixtures, furniture, and equipment; and IT upgrades.

#### Justification:

This project was included in the Master Facilities Plan adopted by Section 4111 of the Fiscal Year 2011 Budget Support Act of 2010. Improved learning environments contribute to student achievement. This project aligns with Sustainable DC Actions: Equity and Diversity 1.1 and Built Environment 3.5.

### **Progress Assessment:**

N/A.

### **Related Projects:**

N/A.

(Dollars in Thousands)

(Dollars ill Thousand	a)											
	Funding By Phase -	Prior Fundin	g		[F	roposed F	unding					
Phase	Alfotments	Spent Enc	/ID-Adv	Pre-Enc	Balance	FY 2014	FY 2015	FY 2016	FY 2017	FY 2018	FY 2019	6 Yr Total
(04) Construction	0	0	0_	0	0	. 0	7,124	8,950	0	0_	10,355	26,429
TOTALS	0	0	0	0	0	0	7,124	8,950	0	0	10,355	26,429
	Funding By Source	- Prior Fundir	ıg		E	roposed F	unding					
Source	Allotments	Spent Enc	/ID-Adv	Pre-Enc	Balance	FY 2014	FY 2015	FY 2016	FY 2017	FY 2018	FY 2019	6 Yr Total
GO Bonds - New (0300)	0		0	0	0	0	7,124	8,950	0	0_	10,355	26,429
TOTALS		0	0	0	0	0	7,124	8,950	0	0	10,355	26,429

First Appropriation FY	2012
Original 6-Year Budget Authority	16,700
Budget Authority Thru FY 2013	16,074
FY 2013 Budget Authority Changes	0
Current FY 2013 Budget Authority	16,074
Budget Authority Request for FY 2014	26,429
Increase (Decrease)	10,355

Actual

Expenditure (+) or Cost Reduction (-)	FY 2014	FY 2015	FY 2016	FY 2017	FY 2018	FY 2019	6 Year Total
Personnel Services	0	0	170	178	187	196	731
Materials/Supplies	0	0	27	29	30	31	117
Fixed Costs	0	0	325	341	357	373	1,396
Contractual Services	0	0	76	80	84	88	328
IT	0	0	29	31	32	33	125
TOTAL	0	0	627	659	690	721	2,697

Milestone Data	Projected
Environmental Approvals	04/15/2015
Design Start (FY)	01/05/2015
Design Complete (FY)	05/31/2015
Construction Start (FY)	06/30/2015
Construction Complete (FY)	08/31/2019
Closeout (FY)	

Full Time Equivalent Data			
Object	FTE	FY 2014 Budget	% of Project
Personal Services	0.0	0	0.0
Non Personal Services	0.0	0	0.0

## AM0-PW337-JO WILSON ES MODERNIZATION/RENOVATION

Agency:

DISTRICT OF COLUMBIA PUBLIC SCHOOLS (GA0)

Implementing Agency:

DEPARTMENT OF GENERAL SERVICES (AM0)

Project No:

PW337

Ward:

6

Location:

660 K STREET NE

Facility Name or Identifier: JO WILSON ES

Status:

In multiple phases

Useful Life of the Project:

Estimated Full Funding Cost:\$18,400,000

### Description:

The J.O. Wilson ES Modernization project involves the modernization and renovation of this school using a systemic/phased approach consisting of three phases. Each phase is spaced out over multiple fiscal years. The modernization will include classroom renovations; mechanical, electrical, window, and plumbing replacements; restoration of the exterior; new roofing; other interior improvements; new fixtures, furniture, and equipment; and IT upgrades.

#### Justification:

This project was included in the Master Facilities Plan adopted by Section 4111 of the Fiscal Year 2011 Budget Support Act of 2010. Improved learning environments contribute to student achievement. This project aligns with Sustainable DC Actions: Equity and Diversity 1.1 and Built Environment 3.5.

### **Progress Assessment:**

### **Related Projects:**

(Dollars in Thousand	s)										
	Funding By Phase -	Prior Funding			Proposed Fi	unding					
Phase	Allotments	Spent Enc/ID-Adv	/ Pre-Enc	Balance	FY 2014	FY 2015	FY 2016	FY 2017	FY 2018	FY 2019	6 Yr Total
(04) Construction	98	89	17_	1	0	0	0	8,022	0	10,276	18,298
TOTALS	98	89	7	1	0	0	0	8,022	0	10,276	18,298
	Funding By Source	- Prior Funding			Proposed Fi	unding					
Source	Allotments	Spent Enc/fD-Adv	/ Pre-Enc	Balance	FY 2014	FY 2015	FY 2016	FY 2017	FY 2018	FY 2019	6 Yr Total
GO Bonds - New (0300)	98	89	1 7	1_	0	0	0	8,022	0	10,276	18,298
TOTALS	98	89 -	7	1	0	0	0	8.022	0	10 276	18 298

dditional Appropriation Data	
irst Appropriation FY	2012
original 6-Year Budget Authority	8,498
udget Authority Thru FY 2013	8,120
2013 Budget Authority Changes	0
rrent FY 2013 Budget Authority	8,120
dget Authority Request for FY 2014	18,396
crease (Decrease)	10,276

Milestone Data	Projected	Actual
Environmental Approvals	04/15/2010	
Design Start (FY)	01/15/2010	
Design Complete (FY)	05/31/2010	
Construction Start (FY)	06/30/2010	
Construction Complete (FY) Closeout (FY)	08/31/2019	

Estimated Operat	ing Imp	act Sum	mary				
Expenditure (+) or Cost Reduction (-)	FY 2014	FY 2015	FY 2016	FY 2017	FY 2018	FY 2019	6 Year Total
Personnel Services	85	89	94	98	103	108	578
Materials/Supplies	19	19	20	21	23	24	126
Fixed Costs	221	232	243	256	268	282	1,502
Contractual Services	52	55	57	60	63	66	353
IT	20	21	22	23	24	25	135
TOTAL	396	416	437	459	481	506	2,694

Full Time Equivalent Data			
Object	FTE	FY 2014 Budget	% of Project
Personal Services	0.0	0	0.0
Non Personal Services	0.0	0	0.0



## AM0-JOH37-JOHNSON MS RENOVATION/MODERNIZATION

Agency:

DISTRICT OF COLUMBIA PUBLIC SCHOOLS (GA0)

Implementing Agency:

DEPARTMENT OF GENERAL SERVICES (AM0)

Project No:

JOH37

Ward:

8

Location:

1530 BRUCE STREET SE

Facility Name or Identifier: JOHNSON MS

Status:

In multiple phases

Useful Life of the Project:

Estimated Full Funding Cost:\$34,181,000

#### **Description:**

The Johnson MS project involves the modernization and renovation of this school using a systemic/phased approach consisting of more than one phase. Each phase is spaced out over multiple fiscal years. The modernization will include classroom renovations, mechanical, electrical, window, and plumbing replacements; restoration of the exterior; new roofing; other interior improvements; new fixtures, furniture, and equipment; and IT upgrades.

#### Justification:

This project was included in the Master Facilities Plan adopted by Section 4111 of the Fiscal Year 2011 Budget Support Act of 2010. Improved learning environments contribute to student achievement. This project aligns with Sustainable DC Actions: Equity and Diversity 1.1 and Built Environment 3.5.

### **Progress Assessment:**

#### **Related Projects:**

(Donars in Thousand												
	Funding By Phase -	Prior Fun	ding		F	roposed Fi	unding					
Phase	Allotments	Spent	Enc/ID-Adv	Pre-Enc	Balance	FY 2014	FY 2015	FY 2016	FY 2017	FY 2018	FY 2019	6 Yr Total
(04) Construction	5,841	2,609	1,440	630	1,163	11,000	0	0	0	0	17,338	28,338
(05) Equipment	2	0	0	0	2	0	0	0	0	0	0	0
TOTALS	5,843	2,609	1,440	630	1,165	11,000	0	0	0	0	17,338	28,338
	Funding By Source -	Prior Fur	nding			roposed Fi	unding					
Source	Allotments	Spent	Enc/ID-Adv	Pre-Enc	Balance	FY 2014	FY 2015	FY 2016	FY 2017	FY 2018	FY 2019	6 Yr Total
GO Bonds - New (0300)	5,843	2,609	1,440	630	1,165	11,000	0	0	0	0	17,338	28,338
TOTALS	5,843	2,609	1,440	630	1,165	11,000	0	0	0	0	17,338	28,338

Additional Appropriation First Appropriation FY	r Bato	2012
Original 6-Year Budget Authori	tv	19,093
Budget Authority Thru FY 2013	,	33,393
FY 2013 Budget Authority Char	nges	
Reprogrammings YTD for FY	r 2013	-9,808
Current FY 2013 Budget Autho	rity	23,585
Budget Authority Request for F	Y 2014	34,181
increase (Decrease)		10,596
Milestone Data	Projected	Actual

Estimated Operat	ing Impa	act Sumi	nary				
Expenditure (+) or Cost Reduction (-)	FY 2014	FY 2015	FY 2016	FY 2017	FY 2018	FY 2019	6 Year Total
Personnel Services	85	89	94	98	103	108	578
Materials/Supplies	46	48	50	53	55	58	310
Fixed Costs	543	571	599	629	660	694	3,696
Contractual Services	128	134	141	148	155	163	869
IT	49	51	54	56	59	62	331
TOTAL	850	893	938	984	1,034	1,085	5,785

Milestone Data	Projected
Environmental Approvals	04/15/2010
Design Start (FY)	01/15/2010
Design Complete (FY)	05/31/2010
Construction Start (FY)	06/30/2011
Construction Complete (FY)	08/31/2019
Closport (EV)	

Full Time Equivalent Data			
Object	FTE	FY 2014 Budget	% of Project
Personal Services	0.0	0	0.0
Non Personal Services	0.0	11,000	100.0

### AM0-YY145-KETCHAM ES MODERNIZATION/RENOVATION

Agency:

DISTRICT OF COLUMBIA PUBLIC SCHOOLS (GA0)

Implementing Agency:

DEPARTMENT OF GENERAL SERVICES (AM0)

Project No:

YY145

Ward:

8

Location:

1919 15TH STREET SE

Facility Name or Identifier: KETCHAM ES

Status:

In multiple phases

Useful Life of the Project:

Estimated Full Funding Cost:\$15,316,000

### Description:

The Ketcham ES Modernization project involves the modernization and renovation of this school using a systemic/phased approach consisting of three phases. Each phase is spaced out over multiple fiscal years. The modernization will include classroom renovations; mechanical, electrical, window, and plumbing replacements; restoration of the exterior; new roofing; other interior improvements; new fixtures, furniture, and equipment; and IT upgrades.

### Justification:

This project was included in the Master Facilities Plan adopted by Section 4111 of the Fiscal Year 2011 Budget Support Act of 2010. Improved learning environments contribute to student achievement. This project aligns with Sustainable DC Actions: Equity and Diversity 1.1 and Built Environment 3.5.

### Progress Assessment:

#### **Related Projects:**

(Dollars in Thousand	is)											
	Funding By Phase -	Prior Fund	ling		Р	roposed Fi	unding					
Phase	Allotments	Spent E	nc/ID-Adv	Pre-Enc	Balance	FY 2014	FY 2015	FY 2016	FY 2017	FY 2018	FY 2019	6 Yr Total
(04) Construction	8,465	7,823	307	136	199	0	0	0	0	6,851	0	6,851
TOTALS	8,465	7,823	307	136	199	0	0	0	0	6,851	0	6,851
	Funding By Source -	Prior Fund	ding		P	roposed F	unding					
Source	Allotments	Spent E	nc/ID-Adv	Pre-Enc	Balance	FY 2014	FY 2015	FY 2016	FY 2017	FY 2018	FY 2019	6 Yr Total
GO Bonds - New (0300)	8,456	7,815	307	136	199	0	0	0	0	6,851	0	6,851
Pay Go (0301)	9	. 9	0	0	0	0	0	0	0	0	0	0
TOTALS	8 465	7.823	307	136	199	0	0	0	0	6.851		6.851

Additional Appropriation Data	
First Appropriation FY	2012
Original 6-Year Budget Authority	15,165
Budget Authority Thru FY 2013	14,864
FY 2013 Budget Authority Changes	. 0
Current FY 2013 Budget Authority	14,864
Budget Authority Request for FY 2014	15,316
Increase (Decrease)	452

Actual

TOTAL	18 363	19 381	19 <b>400</b>	20 <b>420</b>	21 441	23 463	120 2,46
Contractual Services	46	49	51	54	56	59	31
Fixed Costs	197	207	217	228	240	252	1,34
Materials/Supplies	17	17	18	19	20	21	11
Personnel Services	85	89	94	98	103	108	578
Expenditure (+) or Cost Reduction (-)		FY 2015	FY 2016	FY 2017	FY 2018	FY 2019	6 Yea Tota

Milestone Data	Projected
Environmental Approvals	04/15/2011
Design Start (FY)	01/05/2011
Design Complete (FY)	05/31/2011
Construction Start (FY)	06/30/2011
Construction Complete (FY)	08/31/2021
Classout /EVX	

Full Time Equivalent Data			
Object	FTE	FY 2014 Budget	% of Project
Personal Services	0.0	0	0.0
Non Personal Services	0.0	0	0.0

## AM0-YY185-KIMBALL ES MODERNIZATION/RENOVATION

Agency:

DISTRICT OF COLUMBIA PUBLIC SCHOOLS (GA0)

Implementing Agency:

DEPARTMENT OF GENERAL SERVICES (AM0)

Project No:

YY185

Ward:

Location:

3401 ELY PLACE SE

Facility Name or Identifier: KIMBALL ES

Status:

In multiple phases

Useful Life of the Project:

Estimated Full Funding Cost:\$17,950,000

### Description:

The Kimball ES Modernization project involves the modernization and renovation of this school using a systemic/phased approach consisting of three phases. Each phase is spaced out over multiple fiscal years. The modernization will include classroom renovations; mechanical, electrical, window, and plumbing replacements; restoration of the exterior; new roofing; other interior improvements; new fixtures, furniture, and equipment; and IT upgrades.

### Justification:

This project was included in the Master Facilities Plan adopted by Section 4111 of the Fiscal Year 2011 Budget Support Act of 2010. Improved learning environments contribute to student achievement. This project aligns with Sustainable DC Actions: Equity and Diversity 1.1 and Built Environment 3.5.

### **Progress Assessment:**

### **Related Projects:**

(Donas in Thousand	13)											
	Funding By Phase	- Prior Fund	ing		P	roposed F	unding					
Phase	Allotments	Spent E	nc/ID-Adv	Pre-Enc	Balance	FY 2014	FY 2015	FY 2016	FY 2017	FY 2018	FY 2019	6 Yr Total
(04) Construction	0	0	. 0		0	0	11,225	. 0	0	. 0	6,725	17,950
TOTALS		0	0	0	0	0	11,225	. 0	0	0	6,725	17,950
	Funding By Source	- Prior Fund	ling		P	roposed F	unding					
Source	Allotments	Spent E	nc/ID-Adv	Pre-Enc	Balance	FY 2014	FY 2015	FY 2016	FY 2017	FY 2018	FY 2019	6 Yr Total
GO Bonds - New (0300)		0	. 0	0	0	. 0	11,225	0	0	0	6,725	17,950
TOTALS	0	0	0	0		. 0	11,225	0		0	6,725	17,950

A 1 200 - 1 A	-
Additional Appropriation Data	
First Appropriation FY	2012
Original 6-Year Budget Authority	5,819
Budget Authority Thru FY 2013	11,722
FY 2013 Budget Authority Changes	0
Current FY 2013 Budget Authority	11,722
Budget Authority Request for FY 2014	17,950
Increase (Decrease)	6,228

Milestone Data	Projected	Actual
Environmental Approvals	04/15/2015	
Design Start (FY)	01/05/2015	
Design Complete (FY)	05/31/2015	
Construction Start (FY)	06/30/2015	
Construction Complete (FY)	08/31/2022	
Closeout (FY)		

Estimated Operat	ing Impa	act Sumi	mary				
Expenditure (+) or Cost Reduction (-)	FY 2014	FY 2015	FY 2016	FY 2017	FY 2018	FY 2019	6 Year Totai
Personnel Services	0	85	89	94	98	103	470
Materials/Supplies	0	2	2	2	2	2	9
Fixed Costs	0	19	20	21	22	23	103
Contractual Services	0	4	5	5	5	5	24
IT .	0	2	2	_ 2	2	2	9
TOTAL	0	111	117	123	129	135	615

Full Time Equivalent Data			
Object	FTE	FY 2014 Budget	% of Project
Personal Services	0.0	0	0.0
Non Personal Services	0.0	0	0.0

## AM0-YY186-KRAMER MS MODERNIZATION/RENOVATION

Agency:

DISTRICT OF COLUMBIA PUBLIC SCHOOLS (GA0)

Implementing Agency:

DEPARTMENT OF GENERAL SERVICES (AM0)

Project No:

YY186

Ward:

Location:

1700 O STREET SE

Facility Name or Identifier: KRAMER MS

Status:

In multiple phases

Useful Life of the Project:

Estimated Full Funding Cost:\$37,500,000

### **Description:**

The Kramer ES Modernization project involves the modernization and renovation of this school using a systemic/phased approach consisting of three phases. Each phase is spaced out over multiple fiscal years. The modernization will include classroom renovations; mechanical, electrical, window, and plumbing replacements; restoration of the exterior; new roofing; other interior improvements; new fixtures, furniture, and equipment; and IT upgrades.

### Justification:

This project was included in the Master Facilities Plan adopted by Section 4111 of the Fiscal Year 2011 Budget Support Act of 2010. Improved learning environments contribute to student achievement. This project aligns with Sustainable DC Actions: Equity and Diversity 1.1 and Built Environment 3.5.

#### **Progress Assessment:**

### Related Projects:

(D-11--- in Th----- 1-)

Closeout (FY)

(Donars in Thousand	1S)											
	Funding By Phase -	Prior Fundin	g		F	roposed Fi	unding					
Phase	Allotments	Spent Enc	/ID-Adv	Pre-Enc	Balance	FY 2014	FY 2015	FY 2016	FY 2017	FY 2018	FY 2019	6 Yr Total
(04) Construction	39	0	39	0	0	10,205	12,610	0	. 0	0	14,630	37,445
TOTALS	39	0	39	0	. 0	10,205	12,610	0	0	0	14,630	37,445
	Funding By Source -	Prior Fundir	ng			roposed Fi	unding					
Source	Allotments	Spent Enc	/ID-Adv	Pre-Enc	Balance	FY 2014	FY 2015	FY 2016	FY 2017	FY 2018	FY 2019	6 Yr Total
GO Bonds - New (0300)	39	0	39	0	0	10,205	12,610	0	. 0	0	14,630	37,445
TOTALS	39	0	39	0	0	10,205	12,610	0	0	0	14,630	37,445

FY 2014 FY 2015

0000

170 38

459 108

816

FY 2016 FY 2017

187

42

506 119

FY 2014 Budget

178

40

481 113

857

FTF 0.0 FY 2018

197

45 531 125

945

0 10,205

Total

939

213

2,534 596

4,508

0.0

207

Estimated Operating Impact Summary

Expenditure (+) or Cost Reduction (-)

Personnel Services Materials/Supplies

Fixed Costs
Contractual Services

Additional Appropriation Data	
First Appropriation FY	2012
Original 6-Year Budget Authority	23,700
Budget Authority Thru FY 2013	22,815
FY 2013 Budget Authority Changes	
Reprogrammings YTD for FY 2013	39
Current FY 2013 Budget Authority	22,854
Budget Authority Request for FY 2014	37,484
Increase (Decrease)	14,630

Increase (Decrease)		14,630	TOTAL 0
Milestone Data	Projected	Actual	Full Time Equivalent Data
Environmental Approvals	04/15/2014		Object
Design Start (FY)	01/05/2014		Personal Services
Design Complete (FY)	05/31/2014		Non Personal Services
Construction Start (FY)	06/30/2014		
Construction Complete (EV)	08/31/2019		



## AM0-YY187-LAFAYETTE ES MODERNIZATION/RENOVATION

Agency:

DISTRICT OF COLUMBIA PUBLIC SCHOOLS (GA0)

Implementing Agency:

DEPARTMENT OF GENERAL SERVICES (AM0)

Project No:

YY187

Ward:

Location:

5715 BROAD BRANCH ROAD NW

Facility Name or Identifier: LAFAYETTE ES Status:

In multiple phases

Useful Life of the Project:

Estimated Full Funding Cost:\$46,552,000

### Description:

The Lafayette ES Modernization project involves the modernization and renovation of this school using a systemic/phased approach consisting of three phases. Each phase is spaced out over multiple fiscal years. The modernization will include classroom renovations; mechanical, electrical, window, and plumbing replacements; restoration of the exterior; new roofing; other interior improvements; new fixtures, furniture, and equipment; and IT upgrades.

#### Justification:

This project was included in the Master Facilities Plan adopted by Section 4111 of the Fiscal Year 2011 Budget Support Act of 2010. Improved learning environments contribute to student achievement. This project aligns with Sustainable DC Actions: Equity and Diversity 1.1 and Built Environment 3.5.

### Progress Assessment:

## Related Projects:

(Dollars in I nousand	s)											
	Funding By Phase	- Prior Fund	ding		F	roposed F	unding					
Phase	Allotments	Spent E	nc/ID-Adv	Pre-Enc	Balance	FY 2014	FY 2015	FY 2016	FY 2017	FY 2018	FY 2019	6 Yr Total
(04) Construction	0	. 0	0	0	0	2,100	17,364	27,088	0	0	0	46,552
TOTALS	0	0	0	0	0	2,100	17,364	27,088	0	0	0	46,552
	Funding By Source	- Prior Fun	ding			Proposed F	unding				التقال	
Source	Allotments	Spent E	Enc/ID-Adv	Pre-Enc	Balance	FY 2014	FY 2015	FY 2016	FY 2017	FY 2018	FY 2019	6 Yr Total
GO Bonds - New (0300)			_0_	0_		2,100	17,364	27,088	0_	0	0	_ 46,552
TOTALS	0	0	0	0	0	2,100	17,364	27.088	- 0	0	0	46,552

Additional Appropriation Data First Appropriation FY	2012
Original 6-Year Budget Authority	23,030
Budget Authority Thru FY 2013	17,633
FY 2013 Budget Authority Changes	. 0
Current FY 2013 Budget Authority	17,633
Budget Authority Request for FY 2014	46,552
Increase (Decrease)	28,919

Milestone Data	Projected	Actual
Environmental Approvals	04/15/2014	
Design Start (FY)	01/05/2014	
Design Complete (FY)	05/31/2014	
Construction Start (FY)	06/30/2014	
Construction Complete (FY) Closeout (FY)	08/31/2016	

Expenditure (+) or Cost Reduction (-)	FY 2014	FY 2015	FY 2016	FY 2017	FY 2018	FY 2019	6 Year
Personnel Services	0	0	85	89	94	98	366
Materials/Supplies	0	0	35	36	38	40	149
Fixed Costs	0	0	412	433	454	477	1,776
Contractual Services	0	0	97	102	107	112	418
IT	0	0	37	39	41	43	159
TOTAL	0	0	665	699	734	770	2,868

Full Time Equivalent Data			
Object	FTE	FY 2014 Budget	% of Project
Personal Services	0.0	0	0.0
Non Personal Services	0.0	2,100	100.0

## AM0-YY167-LANGDON ES MODERNIZATION/RENOVATION

DISTRICT OF COLUMBIA PUBLIC SCHOOLS (GA0)

Implementing Agency:

DEPARTMENT OF GENERAL SERVICES (AM0)

**Project No:** 

YY167

Ward:

5

Location:

1920 EVARTS STREET NE

Facility Name or Identifier: LANGDON EC

Status:

In multiple phases

Useful Life of the Project:

Estimated Full Funding Cost:\$22,060,000

### Description:

The Langdon ES Modernization project involves the modernization and renovation of this school using a systemic/phased approach consisting of three phases. Each phase is spaced out over multiple fiscal years. The modernization will include classroom renovations; mechanical, electrical, window, and plumbing replacements; restoration of the exterior; new roofing; other interior improvements; new fixtures, furniture, and equipment; and IT upgrades.

### Justification:

This project was included in the Master Facilities Plan adopted by Section 4111 of the Fiscal Year 2011 Budget Support Act of 2010. Improved learning environments contribute to student achievement. This project aligns with Sustainable DC Actions: Equity and Diversity 1.1 and Built Environment 3.5.

### **Progress Assessment:**

### **Related Projects:**

	Funding By Phase	- Prior Fund	ing		P	roposed Fi	unding					
Phase	Allotments	Spent Er	nc/ID-Adv	Pre-Enc	Balance	FY 2014	FY 2015	FY 2016	FY 2017	FY 2018	FY 2019	6 Yr Total
(04) Construction	_ 0	0	0	0	0	13,588	. 0	0	0	0	8,472	22,060
TOTALS	0	0	0	0	0	13,588	0	0	0	0	8,472	22,060
	Funding By Source	- Prior Fund	ling		Р	roposed Fi	unding					
Source	Allotments	Spent Er	nc/ID-Adv	Pre-Enc	Balance	FY 2014	FY 2015	FY 2016	FY 2017	FY 2018	FY 2019	6 Yr Total
GO Bonds - New (0300)	0	. 0	_ 0	0	0	13,588	0	0	. 0	0	8,472	_22,060
TOTALS	0	0	0	0	0	13,588	0	0	0	0	8,472	22,060

First Appropriation FY	2012
Original 6-Year Budget Authority	18,802
Budget Authority Thru FY 2013	17,925
FY 2013 Budget Authority Changes	0
Current FY 2013 Budget Authority	17,925
Budget Authority Request for FY 2014	22,060
Increase (Decrease)	4,135

Milestone Data	Projected	Actual
Environmental Approvals	04/15/2015	
Design Start (FY)	01/05/2015	
Design Complete (FY)	05/31/2015	
Construction Start (FY)	06/30/2015	
Construction Complete (FY) Closeout (FY)	08/31/2022	

Expenditure (+) or Cost Reduction (-)	FY 2014	FY 2015	FY 2016	FY 2017	FY 2018	FY 2019	6 Year Total
Personnel Services	0	85	89	94	98	103	470
Materials/Supplies	0	19	20	21	22	23	105
Fixed Costs	0	226	238	250	262	275	1,251
Contractual Services	0	53	56	59	62	65	294
IT	0	20	21	22	23	25	112
TOTAL	0	404	424	445	468	491	2,232

Full Time Equivalent Data			
Object	FTE	FY 2014 Budget	% of Project
Personal Services	0.0	0	0.0
Non Personal Services	0.0	13,588	100.0

## AM0-LL337-LANGLEY ES MODERNIZATION/RENOVATION

DISTRICT OF COLUMBIA PUBLIC SCHOOLS (GA0)

Implementing Agency:

DEPARTMENT OF GENERAL SERVICES (AM0)

Project No:

LL337

Ward:

5

Location:

101 T STREET NE

Facility Name or Identifier: LANGLEY ES

Status:

In multiple phases

Useful Life of the Project:

Estimated Full Funding Cost:\$21,000,000

#### Description:

The Langley ES Modernization project involves the modernization and renovation of this school using a systemic/phased approach consisting of three phases. Each phase is spaced out over multiple fiscal years. The modernization will include classroom renovations; mechanical, electrical, window, and plumbing replacements; restoration of the exterior; new roofing; other interior improvements; new fixtures, furniture, and equipment; and IT upgrades.

#### Justification:

This project was included in the Master Facilities Plan adopted by Section 4111 of the Fiscal Year 2011 Budget Support Act of 2010. Improved learning environments contribute to student achievement. This project aligns with Sustainable DC Actions: Equity and Diversity 1.1 and Built Environment 3.5.

### **Progress Assessment:**

#### Related Projects:

AM0 CHA37C, Challenger Center for Space Ed.

	Funding By Phase -	ng	Proposed Funding									
Phase	Allotments	Spent En	c/ID-Adv	Pre-Enc	Balance	FY 2014	FY 2015	FY 2016	FY 2017	FY 2018	FY 2019	6 Yr Total
(04) Construction	1,176	1,154	22	D	0	0	0	0	0	8,410	11,439	19,849
TOTALS	1,176	1,154	22	. 0	0	0	0	0	0	8,410	11,439	19,849
	Funding By Source -	Prior Fundi	ng		Р	roposed Fu	inding					
Source	Allotments	Spent En	c/ID-Adv	Pre-Enc	Balance	FY 2014	FY 2015	FY 2016	FY 2017	FY 2018	FY 2019	6 Yr Totai
GO Bonds - New (0300)	1,176	1,154	22	0	0	0	0	0	0	8,410	11,439	19,849
TOTALS	1.176	1.154	22	0	0	0	0	0	0	8.410	11.439	19 849

Additional Appropriation	Data		Estimated Operat	ing Impa	act Sumi	mary				
First Appropriation FY Original 6-Year Budget Authority	,	2012 9,449	Expenditure (+) or Cost Reduction (-)	FY 2014	FY 2015	FY 2016	FY 2017	FY 2018	FY 2019	6 Year Total
Budget Authority Thru FY 2013		9,078	Personnel Services	85	89	94	98	103	108	578
FY 2013 Budget Authority Chan	ges	•	Materials/Supplies	28	29	30	32	33	35	187
Reprogrammings YTD for FY	2013	-23	Fixed Costs	328	344	361	379	398	418	2,230
Current FY 2013 Budget Author	Current FY 2013 Budget Authority		Contractual Services	77	81	85	89	94	98	524
Budget Authority Request for FY 2014		21,025	!T	29	31	32	34	36	37	200
Increase (Decrease)		11,970	TOTAL	547	574	603	633	665	698	3,719
Milestone Data	Projected	Actual	Full Time Equiva	ent Data						
Environmental Approvals	04/15/2011		Object			FTE	FY 201	4 Budget	% of l	Project
Design Start (FY)	01/15/2011		Personal Services			0.0		~ o		0.0
Design Complete (FY)	05/31/2011		Non Personal Service	s		0.0		0		0.0
Construction Start (FY)	06/30/2011									
Construction Complete (FY) Closeout (FY)	08/31/2019									



## AM0-YY146-LASALLE ES MODERNIZATION/RENOVATION

Agency:

DISTRICT OF COLUMBIA PUBLIC SCHOOLS (GA0)

Implementing Agency:

DEPARTMENT OF GENERAL SERVICES (AM0)

Project No:

YY146

Ward:

4

Location:

445 RIGGS ROAD NE

Facility Name or Identifier: LASALLE-BACKUS EC

Status:

In multiple phases

Useful Life of the Project:

Estimated Full Funding Cost:\$11,630,000

### Description:

The LaSalle ES Modernization project involves the modernization and renovation of this school using a systemic/phased approach consisting of three phases. Each phase is spaced out over multiple fiscal years. The modernization will include classroom renovations; mechanical, electrical, window, and plumbing replacements; restoration of the exterior; new roofing; other interior improvements; new fixtures, furniture, and equipment; and IT upgrades.

### Justification:

This project was included in the Master Facilities Plan adopted by Section 4111 of the Fiscal Year 2011 Budget Support Act of 2010. Improved learning environments contribute to student achievement. This project aligns with Sustainable DC Actions: Equity and Diversity 1.1 and Built Environment 3.5.

### Progress Assessment:

### **Related Projects:**

(Dollars in Thousand	ls)											
	Funding By Phase -	Prior Fundi	ng		P	roposed Fi	unding					
Phase	Allotments	Spent En	c/ID-Adv	Pre-Enc	Balance	FY 2014	FY 2015	FY 2016	FY 2017	FY 2018	FY 2019	6 Yr Total
(04) Construction	6,460	5,824	547		89	0	_ 0	0	0	5,170	0	5,170
TOTALS	6,460	5,824	547	0	89	0	0	0	0	5,170	0	5,170
***	Funding By Source -	Funding By Source - Prior Funding			Proposed Funding							
Source	Allotments	Spent En	c/ID-Adv	Pre-Enc	Balance	FY 2014	FY 2015	FY 2016	FY 2017	FY 2018	FY 2019	6 Yr Total
GO Bonds - New (0300)	6,460	5,824	547	0	_ 89	0	0	0	0	5,170	0	5,170
TOTALS	E 460	5 824	547	n	80		Λ.			E 170		£ 470

Additional Appropriation Data	
First Appropriation FY	2012
Original 6-Year Budget Authority	11,560
Budget Authority Thru FY 2013	11,331
FY 2013 Budget Authority Changes	· o
Current FY 2013 Budget Authority	11,331
Budget Authority Request for FY 2014	11,630
Increase (Decrease)	299

Milestone Data	Projected	Actual
Environmental Approvals	04/15/2011	
Design Start (FY)	01/05/2011	
Design Complete (FY)	05/31/2011	
Construction Start (FY)	06/30/2011	
Construction Complete (FY)	08/31/2021	
Clococut (EV)		

Expenditure (+) or Cost Reduction (-)	FY 2014	_	FY 2016	FY 2017	FY 2018	FY 2019	6 Year Total
Personnel Services	85	89	94	98	103	108	578
Materials/Supplies	12	12	13	14	14	15	80
Fixed Costs	141	148	155	163	171	180	957
Contractual Services	33	35	36	38	40	42	225
IT	13	13	14	15	15	16	86
TOTAL	283	297	312	328	344	361	1,926

Full Time Equivalent Data			
Object	FTE	FY 2014 Budget	% of Project
Personal Services	0.0	Ō	0.0
Non Personal Convince	0.0	0	0.0

### AM0-YY147-LECKIE ES MODERNIZATION/RENOVATION

DISTRICT OF COLUMBIA PUBLIC SCHOOLS (GA0)

Implementing Agency:

DEPARTMENT OF GENERAL SERVICES (AM0)

Project No:

**YY147** 

Ward:

8

Location:

4201 MARTIN LUTHER KING JR AVENUE SW

Facility Name or Identifier: LECKIE ES

Status:

In multiple phases

Useful Life of the Project:

30

Estimated Full Funding Cost:\$14,249,000

### Description:

The Leckie ES Modernization project involves the modernization and renovation of this school using a systemic/phased approach consisting of three phases. Each phase is spaced out over multiple fiscal years. The modernization will include classroom renovations, mechanical, electrical, window, and plumbing replacements; restoration of the exterior; new roofing; other interior improvements; new fixtures, furniture, and equipment; and IT upgrades.

### Justification:

This project was included in the Master Facilities Plan adopted by Section 4111 of the Fiscal Year 2011 Budget Support Act of 2010. Improved learning environments contribute to student achievement. This project aligns with Sustainable DC Actions: Equity and Diversity 1.1 and Built Environment 3.5.

### **Progress Assessment:**

### Related Projects:

(Dollars in Thousands)

Construction Start (FY) Construction Complete (FY) Closeout (FY)

(Dollars in Thousand	S)											
	Funding By Phase -	P	Proposed Funding									
Phase	Allotments	Spent En	c/ID-Adv	Pre-Enc	Balance	FY 2014	FY 2015	FY 2016	FY 2017	FY 2018	FY 2019	6 Yr Total
(04) Construction	8,293	7,329	180	387	397	、 0	0	0	0	5,956	0	5,956
TOTALS	8,293	7,329	180	387	397	0	0	0	0	5,956	0	5,956
	Funding By Source -	Prior Fund	ing		P	roposed Fi	unding					
Source	Allotments	Spent En	c/ID-Adv	Pre-Enc	Balance	FY 2014	FY 2015	FY 2016	FY 2017	FY 2018	FY 2019	6 Yr Total
GO Bonds - New (0300)	8,293	7,329	180	387	397	0	0	0	0	5,956	0	5,956
TOTALS	8.293	7.329	180	387	397	0	0	Ö	0	5 956	0	5 956

Additional Appropriation	n Data		Estimated Opera	ting Imp	act Sum	mary		_	_	
First Appropriation FY Original 6-Year Budget Authori	ty	2012 11,950	Expenditure (+) or Cost Reduction (-)	FY 2014	FY 2015	FY 2016	FY 2017	FY 2018	FY 2019	6 Year Total
Budget Authority Thru FY 2013	,	11,689	Personnel Services	85	89	94	98	103	108	578
FY 2013 Budget Authority Char	nges		Materials/Supplies	12	13	13	14	15	16	83
Reprogrammings YTD for FY	Y 2013	2,143	Fixed Costs	145	152	160	168	176	185	987
Current FY 2013 Budget Autho	rity	13,832	Contractual Services	34	36	38	40	41	44	232
Budget Authority Request for F	Y 2014	14,249	IT	13	14	14	15	16	17	88
Increase (Decrease)		417	TOTAL	289	304	319	335	352	369	1,969
Milestone Data	Projected	Actual	Full Time Equiva	lent Data						
Environmental Approvals	04/15/2011		Object			FTE	FY 201	4 Budget	% of	Project
Design Start (FY)	01/05/2011		Personal Services			0.0		_ 0		0.0
Design Complete (FY)	05/31/2011		Non Personal Service	es		0.0		0		0.0
Construction Start (FY)	06/30/2011									

## **AM0-GM304-LIFE SAFETY - DCPS**

Agency:

DISTRICT OF COLUMBIA PUBLIC SCHOOLS (GA0)

Implementing Agency:

DEPARTMENT OF GENERAL SERVICES (AM0)

Project No:

GM304

Ward:

Status:

Location:

DISTRICT-WIDE

Facility Name or Identifier: VARIOUS

In multiple phases

Useful Life of the Project:

Estimated Full Funding Cost: \$9,630,000

Description:

This stabilization project encompasses critical small capital life/safety and security projects required to ensure that school facilities can operate safely and securely for students, teachers, and staff.

### Justification:

This project aligns with SustainableDC Actions: Equity and Diversity 1.1 and Built Environment 3.5.

### **Progress Assessment:**

### **Related Projects:**

(Dollars in Thousand												
	nding		]F	roposed Fi	unding							
Phase	Allotments	Spent	Enc/ID-Adv	Pre-Enc	Balance	FY 2014	FY 2015	FY 2016	FY 2017	FY 2018	FY 2019	6 Yr Total
(01) Design	6	0	0	0	6	0	0	0	0	0	0	0
(04) Construction	6,424	2,855	1, <u>6</u> 80	1,045	844	850	1,500	850	0	0	0_	3,200
TOTALS	6,430	2,855	1,680	1,045	850	850	1,500	850	0	0	0	3,200
	Funding By Source					roposed Fi						
Source	Allotments	Spent	Enc/ID-Adv	Pre-Enc	Balance	FY 2014	FY 2015	FY 2016	FY 2017	FY 2018	FY 2019	6 Yr Total
GO Bonds - New (0300)	6,430	2,855	1,680	1,045	850	850	1,500	850	0	0	0	3,200
TOTALS	6,430	2,855	1,680	1,045	850	850	1,500	850	0	0	0	3,200

Additional Appropriation Data	
First Appropriation FY	2012
Original 6-Year Budget Authority	9,924
Budget Authority Thru FY 2013	10,807
FY 2013 Budget Authority Changes	. 0
Current FY 2013 Budget Authority	10,807
Budget Authority Request for FY 2014	9,630
Increase (Decrease)	-1,177

Estimated Operating Impact Summary							
Expenditure (+) or Cost Reduction (-)	FY 2014	FY 2015	FY 2016	FY 2017	FY 2018	FY 2019	6 Yr Total
No estimated operating impact							

Milestone Data
Environmental Approvals
Design Start (FY)
Design Complete (FY)
Construction Start (FY)
Construction Complete (FY)
Closeout (FY)

FTE	FY 2014 Budget	% of Project
0.0	_ 0	0.0
0.0	850	100.0
	0.0	

## AM0-YY107-LOGAN ES MODERNIZATION/RENOVATION

Agency: DISTRICT OF COLUMBIA PUBLIC SCHOOLS (GA0)

Implementing Agency: DEPARTMENT OF GENERAL SERVICES (AM0)

Project No: YY107

Ward: 6

**Location:** 215 G STREET NE

Facility Name or Identifier: LOGAN ES

Status: In multiple phases

Useful Life of the Project: 30

Estimated Full Funding Cost:\$10,865,000

#### Description:

The Logan ES Modernization project involves the modernization and renovation of this school using a systemic/phased approach consisting of three phases. Each phase is spaced out over multiple fiscal years. The modernization will include classroom renovations; mechanical, electrical, window, and plumbing replacements; restoration of the exterior; new roofing; other interior improvements; new fixtures, furniture, and equipment; and IT upgrades.

#### Justification:

This project was included in the Master Facilities Plan adopted by Section 4111 of the Fiscal Year 2011 Budget Support Act of 2010. Improved learning environments contribute to student achievement. This project aligns with Sustainable DC Actions: Equity and Diversity 1.1 and Built Environment 3.5.

### **Progress Assessment:**

### Related Projects:

Dollars in Thousands)

TOTALS

Construction Comp Closeout (FY)

(Dollars in Thousands	5)											
	Funding By Phase -	Prior Fundin	ğı .		P	Proposed Funding					-	
Phase	Alfotments	Spent Enc/	D-Adv	Pre-Enc	Balance	FY 2014	FY 2015	FY 2016	FY 2017	FY 2018	FY 2019	6 Yr Total
(04) Construction	300	0	0	0	300	0	0	6,499	0	0	4,066	10,565
TOTALS	300	0	0	0	300	0	0	6,499	0	0	4,066	10,565
	Funding By Source -	Prior Fundin	g		P	roposed F	unding					
Source	Allotments	Spent Enc/	ID-Adv	Pre-Enc	Balance	FY 2014	FY 2015	FY 2016	FY 2017	FY 2018	FY 2019	6 Yr Total
GO Bonds - New (0300)	300	0	0	0	300	0	0	6.499	0	0	4.066	10.565

300

Additional Appropriation	1 Data		Estimated Operat	ing Impa	act Sumi	nary				
First Appropriation FY		2012	Cost Reduction (-)	FY 2018	FY 2019	6 Year Total				
Original 6-Year Budget Authori Budget Authority Thru FY 2013		3,374	Personnel Services	0	0	85	89	94	98	366
FY 2013 Budget Authority Char		7,337	Materials/Supplies	0	0	9	9	10	10	38
		7 227	Fixed Costs	0	0	105	111	116	122	454
Current FY 2013 Budget Authority Budget Authority Request for FY 2014	7,337 10,865	Contractual Services	0	0	25	26	27	29	107	
Increase (Decrease)	1 2014	3.528	!T	0	0	9	10	10	11_	41
micrease (Decrease)		3,526	TOTAL	0	0	233	245	257	270	1,006
Milestone Data	Projected	Actual	Full Time Equival	ent Data	1					
Environmental Approvals	04/15/2016		Object			FTE	FY 2014	4 Budget	% of l	Project
Design Start (FY)	01/15/2016		Personal Services			0.0		¯ O		0.0
Design Complete (FY) Construction Start (FY)	05/31/2016 06/30/2016		Non Personal Service	s		0.0		0		0.0

300



## AM0-YY168-LUDLOW-TAYLOR ES MODERNIZATION/RENOVATION

Agency:

DISTRICT OF COLUMBIA PUBLIC SCHOOLS (GA0)

Implementing Agency:

DEPARTMENT OF GENERAL SERVICES (AM0)

Project No:

YY168

Ward:

6

Location:

601 G STREET NE

Facility Name or Identifier: LUDLOW-TAYLOR ES

Status:

In multiple phases

Useful Life of the Project:

Estimated Full Funding Cost:\$18,010,000

### Description:

The Ludlow-Taylor ES Modernization project involves the modernization and renovation of this school using a systemic/phased approach consisting of three phases. Each phase is spaced out over multiple fiscal years. The modernization will include classroom renovations; mechanical, electrical, window, and plumbing replacements; restoration of the exterior; new roofing; other interior improvements; new fixtures, furniture, and equipment; and IT upgrades.

#### Justification:

This project was included in the Master Facilities Plan adopted by Section 4111 of the Fiscal Year 2011 Budget Support Act of 2010. Improved learning environments contribute to student achievement. This project aligns with Sustainable DC Actions: Equity and Diversity 1.1 and Built Environment 3.5.

### **Progress Assessment:**

#### **Related Projects:**

(Donats in Thousand	s <i>)</i>											
	Funding By Phase -	Prior Fur	nding		P	roposed Fu	unding					
Phase	Allotments	Spent	Enc/ID-Adv	Pre-Enc	Balance	FY 2014	FY 2015	FY 2016	FY 2017	FY 2018	FY 2019	6 Yr Total
(04) Construction	11,677	1,028	10,246	74	329	0	0	0	0	6,333	0	6,333
TOTALS	11,677	1,028	10,246	74	329	0	0	0	0	6,333	0	6,333
	Funding By Source .	Prior Fu	nding		Р	roposed F	unding					
Source	Allotments	Spent	Enc/ID-Adv	Pre-Enc	Balance	FY 2014	FY 2015	FY 2016	FY 2017	FY 2018	FY 2019	6 Yr Total
GO Bonds - New (0300)	11,677	1,028	10,246	74	329	. 0	0	0	0	6,333	0	6,333
TOTALS	11 677	1.028	10 246	74	320				0	6 333		6 3 3 3

Additional Appropriation Data	
First Appropriation FY	2012
Original 6-Year Budget Authority	10,915
Budget Authority Thru FY 2013	17,694
FY 2013 Budget Authority Changes	Ċ
Current FY 2013 Budget Authority	17,694
Budget Authority Request for FY 2014	18,010
Increase (Decrease)	316

Milestone Data	Projected	Actua
Environmental Approvals	04/15/2013	
Design Start (FY)	01/02/2013	
Design Complete (FY)	05/31/2013	
Construction Start (FY)	06/30/2013	
Construction Complete (FY) Closeout (FY)	08/31/2021	

Estimated Operat Expenditure (+) or Cost Reduction (-)	FY 2014			FY 2017	FY 2018	FY 2019	6 Year Total
Personnel Services	85	89	94	98	103	108	578
Materials/Supplies	13	13	14	15	15	16	85
Fixed Costs	149	157	165	173	182	191	1,016
Contractual Services	35	37	39	41	43	45	239
IT	13	14	15	15	16	17	91
TOTAL	295	310	326	342	359	377	2,010

Full Time Equivalent Data			
Object	FTE	FY 2014 Budget	% of Project
Personal Services	0.0	_ 0	0.0
Non Personal Services	0.0	0	0.0

## AM0-GM121-MAJOR REPAIRS/MAINTENANCE - DCPS

Agency:

DISTRICT OF COLUMBIA PUBLIC SCHOOLS (GA0)

Implementing Agency:

DEPARTMENT OF GENERAL SERVICES (AM0)

Project No:

GM121

Ward:

Location:

DISTRICT-WIDE

Facility Name or Identifier: VARIOUS

Status:

In multiple phases

Useful Life of the Project:

Estimated Full Funding Cost: \$25,690,000

### Description:

This stabilization project encompasses critical major small capital projects required to ensure that school facilities can operate and support the academic needs of DCPS.

#### Justification:

This project aligns with SustainableDC Actions: Equity and Diversity 1.1 and Built Environment 3.5.

#### **Progress Assessment:**

### **Related Projects:**

	Funding By Phase - Prior Funding				P	roposed Fi	unding					
Phase	Allotments	Spent E	nc/ID-Adv	Pre-Enc	Balance	FY 2014	FY 2015	FY 2016	FY 2017	FY 2018	FY 2019	6 Yr Tota
(04) Construction	15,190	13,810	952	80	347	4,000	3,500	3,000	0	0	0	10,500
TOTALS	15,190	13,810	952	80	347	4,000	3,500	3,000	0	0	0	10,500
F	unding By Source -	Prior Fun	ding		P	roposed Fi	unding					
Source	Allotments	Spent E	nc/ID-Adv	Pre-Enc	Balance	FY 2014	FY 2015	FY 2016	FY 2017	FY 2018	FY 2019	6 Yr Tota
3O Bonds - New (0300)	15,158	13,810	952	80	316	4,000	3,500	3,000	0	0	0	10,500
Pay Go (0301)	32	0	0	0	32	0	0	0	0	0	0	. (
TOTALS	15 190	13.810	952	80	347	4 000	3 500	3 000				10 500

Additional Appropriation Data	
First Appropriation FY	2012
Original 6-Year Budget Authority	30,204
Budget Authority Thru FY 2013	27,970
FY 2013 Budget Authority Changes	0
Current FY 2013 Budget Authority	27,970
Budget Authority Request for FY 2014	25,690
Increase (Decrease)	-2,280

Estimated Operating Impact Summary							
Expenditure (+) or Cost Reduction (-)	FY 2014	FY 2015	FY 2016	FY 2017	FY 2018	FY 2019	6 Yr Total
No estimated operating impact							

Milestone Data	Projected	Actual
Environmental Approvals	<del>,</del>	
Design Start (FY) Design Complete (FY)		
Construction Start (FY)		
Construction Complete (FY)		
Closeout (FY)		

Full Time Equivalent Data			
Object	FŤĖ	FY 2014 Budget	% of Project
Personal Services	0.0	0	0.0
Non Personal Services	0.0	4.000	100.0

## AM0-YY1MX-MALCOLM X MODERNIZATION

Agency:

DISTRICT OF COLUMBIA PUBLIC SCHOOLS (GA0)

Implementing Agency:

DEPARTMENT OF GENERAL SERVICES (AM0)

Project No:

YY1MX

Ward:

Location:

1351 ALABAMA AVENUE SE

Facility Name or Identifier: MALCOLM X

Status:

Developing scope of work

Useful Life of the Project:

Estimated Full Funding Cost: \$16,587,000

### **Description:**

The Malcolm X modernization project involves the modernization and renovation of this school using a systemic/phased approach consisting of three phases. Each phase is spaced out over multiple fiscal years. The modernization will include classroom renovations, mechanical, electrical, window. and plumbing replacements; restoration of the exterior; new roofing; other interior improvements; new fixtures, furniture, and equipment; and IT upgrades.

#### Justification:

This project was included in the Master Facilities Plan adopted by Section 4111 of the Fiscal Year 2011 Budget Support Act of 2010. Improved learning environments contribute to student achievement. This project aligns with Sustainable DC Actions: Equity and Diversity 1.1 and Built Environment 3.5.

### **Progress Assessment:**

### **Related Projects:**

See Proposed FY 2014 thru FY 2019 Schools CIP.

(Dollars in Thousand	S)											
	Funding By Phase -	Prior Fundin	g		Proposed Funding							
Phase	Allotments	Spent Enc	/ID-Adv	Pre-Enc	Balance	FY 2014	FY 2015	FY 2016	FY 2017	FY 2018	FY 2019	6 Yr Total
(04) Construction	0	0	0		0	6,000	. 0	0	0	10,587	0	16,587
TOTALS	0	Ö	0	0	0	6,000	0	0	0	10,587	0	16,587
	Funding By Source -	Prior Fundir	ng		P	roposed Fi	unding					
Source	Allotments	Spent Enc	/ID-Adv	Pre-Enc	Balance	FY 2014	FY 2015	FY 2016	FY 2017	FY 2018	FY 2019	6 Yr Total
GO Bonds - New (0300)	0	0	0		0	6,000	0	0	. 0	10,587	. 0	16,587
TOTALS		0	0	0		6,000		0	0	10 587		16 587

Additional Appropriation Data	
First Appropriation FY	
Original 6-Year Budget Authority	0
Budget Authority Thru FY 2013	0
FY 2013 Budget Authority Changes	0
Current FY 2013 Budget Authority	0
Budget Authority Request for FY 2014	16,587
Increase (Decrease)	16,587

Estimated Operating Impact Summary								
Expenditure (+) or Cost Reduction (-)	FY 2014	FY 2015	FY 2016	FY 2017	FY 2018	FY 2019	6 Yr Total	
No estimated operating impact								

Milestone Data	Projected	Actual
Environmental Approvals	04/15/2014	
Design Start (FY)	01/05/2014	
Design Complete (FY)	05/30/2014	
Construction Start (FY)	06/30/2014	
Construction Complete (FY) Closeout (FY)	08/31/2015	

Full Time Equivalent Data			
Object	FTE	FY 2014 Budget	% of Project
Personal Services	0.0	0	0.0
Non Personal Services	0.0	6,000	100.0

## AM0-YY169-MANN ES MODERNIZATION/RENOVATION

Agency: DISTRICT OF COLUMBIA PUBLIC SCHOOLS (GA0)

Implementing Agency: DEPARTMENT OF GENERAL SERVICES (AM0)

Project No: YY169
Ward: 3

**Location:** 4430 NEWARK STREET NW

Facility Name or Identifier: MANN ES

Status: In multiple phases

Useful Life of the Project: 30

Estimated Full Funding Cost:\$32,236,000

#### Description:

The Mann ES Modernization project involves the modernization and renovation of this school using a systemic/phased approach consisting of more than 1 phase. Each phase is spaced out over multiple fiscal years. The modernization will include an addition, classroom renovations, mechanical, electrical, window and plumbing replacements; restoration of the exterior; new roofing; other interior improvements; new fixtures, furniture, and equipment; and IT upgrades.

#### Justification:

This project was included in the Master Facilities Plan adopted by Section 4111 of the Fiscal Year 2011 Budget Support Act of 2010. Improved learning environments contribute to student achievement. This project aligns with Sustainable DC Actions: Equity and Diversity 1.1 and Built Environment 3.5.

### **Progress Assessment:**

### **Related Projects:**

(Dollars in Thousand	s)											
	Funding By Phase -	Prior Fun	ding		9	roposed Fi	unding					
Phase	Allotments	Spent	Enc/ID-Adv	Pre-Enc	Balance	FY 2014	FY 2015	FY 2016	FY 2017	FY 2018	FY 2019	6 Yr Total
(04) Construction	10,216	1,776	8,221	208	11	22,020	0	0	0	0	0	22,020
TOTALS	10,216	1,776	8,221	208	11	22,020	0	. 0	0	0	0	22,020
	Funding By Source -	Prior Fur	nding		F	roposed Fi	unding					
Source	Allotments	Spent 1	Enc/ID-Adv	Pre-Enc	Balance	FY 2014	FY 2015	FY 2016	FY 2017	FY 2018	FY 2019	6 Yr Total
GO Bonds - New (0300)	10,216	1,776	8,221	208	11	22,020	0_	0	0	0	0	22,020
TOTALS	10,216	1,776	8,221	208	11	22,020	0	0	0	0	0	22,020

Additional Appropriation Data	
First Appropriation FY	2012
Original 6-Year Budget Authority	13,835
Budget Authority Thru FY 2013	13,368
FY 2013 Budget Authority Changes	0
Current FY 2013 Budget Authority	13,368
Budget Authority Request for FY 2014	32,236
Increase (Decrease)	18,868

Milestone Data	Projected	Actual
Environmental Approvals	04/15/2013	
Design Start (FY)	01/02/2013	
Design Complete (FY)	05/31/2013	
Construction Start (FY)	06/30/2013	
Construction Complete (FY)	08/31/2015	
Closeout (FY)		

Estimated Operat	ing Imp	act Sum	nary				
Expenditure (+) or Cost Reduction (-)	FY 2014	FY 2015	FY 2016	FY 2017	FY 2018	FY 2019	6 Year Total
Personnel Services	0	170	178	187	197	207	939
Materials/Supplies	0	15	16	17	18	19	85
Fixed Costs	0	183	192	202	212	223	1,012
Contractual Services	0	43	45	47	50	52	238
<u> </u>	0	16	17	_18	19	20	91
TOTAL	0	428	449	472	495	520	2,365

Full Time Equivalent Data			
Object	FTE	FY 2014 Budget	% of Project
Personal Services	0.0	¯ O	0.0
Non Personal Services	0.0	22.020	100.0

# AM0-YY1MR-MARIE REED ES MODERNIZATION/RENOVATION

Agency:

DISTRICT OF COLUMBIA PUBLIC SCHOOLS (GA0)

Implementing Agency:

DEPARTMENT OF GENERAL SERVICES (AM0)

Project No:

YY1MR

Ward:

Location:

2154 CHAMPLAIN STREET NW

Facility Name or Identifier: MARIE REED ES

Status:

Developing scope of work

Useful Life of the Project:

Estimated Full Funding Cost: \$37,600,000

### **Description:**

The Marie Reed ES Modernization project involves the modernization and renovation of this school using a systemic/phased approach consisting of three phases. Each phase is spaced out over multiple fiscal years. The modernization will include classroom renovations/reconfigurations, mechanical, electrical, window and plumbing replacements; restoration of the exterior; new roofing; other interior improvements; new fixtures, furniture, and equipment; and IT upgrades.

#### Justification:

This project was included in the Master Facilities Plan adopted by Section 4111 of the Fiscal Year 2011 Budget Support Act of 2010. Improved learning environments contribute to student achievement. This project aligns with Sustainable DC Actions: Equity and Diversity 1.1 and Built Environment 3.5.

#### **Progress Assessment:**

This is a new project.

#### **Related Projects:**

(Dollars in I nousand	IS)											
	Funding By Phase	- Prior Funding	9		ĮΡ	roposed Fi	unding					
Phase	Allotments	Spent Enc/	D-Adv	Pre-Enc	Balance	FY 2014	FY 2015	FY 2016	FY 2017	FY 2018	FY 2019	6 Yr Total
(04) Construction	0	0	0	0	0	0	16,951	20,604	0	0	0	37,555
TOTALS	0	0	0	0	0	0	16,951	20,604	0	0	0	37,555
	Funding By Source	- Prior Fundin	g		P	roposed Fi	unding					
Source	Allotments	Spent Enc/	ID-Adv	Pre-Enc	Balance	FY 2014	FY 2015	FY 2016	FY 2017	FY 2018	FY 2019	6 Yr Total
GO Bonds - New (0300)	0	0	0	0	0	0	16,951	20,604	0	0_	0	37,555
TOTALS	0	0	0	0	0	0	16.951	20.604	0	0	0	37.555

Additional Appropriation Data	
First Appropriation FY	
Original 6-Year Budget Authority	0
Budget Authority Thru FY 2013	0
FY 2013 Budget Authority Changes	0
Current FY 2013 Budget Authority	0
Budget Authority Request for FY 2014	37,555
Increase (Decrease)	37,555

Milestone Data	Projected	Actual
Environmental Approvals	04/15/2015	
Design Start (FY)	01/05/2015	
Design Complete (FY)	05/31/2015	
Construction Start (FY)	06/30/2015	
Construction Complete (FY)	08/31/2016	
Closeout (FY)		

Expenditure (+) or Cost Reduction (-)	FY 2014	FY 2015	FY 2016	FY 2017	FY 2018	FY 2019	6 Year Tota
Personnel Services	0	170	178	187	197	207	939
Materials/Supplies	0	41	43	45	47	49	225
Fixed Costs	0	484	509	534	561	589	2,677
Contractual Services	0	114	120	126	132	138	629
IT .	0	43	46	48	50	53	240
TOTAL	0	852	895	940	987	1,036	4,710

Full Time Equivalent Data			
Object	FTE	FY 2014 Budget	% of Project
Personal Services	0.0	0	0.0
Non Personal Services	0.0	0	0.0

## AM0-PK337-MARTIN LUTHER KING ES MODERNIZATION

**Agency:** DISTRICT OF COLUMBIA PUBLIC SCHOOLS (GA0)

Implementing Agency: DEPARTMENT OF GENERAL SERVICES (AM0)

Project No: PK337
Ward: 8

**Location:** 3200 6TH STREET SE

Facility Name or Identifier: MARTIN LUTHER KING ES

Status: In multiple phases

Useful Life of the Project: 30

Estimated Full Funding Cost:\$14,516,000

### Description:

The Martin Luther King ES Modernization project involves the modernization and renovation of this school using a systemic/phased approach consisting of three phases. Each phase is spaced out over multiple fiscal years. The modernization will include classroom renovations; mechanical, electrical, window, and plumbing replacements; restoration of the exterior; new roofing; other interior improvements; new fixtures, furniture, and equipment; and IT upgrades.

#### Justification:

This project was included in the Master Facilities Plan adopted by Section 4111 of the Fiscal Year 2011 Budget Support Act of 2010. Improved learning environments contribute to student achievement. This project aligns with Sustainable DC Actions: Equity and Diversity 1.1 and Built Environment 3.5.

### **Progress Assessment:**

### **Related Projects:**

(Donais in Thousand	<i>a)</i>											
	Funding By Phase	- Prior Fu	nding		P	roposed Fi	unding					
Phase	Allotments	Spent	Enc/ID-Adv	Pre-Enc	Balance	FY 2014	FY 2015	FY 2016	FY 2017	FY 2018	FY 2019	6 Yr Total
(04) Construction	840	678	159	0	3	1,500	500	0	4,871	0	6,805	13,676
TOTALS	840	678	159	0	3	1,500	500	0	4,871	0	6,805	13,676
	Funding By Source	- Prior Fu	nding		P	roposed F	unding					
Source	Allotments	Spent	Enc/ID-Adv	Pre-Enc	Balance	FY 2014	FY 2015	FY 2016	FY 2017	FY 2018	FY 2019	6 Yr Total
GO Bonds - New (0300)	840	678	159	0	3	1,500	500	0	4,871	0	6,805	13,676
TOTALS	840	678	159	0	3	1,500	500	0	4,871	0	6,805	13,676

Additional Appropriation Data	
First Appropriation FY	2012
Original 6-Year Budget Authority	5,940
Budget Authority Thru FY 2013	5,711
FY 2013 Budget Authority Changes	0
Current FY 2013 Budget Authority	5,711
Budget Authority Request for FY 2014	14,516
Increase (Decrease)	8.805

Milestone Data	Projected	Actual
Environmental Approvals	04/15/2010	
Design Start (FY)	01/15/2010	
Design Complete (FY)	05/31/2010	
Construction Start (FY)	06/30/2010	
Construction Complete (FY)	08/31/2019	
Closeout (FY)		

Expenditure (+) or Cost Reduction (-)	FY 2014	FY 2015	FY 2016	FY 2017	FY 2018	FY 2019	6 Year Total
Personnel Services	85	89	94	98	103	108	578
Materials/Supplies	21	22	23	24	25	27	141
Fixed Costs	247	260	273	286	301	316	1,683
Contractual Services	58	61	64	67	71	74	396
IT	22	23	24	26	27	28	151
TOTAL	434	455	478	502	527	553	2,949

Full Time Equivalent Data			
Object	FTE	FY 2014 Budget	% of Project
Personal Services	0.0	· 0	0.0
Non Personal Services	0.0	1,500	100.0

## AM0-MR337-MAURY ES MODERNIZATION/RENOVATION

Agency:

DISTRICT OF COLUMBIA PUBLIC SCHOOLS (GA0)

Implementing Agency:

DEPARTMENT OF GENERAL SERVICES (AM0)

Project No:

MR337

Ward:

Location:

1230 - 1240 CONSTITUTION AVENUE NE

Facility Name or Identifier: MAURY ES

Status:

In multiple phases

Useful Life of the Project:

Estimated Full Funding Cost:\$19,456,000

### **Description:**

The Maury ES Modernization project involves the modernization and renovation of this school using a systemic/phased approach consisting of three phases. Each phase is spaced out over multiple fiscal years. The modernization will include classroom renovations; mechanical, electrical, window, and plumbing replacements; restoration of the exterior; new roofing; other interior improvements; new fixtures, furniture, and equipment; and IT upgrades.

### Justification:

This project is included in the Master Facilities Plan adopted by Section 4111 of the Fiscal Year 2011 Budget Support Act of 2010. Improved learning environments contribute to student achievement. This project aligns with Sustainable DC Actions: Equity and Diversity 1.1 and Built Environment 3.5.

### **Progress Assessment:**

### Related Projects:

(Dollars in Thousands)

(Donard III Thousand	#G)											
	Funding By Phase	Prior Fun	ding		P	roposed Fu	unding					
Phase	Allotments	Spent I	Enc/iD-Adv	Pre-Enc	Balance	FY 2014	FY 2015	FY 2016	FY 2017	FY 2018	FY 2019	6 Yr Total
(01) Design	21	21	0	0	0	0	0	0	0	0	0	0
(04) Construction	2,261	761	2	1,383	115	0	0	5,844	11,330	0	. 0	17,174
TOTALS	2,282	782	. 2	1,383	115	0	0	5,844	11,330	0	0	17,174
	Funding By Source	- Prior Fur	nding		P	roposed Fu	unding					
Source	Allotments	Spent I	Enc/ID-Adv	Pre-Enc	Balance	FY 2014	FY 2015	FY 2016	FY 2017	FY 2018	FY 2019	6 Yr Total
GO Bonds - New (0300)	2,282	782	2	1,383	115	0	0	5,844	11,330	0	. 0	17,174
TOTALS	2,282	782	2	1,383	115	0	. 0	5,844	11,330	0	0	17,174

Additional Appropriation Data First Appropriation FY	2012
Original 6-Year Budget Authority	8,882
Budget Authority Thru FY 2013	9,568
FY 2013 Budget Authority Changes	0
Current FY 2013 Budget Authority	9,568
Budget Authority Request for FY 2014	19,456
Increase (Decrease)	9,888

Milestone Data	Projected	Actual
Environmental Approvals	04/15/2011	
Design Start (FY)	01/15/2011	
Design Complete (FY)	05/31/2011	
Construction Start (FY)	06/30/2011	
Construction Complete (FY) Closeout (FY)	08/31/2017	

Expenditure (+) or Cost Reduction (-)	FY 2014	FY 2015	FY 2016	FY 2017	FY 2018	FY 2019	6 Year Total
Personnel Services	85	89	94	98	103	108	578
Materials/Supplies	17	18	18	19	20	21	114
Fixed Costs	199	209	219	230	242	254	1,353
Contractual Services	47	49	52	54	57	60	318
IT	18	19	20	21	22	23	121
TOTAL	365	383	403	423	444	466	2,484

Full Time Equivalent Data			
Object	FTE	FY 2014 Budget	% of Project
Personal Services	0.0	0	0.0
Non Personal Services	0.0	0	0.0

### AM0-YY190-MURCH ES RENOVATION/MODERNIZATION

DISTRICT OF COLUMBIA PUBLIC SCHOOLS (GA0) Agency:

DEPARTMENT OF GENERAL SERVICES (AM0) Implementing Agency:

Project No: YY190 Ward:

4820 36TH STREET NW Location:

Facility Name or Identifier: MURCH ES Status: In multiple phases

Useful Life of the Project:

Estimated Full Funding Cost:\$32,600,000

### **Description:**

The Murch ES Modernization project involves the modernization and renovation of this school using a systemic/phased approach consisting of three phases. Each phase is spaced out over multiple fiscal years. The modernization will include classroom renovations; mechanical, electrical, window. and plumbing replacements; restoration of the exterior; new roofing; other interior improvements; new fixtures, furniture, and equipment; and IT upgrades.

### Justification:

This project was included in the Master Facilities Plan adopted by Section 4111 of the Fiscal Year 2011 Budget Support Act of 2010. Improved learning environments contribute to student achievement. This project aligns with Sustainable DC Actions: Equity and Diversity 1.1 and Built Environment 3.5.

### Progress Assessment:

### **Related Projects:**

Closeout (FY)

(Dollars in Thousand	S)											
	Funding By Phase	Prior Fundin	ıg		F	roposed F	unding					
Phase	Allotments	Spent Enc	/ID-Adv	Pre-Enc	Balance	FY 2014	FY 2015	FY 2016	FY 2017	FY 2018	FY 2019	6 Yr Total
(04) Construction	00	0	0	0	0	0	3,062	17,351	12,168	0	0	32,581
TOTALS	0	0	0	0	0	0_	3,062	17,351	12,168	0	0	32,581
	Funding By Source	- Prior Fundir	ng		F	roposed F	unding					
Source	Allotments	Spent Enc	/ID-Adv	Pre-Enc	Balance	FY 2014	FY 2015	FY 2016	FY 2017	FY 2018	FY 2019	6 Yr Total
GO Bonds - New (0300)	0	0	0	0	0	0	3,062	17,351	12,168	0	. 0	32,581
TOTALS	- 0	0		0	0	0	3.062	17 351	12 168	0		32 581

Additional Appropriatio	n Data		Estimated Operat	ing Imp	act Sum	mary		
First Appropriation FY Original 6-Year Budget Author Budget Authority Thru FY 201: FY 2013 Budget Authority Cha Current FY 2013 Budget Autho Budget Authority Request for F Increase (Decrease)	ity 3 inges prity	2012 13,412 16,114 0 16,114 32,581 16,467	Expenditure (+) or Cost Reduction (-) Personnel Services Materials/Supplies Fixed Costs Contractual Services IT	FY 2014 0 0 0 0 0	FY 2015 0 0 0 0	FY 2016 0 0 0 0 0	FY 2017 85 14 166 39 15	
increase (Decrease)		10,407	TOTAL	0	0	0	319	
Milestone Data	Projected	Actual	Full Time Equiva	lent Data				

Milestone Data	Projected	Actual	Full Time Equivalent Data			
Environmental Approvals	04/15/2015		Object	FTE	FY 2014 Budget	% of Project
Design Start (FY)	01/05/2015		Personal Services	0.0	_ 0	0.0
Design Complete (FY)	05/31/2015		Non Personal Services	0.0	0	0.0
Construction Start (FY)	06/30/2015					
Construction Complete (FY)	08/31/2017					

### AM0-YY150-NALLE ES MODERNIZATION/RENOVATION

Agency: DISTRICT OF COLUMBIA PUBLIC SCHOOLS (GA0)

Implementing Agency: DEPARTMENT OF GENERAL SERVICES (AM0)

Project No: YY150
Ward: 7

**Location:** 245 50TH STREET SE

Facility Name or Identifier: NALLE ES

Status: In multiple phases

**Useful Life of the Project:** 30

Estimated Full Funding Cost:\$20,721,000

#### Description:

The Nalle ES Modernization project involves the modernization and renovation of this school using a systemic/phased approach consisting of three phases. Each phase is spaced out over multiple fiscal years. The modernization will include classroom renovations; mechanical, electrical, window, and plumbing replacements; restoration of the exterior; new roofing; other interior improvements; new fixtures, furniture, and equipment; and IT upgrades.

#### Justification:

This project is included in the Master Facilities Plan adopted by Section 4111 of the Fiscal Year 2011 Budget Support Act of 2010. Improved learning environments contribute to student achievement. This project aligns with SustainableDC Actions: Equity and Diversity 1.1 and Built Environment 3.5.

### **Progress Assessment:**

### **Related Projects:**

(Dollars in Thousands)

	Funding By Phase -	Prior Fu	nding		P	roposed Fi	unding					
Phase	Allotments	Spent	Enc/ID-Adv	Pre-Enc	Balance	FY 2014	FY 2015	FY 2016	FY 2017	FY 2018	FY 2019	6 Yr Total
(04) Construction	11,649	11,070	219	260	99	0	0	0	0	9,072	0	9,072
TOTALS	11,649	11,070	219	260	99	0	0	0	0	9,072	0	9,072
	Funding By Source -	Prior Fu	inding		Р	roposed Fu	unding					
Source	Allotments	Spent	Enc/ID-Adv	Pre-Enc	Balance	FY 2014	FY 2015	FY 2016	FY 2017	FY 2018	FY 2019	6 Yr Total
GO Bonds - New (0300)	11,607	11,051	219	260	76	0	0	0	0	9.072	0	9,072
Pay Go (0301)	42	19	0	0	23	0	0	0	0	0	0	. 0
TOTALS	11,649	11,070	219	260	99	. 0	0	0	0	9,072	0	9,072

Additional Appropriatio	n Data		Estimated Operat	ting Imp	act Sum	mary				
First Appropriation FY Original 6-Year Budget Author	itv	2012 19,749	Expenditure (+) or Cost Reduction (-)	FY 2014	FY 2015	FY 2016	FY 2017	FY 2018	FY 2019	6 Year Total
Budget Authority Thru FY 2013	3	19,349	Personnel Services	85	89	94	98	103	108	578
FY 2013 Budget Authority Cha	anges		Materials/Supplies	16	17	17	18	19	20	107
Reprogrammings YTD for F		800	Fixed Costs	187	197	207	217	228	239	1.274
Current FY 2013 Budget Author	ority	20,149	Contractual Services	44	46	49	51	54	56	300
Budget Authority Request for F	FY 2014	20,721	ΙΤ	17	18	18	19	20	21	114
Increase (Decrease)		572	TOTAL	349	366	385	404	424	445	2,373
Milestone Data	Projected	Actual	Full Time Equiva	lent Data	1					
Environmental Approvals	04/15/2011		Object			FTE	FY 201	4 Budget	% of	Project

 Milestone Data
 Projected
 Actual
 Full Time Equivalent Data

 Environmental Approvals
 04/15/2011
 Object
 FTE
 FY 2014 Budget
 % of Project

 Design Start (FY)
 01/05/2011
 Personal Services
 0.0
 0
 0
 0.0

 Design Complete (FY)
 05/31/2011
 Non Personal Services
 0.0
 0
 0
 0.0

 Construction Start (FY)
 06/30/2011
 Non Personal Services
 0.0
 0
 0
 0.0

## AM0-YY170-ORR ES MODERNIZATION/RENOVATION

Agency:

DISTRICT OF COLUMBIA PUBLIC SCHOOLS (GA0)

Implementing Agency:

DEPARTMENT OF GENERAL SERVICES (AM0)

Project No:

YY170

Ward:

8

Location:

2201 PROUT STREET SE

Facility Name or Identifier: ORR ES

Status:

In multiple phases

Useful Life of the Project:

30

Estimated Full Funding Cost: \$20,616,000

### Description:

The Orr ES Modernization project involves the modernization and renovation of this school using a systemic/phased approach consisting of three phases. Each phase is spaced out over multiple fiscal years. The modernization will include classroom renovations; mechanical, electrical, window, and plumbing replacements; restoration of the exterior; new roofing; other interior improvements; new fixtures, furniture, and equipment; and IT upgrades.

### Justification:

This project was included in the Master Facilities Plan adopted by Section 4111 of the Fiscal Year 2011 Budget Support Act of 2010. Improved learning environments contribute to student achievement. This project aligns with Sustainable DC Actions: Equity and Diversity 1.1 and Built Environment 3.5.

### Progress Assessment:

### Related Projects:

(Dollars in Thousands)												
	Funding By Phase -	Prior Fundin	g		P	roposed Fi	inding					
Phase	Allotments	Spent Enc	/ID-Adv	Pre-Enc	Balance	FY 2014	FY 2015	FY 2016	FY 2017	FY 2018	FY 2019	6 Yr Total
(04) Construction	0	0	0	0	0	14,807	0	0	. 0	0_	5,809	20,616
TOTALS	0	0	0		0	14,807	0	0	0	0	5,809	20,616
	Funding By Source -	Prior Fundir	ng		Р	roposed Fu	inding	-				
Source	Allotments	Spent Enc	/ID-Adv	Pre-Enc	Balance	FY 2014	FY 2015	FY 2016	FY 2017	FY 2018	FY 2019	6 Yr Total
GO Bonds - New (0300)	0	0	0	0	0	14,807	0		0	0_	5,809	20,616
TOTALS		0	0	0		14.807	0			Ö	5 809	20.616

Additional Appropriation Data	
First Appropriation FY	2012
Original 6-Year Budget Authority	11,106
Budget Authority Thru FY 2013	5,539
FY 2013 Budget Authority Changes	0
Current FY 2013 Budget Authority	5,539
Budget Authority Request for FY 2014	20,616
Increase (Decrease)	15,077

Milestone Data	Projected	Actua
Environmental Approvals	04/15/2013	
Design Start (FY)	01/02/2013	
Design Complete (FY)	05/31/2013	
Construction Start (FY)	06/30/2013	
Construction Complete (FY) Closeout (FY)	08/31/2022	

Expenditure (+) or Cost Reduction (-)	FY 2014	FY 2015	FY 2016	FY 2017	FY 2018	FY 2019	6 Year Tota
Personnel Services	85	89	94	98	103	108	578
Materials/Supplies	14	15	16	16	17	18	97
Fixed Costs	169	178	187	196	206	216	1,153
Contractual Services	40	42	44	46	48	51	271
fΤ	15	16	17	18	18	19	103
TOTAL	324	340	357	375	394	413	2,202

Full Time Equivalent Data			
Object	FTE	FY 2014 Budget	% of Project
Personal Services	0.0	0	0.0
Non Personal Services	0.0	14,807	100.0

## AM0-YY191-PAYNE ES RENOVATION/MODERNIZATION

Agency:

DISTRICT OF COLUMBIA PUBLIC SCHOOLS (GA0)

Implementing Agency:

DEPARTMENT OF GENERAL SERVICES (AM0)

Project No:

YY191

Ward:

6

Location:

1445 C STREET SE

Facility Name or Identifier: PAYNE ES

Status:

In multiple phases

Useful Life of the Project:

30

Estimated Full Funding Cost:\$12,530,000

### **Description:**

The Payne ES Modernization project involves the modernization and renovation of this school using a systemic/phased approach consisting of three phases. Each phase is spaced out over multiple fiscal years. The modernization will include classroom renovations; mechanical, electrical, window, and plumbing replacements; restoration of the exterior; new roofing; other interior improvements; new fixtures, furniture, and equipment; and IT upgrades.

### Justification:

This project was included in the Master Facilities Plan adopted by Section 4111 of the Fiscal Year 2011 Budget Support Act of 2010. Improved learning environments contribute to student achievement. This project aligns with Sustainable DC Actions: Equity and Diversity 1.1 and Built Environment 3.5.

#### **Progress Assessment:**

### Related Projects:

(Dollars in I nousands)												
	Funding By Phase - I	Prior Funding	1		P	roposed Fu	inding					
Phase	Allotments	Spent Enc/l	D-Adv	Pre-Enc	Balance	FY 2014	FY 2015	FY 2016	FY 2017	FY 2018	FY 2019	6 Yr Total
(04) Construction	0	0	0	0	0	6,302	0	0	0	6,228	0	12,530
TOTALS	0	0	0	0	0	6,302	. 0	0	0	6,228	0	12,530
	Funding By Source -	Prior Funding	g		Р	roposed Fi	unding					
Source	Allotments	Spent Enc/l	D-Adv	Pre-Enc	Balance	FY 2014	FY 2015	FY 2016	FY 2017	FY 2018	FY 2019	6 Yr Total
GO Bonds - New (0300)	0	0	0	0	0	6,302	0	0	0	6,228	0_	12,530
TOTALS		0	0	0		6.302	0	0		6 228	0	12 530

Additional Appropriation Data	
First Appropriation FY	2012
Original 6-Year Budget Authority	7,400
Budget Authority Thru FY 2013	7,092
FY 2013 Budget Authority Changes	0
Current FY 2013 Budget Authority	7,092
Budget Authority Request for FY 2014	12,530
Increase (Decrease)	5,438

Milestone Data	Projected	Actual
Environmental Approvals	04/15/2014	
Design Start (FY)	01/05/2014	
Design Complete (FY)	05/31/2014	
Construction Start (FY)	06/30/2014	
Construction Complete (FY) Closeout (FY)	08/31/2021	

Personnel Services Materials/Supplies	85 16	89 16	94 17	98 18	103 19	108 20	578 107
Fixed Costs	187	196	206	217	227	239	1,273
Contractual Services	44	46	49	51	53	56	299
IT	17	18	18	19	20	21_	. 114
TOTAL	349	366	384	404	424	445	2,37

Full Time Equivalent Data			
Object	FTE	FY 2014 Budget	% of Project
Personal Services	0.0	0	0.0
Non Personal Services	0.0	6,302	100.0



## AM0-YY151-PEABODY ES RENOVATION/MODERNIZATION

Agency:

DISTRICT OF COLUMBIA PUBLIC SCHOOLS (GA0)

Implementing Agency:

DEPARTMENT OF GENERAL SERVICES (AM0)

Project No:

YY151

Ward:

6

Location:

425 C STREET NE

Facility Name or Identifier: PEABODY ES

Status:

In multiple phases

Useful Life of the Project:

Estimated Full Funding Cost:\$10,145,000

#### **Description:**

The Peabody ES Modernization project involves the modernization and renovation of this school using a systemic/phased approach consisting of three phases. Each phase is spaced out over multiple fiscal years. The modernization will include classroom renovations; mechanical, electrical, window, and plumbing replacements; restoration of the exterior; new roofing; other interior improvements; new fixtures, furniture, and equipment; and IT upgrades.

### Justification:

This project was included in the Master Facilities Plan adopted by Section 4111 of the Fiscal Year 2011 Budget Support Act of 2010. Improved learning environments contribute to student achievement. This project aligns with Sustainable DC Actions: Equity and Diversity 1.1 and Built Environment 3.5.

#### **Progress Assessment:**

### **Related Projects:**

	3)											
Funding By Phase - Prior Funding				Proposed Funding								
Phase	Allotments	Spent E	nc/ID-Adv	Pre-Enc	Balance	FY 2014	FY 2015	FY 2016	FY 2017	FY 2018	FY 2019	6 Yr Total
(04) Construction	7,241	602	6,321	130	189	0	0	. 0	0	3,033	0	3,033
TOTALS	7,241	602	6,321	130	189	0	0	0	0	3,033	0	3,033
	Funding By Source -	Prior Fun	ding		Р	roposed Fu	unding					
Source	Allotments	Spent E	nc/ID-Adv	Pre-Enc	Balance	FY 2014	FY 2015	FY 2016	FY 2017	FY 2018	FY 2019	6 Yr Total
GO Bonds - New (0300)	7,241	602	6,321	130	189	0	0	_ 0	_ 0	3,033	0	3,033
TOTALS	7.241	602	6.321	130	189	0	0	0	0	3.033	0	3 033

Additional Appropriation Data First Appropriation FY	2012
Original 6-Year Budget Authority	3.000
Budget Authority Thru FY 2013	10.106
FY 2013 Budget Authority Changes	10,100
Current FY 2013 Budget Authority	10.106
Budget Authority Request for FY 2014	10,274
increase (Decrease)	168

Milestone Data	Projected	Actual
Environmental Approvals	04/15/2018	
Design Start (FY)	01/05/2018	
Design Complete (FY)	05/31/2018	
Construction Start (FY)	06/30/2018	
Construction Complete (FY) Closeout (FY)	08/31/2021	

Estimated Operating Impact Summary										
Expenditure (+) or Cost Reduction (-)	FY 2014	FY 2015	FY 2016	FY 2017	FY 2018	FY 2019	6 Year Total			
Personnel Services	0	0	0	0	85	89	174			
Materials/Supplies	0	0	0	0	7	7	15			
Fixed Costs	0	0	0	0	84	89	173			
Contractual Services	0	0	0	0	20	21	41			
IT	. 0	. 0	. 0	0	8	8	15			
TOTAL	0	0	0	0	204	214	418			

Full Time Equivalent Data			
Object	FTE	FY 2014 Budget	% of Project
Personal Services	0.0	0	0.0
Non Personal Services	0.0	0	0.0



## AM0-YY192-PLUMMER ES RENOVATION/MODERNIZATION

Agency:

DISTRICT OF COLUMBIA PUBLIC SCHOOLS (GA0)

Implementing Agency:

DEPARTMENT OF GENERAL SERVICES (AM0)

Project No:

YY192

Ward:

7

Location:

**4601 TEXAS AVENUE SE** 

Facility Name or Identifier: PLUMMER ES

Status:

In multiple phases

Useful Life of the Project:

Estimated Full Funding Cost:\$15,583,000

#### **Description:**

The Plummer ES Modernization project involves the modernization and renovation of this school using a systemic/phased approach consisting of three phases. Each phase is spaced out over multiple fiscal years. The modernization will include classroom renovations; mechanical, electrical, window, and plumbing replacements; restoration of the exterior; new roofing; other interior improvements; new fixtures, furniture, and equipment; and IT upgrades.

#### Justification:

This project was included in the Master Facilities Plan adopted by Section 4111 of the Fiscal Year 2011 Budget Support Act of 2010. Improved learning environments contribute to student achievement. This project aligns with Sustainable DC Actions: Equity and Diversity 1.1 and Built Environment 3.5.

#### **Progress Assessment:**

### **Related Projects:**

3)												
Funding By Ph	nase -	Prior Funding	)			roposed Fu	unding					
Allotm	ents	Spent Enc/	D-Adv	Pre-Enc	Balance	FY 2014	FY 2015	FY 2016	FY 2017	FY 2018	FY 2019	6 Yr Total
	0	0	0	0		9,453	0	_ 0	0	6,130	0_	15,583
	_ 0	0	0	0	0	9,453	0	0	0	6,130	0	15,583
Funding By So	urce -	Prior Fundin	g		F	roposed Fi	unding					
Allotm	ents	Spent Enc/	D-Adv	Pre-Enc	Balance	FY 2014	FY 2015	FY 2016	FY 2017	FY 2018	FY 2019	6 Yr Total
	_0_	0	0	0	0	9,453	0	0	0	6,130	0_	15,583
		0		0	0	9.453	- 0	0	0	6 130		15,583
	Allotm Funding By So	Funding By Phase - Allotments 0 0	Funding By Phase - Prior Funding Allotments Spent Ene/ 0 0 0 0 0 Funding By Source - Prior Fundin	Funding By Phase - Prior Funding  Allotments Spent Enc/ID-Adv 0 0 0 0 0 Funding By Source - Prior Funding	Funding By Phase - Prior Funding   Allotments   Spent Enc/ID-Adv   O	Funding By Phase - Prior Funding   Pre-Enc   Balance   FY 2014   FY 2015   FY 2016   FY 2017   FY 2018	Funding By Phase - Prior Funding  Allotments					

First Appropriation FY	2012
Original 6-Year Budget Authority	10,900
Budget Authority Thru FY 2013	10,471
FY 2013 Budget Authority Changes	0
Current FY 2013 Budget Authority	10,471
Budget Authority Request for FY 2014	15,583
Increase (Decrease)	5.112

Milestone Data	Projected	Actua
Environmental Approvals	04/15/2014	
Design Start (FY)	01/05/2014	
Design Complete (FY)	05/31/2014	
Construction Start (FY)	06/30/2014	
Construction Complete (FY) Closeout (FY)	08/31/2021	

Expenditure (+) or Cost Reduction (-)	FY 2014	FY 2015	FY 2016	FY 2017	FY 2018	FY 2019	6 Year Total
Personnel Services	85	89	94	98	103	108	578
Materials/Supplies	13	14	14	15	16	17	89
Fixed Costs	155	163	171	179	188	198	1,054
Contractual Services	36	38	40	42	44	47	248
IT	14	15	15	16	17	18	94
TOTAL	303	318	334	351	369	387	2,063

Full Time Equivalent Data	_		
Object	FTE	FY 2014 Budget	% of Project
Personal Services	0.0	Ō	0.0
Non Personal Services	0.0	9,453	100.0



### AM0-YY152-POWELL ES RENOVATION/MODERNIZATION

Agency:

DISTRICT OF COLUMBIA PUBLIC SCHOOLS (GA0)

Implementing Agency:

DEPARTMENT OF GENERAL SERVICES (AM0)

Project No:

YY152

Ward:

4

Location:

1350 UPSHUR STREET NW

Facility Name or Identifier: POWELL ES

Status:

In multiple phases

Useful Life of the Project:

30

Estimated Full Funding Cost:\$14,600,000

#### **Description:**

The Powell ES Modernization project involves the modernization and renovation of this school using a systemic/phased approach consisting of more than 1 phase. Each phase is spaced out over multiple fiscal years. The modernization will include an addition, classroom renovations, mechanical, electrical, window replacements and plumbing replacement; restoration of the exterior; new roofing; other interior improvements; new fixtures, furniture, and equipment; and IT upgrades.

This project was included in the Master Facilities Plan adopted by Section 4111 of the Fiscal Year 2011 Budget Support Act of 2010. Improved learning environments contribute to student achievement. This project aligns with Sustainable DC Actions: Equity and Diversity 1.1 and Built Environment 3.5.

### **Progress Assessment:**

## Related Projects:

(Dollars in Thousand	is)											
	Funding By Phase -	Prior Func	ling		P	roposed Fi	unding					
Phase	Allotments	Spent E	nc/ID-Adv	Pre-Enc	Balance	FY 2014	FY 2015	FY 2016	FY 2017	FY 2018	FY 2019	6 Yr Total
(04) Construction	7,844	1,201	6,446	0	197	0	6,753	0	. 0	0	0	6,753
TOTALS	7,844	1,201	6,446	0	197	0	6,753	0	0	0	0	6,753
	Funding By Source -	Prior Fun	ding		P	roposed Fi	unding					
Source	Allotments	Spent E	nc/ID-Adv	Pre-Enc	Balance	FY 2014	FY 2015	FY 2016	FY 2017	FY 2018	FY 2019	6 Yr Total
GO Bonds - New (0300)	7,844	1,201	6 <u>,44</u> 6	<u> </u>	197	0	6,753	0	<u> 0</u>	0	0	6,753
TOTALS	7.844	1.201	6 446	0	197		6.753	- 0	0	0		6.753

Additional Appropriation Data	
First Appropriation FY	2012
Original 6-Year Budget Authority	12,450
Budget Authority Thru FY 2013	11,473
FY 2013 Budget Authority Changes	0
Current FY 2013 Budget Authority	11,473
Budget Authority Request for FY 2014	14,597
Increase (Decrease)	3,124

Milestone Data	Projected	Actua
Environmental Approvals	04/15/2013	
Design Start (FY)	01/05/2013	
Design Complete (FY)	05/31/2013	
Construction Start (FY)	06/30/2013	
Construction Complete (FY)	08/31/2015	
Closeout (FY)		

Estimated Operating Impact Summary										
Expenditure (+) or Cost Reduction (-)	FY 2014	FY 2015	FY 2016	FY 2017	FY 2018	FY 2019	6 Year Total			
Personnel Services	0	170	178	187	197	207	939			
Materials/Supplies	0	11	11	12	13	13	60			
Fixed Costs	0	129	136	143	150	157	715			
Contractual Services	0	30	32	34	35	37	168			
IT	0	12	12	13	13	14	64			
TOTAL	0	352	370	388	408	428	1,946			

Full Time Equivalent Data			
Object	FTE	FY 2014 Budget	% of Project
Personal Services	0.0	0	0.0
Non Personal Services	0.0	0	0.0



## AM0-GM308-PROJECT MANAGEMENT/PROF. FEES - DCPS

Agency:

DISTRICT OF COLUMBIA PUBLIC SCHOOLS (GA0)

Implementing Agency:

DEPARTMENT OF GENERAL SERVICES (AM0)

Project No:

GM308

Ward:

Location:

DISTRICT-WIDE

Facility Name or Identifier: VARIOUS

Status:

Ongoing Subprojects

Useful Life of the Project:

Estimated Full Funding Cost:\$4,356,000

**Description:** 

Project Management / Prof. Fees

Justification:

**Progress Assessment:** 

Related Projects:

(	<del></del>											
	Funding By Phase -	Prior Fundi	ng		P	roposed Fr	unding					
Phase	Alfotments	Spent En	c/ID-Adv	Pre-Enc	Balance	FY 2014	FY 2015	FY 2016	FY 2017	FY 2018	FY 2019	6 Yr Total
(03) Project Management	477	162	120	12	183	570	933	1,155	633	340	245	3,876
TOTALS	477	162	120	12	183	570	933	1,155	633	340	245	3,876
	Funding By Source -	Prior Fundi	ng		Р	roposed F	unding					
Source	Allotments	Spent En-	c/ID-Adv	Pre-Enc	Balance	FY 2014	FY 2015	FY 2016	FY 2017	FY 2018	FY 2019	6 Yr Total
GO Bonds - New (0300)	477	162	120	12_	183	570	933	1,155	633	340	245	3,876
TOTALS	477	162	120	12	183	570	933	1,155	633	340	245	3,876

Additional Appropriation Data	
First Appropriation FY	2012
Original 6-Year Budget Authority	123
Budget Authority Thru FY 2013	4,108
FY 2013 Budget Authority Changes	C
Current FY 2013 Budget Authority	4,108
Budget Authority Request for FY 2014	4,353
Increase (Decrease)	245

Estimated Operating Impact Summary							
Expenditure (+) or Cost Reduction (-)	FY 2014	FY 2015	FY 2016	FY 2017	FY 2018	FY 2019	6 Yr Total
No estimated operating impact							

Milestone Data	Projected	Actual
Environmental Approvals	'	
Design Start (FY)		
Design Complete (FY)		
Construction Start (FY)		
Construction Complete (FY)		
Closeout (FY)		

Full Time Equivalent Data			
Object	FTE	FY 2014 Budget	% of Project
Personal Services	0.0	Ō	0.0
Non Personal Services	0.0	570	100.0

### AM0-YY193-RAYMOND ES MODERNIZATION/RENOVATION

DISTRICT OF COLUMBIA PUBLIC SCHOOLS (GA0) Agency:

Implementing Agency:

DEPARTMENT OF GENERAL SERVICES (AM0)

**Project No:** 

YY193

Ward:

4

Location:

915 SPRING ROAD NW

Facility Name or Identifier: RAYMOND EC

Status:

In multiple phases

Useful Life of the Project:

Estimated Full Funding Cost:\$16,600,000

#### Description:

The Raymond ES Modernization project involves the modernization and renovation of this school using a systemic/phased approach consisting of three phases. Each phase is spaced out over multiple fiscal years. The modernization will include classroom renovations; mechanical, electrical, window, and plumbing replacements; restoration of the exterior; new roofing; other interior improvements; new fixtures, furniture, and equipment; and IT upgrades.

#### Justification:

This project was included in the Master Facilities Plan adopted by Section 4111 of the Fiscal Year 2011 Budget Support Act of 2010. Improved learning environments contribute to student achievement. This project aligns with Sustainable DC Actions: Equity and Diversity 1.1 and Built Environment 3.5.

#### Progress Assessment:

### **Related Projects:**

(Donars in thousand	w <i>)</i>												
	Funding	By Phase -	Prior Fundin	g		P	roposed Fi	unding					
Phase		Allotments	Spent Enc/	D-Adv	Pre-Enc	Balance	FY 2014	FY 2015	FY 2016	FY 2017	FY 2018	FY 2019	6 Yr Total
(04) Construction		0	_ 0	0	0	0	0	0	9,846	0	0	6,726	16,572
TOTALS		0	0	0	0	0	0	0	9,846	0		6,726	16,572
	Funding I	By Source -	Prior Fundin	g		P	roposed Fi	unding					
Source		Allotments	Spent Enc.	1D-Adv	Pre-Enc	Balance	FY 2014	FY 2015	FY 2016	FY 2017	FY 2018	FY 2019	6 Yr Total
GO Bonds - New (0300)		0	0	0	0	0	_ 0	_ 0	9,846	0	0_	6,726	16,572
TOTALS		0	0		0	0	0	0	9.846	0	0	6.726	16 572

Milestone Data	Projected	Actual		
Environmental Approvals	04/15/2016			
Design Start (FY)	01/05/2016			
Design Complete (FY)	05/31/2016			
Construction Start (FY)	06/30/2016			
Construction Complete (FY)	08/31/2022			
Closeout (EY)				

Estimated Operating Impact Summary							
Expenditure (+) or Cost Reduction (-)	FY 2014	FY 2015	FY 2016	FY 2017	FY 2018	FY 2019	6 Year Total
Personnel Services	0	0	85	89	94	98	366
Materials/Supplies	0	0	14	14	15	16	59
Fixed Costs	0	0	164	173	181	190	708
Contractual Services	0	0	39	41	43	45	167
IT	Ō	0	15	15	16	17	63
TOTAL	0	0	317	332	349	366	1,364

Full Time Equivalent Data			
Object	FTE	FY 2014 Budget	% of Project
Personal Services	0.0	0	0.0
Non Personal Services	0.0	0	0.0



# AM0-YY1RT-RIVER TERRACE SPECIAL EDUCATION CENTER

Agency:

DISTRICT OF COLUMBIA PUBLIC SCHOOLS (GA0)

Implementing Agency:

DEPARTMENT OF GENERAL SERVICES (AM0)

Project No:

YY1RT

Ward:

7

Location:

420 34TH ST. NE

Facility Name or Identifier: RIVER TERRACE ES

Status:

Developing scope of work

Useful Life of the Project:

Estimated Full Funding Cost:\$13,231,000

#### **Description:**

The River Terrace Special Education Center Modernization project involves the modernization and renovation of this school using a systemic/phased approach consisting of three phases. Each phase is spaced out over multiple fiscal years. The modernization will include classroom renovations; mechanical, electrical, window, and plumbing replacements; restoration of the exterior; new roofing; other interior improvements; new fixtures, furniture, and equipment; and IT upgrades.

#### Justification:

This project was included in the Master Facilities Plan adopted by Section 4111 of the Fiscal Year 2011 Budget Support Act of 2010. Improved learning environments contribute to student achievement. This project aligns with Sustainable DC Actions: Equity and Diversity 1.1 and Built Environment 3.5.

#### **Progress Assessment:**

# Related Projects:

(Dollars in Thousand	S)						_		_			
	Funding By Phase -	Prior Funding			P	roposed Fi	unding					
Phase	Alfotments	Spent Enc/ID	-Adv	Pre-Enc	Balance	FY 2014	FY 2015	FY 2016	FY 2017	FY 2018	FY 2019	6 Yr Total
(04) Construction	5,049	0	. 0	0	<u>5,</u> 049	8,182	0	0	0	0	0_	8,182
TOTALS	5,049	0	0	0	5,049	8,182	0	0	0	0	0	8,182
	Funding By Source -	Prior Funding		•	F	roposed F	unding					
Source	Allotments	Spent Enc/ID	-Adv	Pre-Enc	Balance	FY 2014	FY 2015	FY 2016	FY 2017	FY 2018	FY 2019	6 Yr Total
GO Bonds - New (0300)	5,049	0	0	0	5,049	8,182	. 0	0	0	. 0	0_	8,182
TOTALS	5.049	0	_	0	5.049	8.182	0	0	0	0		8.182

Additional Appropriation Data	
First Appropriation FY	2013
Original 6-Year Budget Authority	5,049
Budget Authority Thru FY 2013	5,049
FY 2013 Budget Authority Changes	. 0
Current FY 2013 Budget Authority	5,049
Budget Authority Request for FY 2014	13,231
Increase (Decrease)	8,182

Milestone Data	Projected	Actual
Environmental Approvals	04/15/2014	
Design Start (FY)	01/15/2014	
Design Complete (FY)	05/31/2014	
Construction Start (FY)	06/30/2014	
Construction Complete (FY)	08/31/2014	
Closeout (FY)	09/30/2014	

Expenditure (+) or Cost Reduction (-)	FY 2014	FY 2015	FY 2016	FY 2017	FY 2018	FY 2019	6 Year Total
Personnel Services	85	89	94	98	102	106	574
Materials/Supplies	16	16	17	18	19	20	106
Fixed Costs	187	196	206	215	224	234	1,262
Contractual Services	44	46	48	51	53	55	297
IT	17	18	18	19	20	21	113
TOTAL	348	366	383	401	418	435	2,352

Full Time Equivalent Data		_	*
Object	FTE	FY 2014 Budget	% of Project
Personal Services	0.0	0	0.0
Non Personal Services	0.0	8 182	100.0

# **AM0-GM101-ROOF REPAIRS - DCPS**

Agency:

DISTRICT OF COLUMBIA PUBLIC SCHOOLS (GA0)

Implementing Agency:

DEPARTMENT OF GENERAL SERVICES (AM0)

Project No:

GM101

Ward:

Location:

DISTRICT-WIDE

Facility Name or Identifier: VARIOUS

Status:

In multiple phases

Useful Life of the Project:

10

Estimated Full Funding Cost: \$6,057,000

Description:

This stabilization project encompasses small capital roof projects and roof replacement projects required to protect school facilities from the elements.

Justification

This project aligns with SustainableDC Actions: Equity and Diversity 1.1 and Built Environment 3.5.

#### **Progress Assessment:**

This project is progressing as planned.

# **Related Projects:**

There are no related projects.

	Funding By Phase -	Prior Fu	ndina		P	roposed Fi	ındina					
Phase	Allotments		Enc/ID-Adv	Pre-Enc	Balance	FY 2014	FY 2015	FY 2016	FY 2017	FY 2018	FY 2019	6 Yr Totai
(01) Design	28	. 0	28	0	0	0	0	0	0	0	0	0
(04) Construction	3,139	1,272	172	1,600	95	963	963	963	0	0	0	2,889
TOTALS	3,168	1,272	201	1,600	95	963	963	963	0	. 0	0	2,889
	Funding By Source -	Prior Fu	inding			roposed Fi	unding					
Source	Allotments	Spent	Enc/ID-Adv	Pre-Enc	Balance	FY 2014	FY 2015	FY 2016	FY 2017	FY 2018	FY 2019	6 Yr Total
GO Bonds - New (0300)	3,168	1,272	201	1,600	95	963	963	963	0	0	0	2,889
TOTALS	3,168	1,272	201	1,600	95	963	963	963	0	0	0	2,889

Additional Appropriati	on Data	
First Appropriation FY		2012
Original 6-Year Budget Author	ority	7,205
Budget Authority Thru FY 20	7,983	
FY 2013 Budget Authority Cl	hanges	0
Current FY 2013 Budget Aut		7,983
Budget Authority Request for	r FY 2014	6,057
Increase (Decrease)		-1,926
Milestone Data	Projected	Actual

Estimated Operating Impact Summary							
Expenditure (+) or Cost Reduction (-) No estimated operating impact	FY 2014	FY 2015	FY 2016	FY 2017	FY 2018	FY 2019	6 Yr Totai

WITESTOTIC Data
Environmental Approvals
Design Start (FY)
Design Complete (FY)
Construction Start (FY)
Construction Complete (FY)
Closeout (FY)

Full Time Equivalent Data			
Object	FTE	FY 2014 Budget	% of Project
Personal Services	0.0	0	0.0
Non Personal Services	0.0	963	100.0

#### AM0-NR939-ROOSEVELT HS MODERNIZATION

Agency:

DISTRICT OF COLUMBIA PUBLIC SCHOOLS (GA0)

Implementing Agency:

DEPARTMENT OF GENERAL SERVICES (AM0)

Project No:

NR939

Ward:

Location:

4301 13TH STREET NW

Facility Name or Identifier: ROOSEVELT HS

Status:

In multiple phases

Useful Life of the Project:

Estimated Full Funding Cost: \$106,583,000

**Description:** 

Full modernization of Roosevelt HS consists of designing and constructing a fully renovated high school. The work includes: hazardous material abatement, historical restoration, interior renovation, exterior façade improvements, window and roof replacement, interior improvements, structural modifications, HVAC/Electrical/Plumbing systems replacement, site improvements, FFE, and AV/IT improvements.

This project is included in the Master Facilities Plan adopted by Section 4111 of the Fiscal Year 2011 Budget Support Act of 2010. Improved learning environments contribute to student achievement. This project aligns with Sustainable DC Actions: Equity and Diversity 1.1, Built Environment 3.5, and Food 2.4.

#### **Progress Assessment:**

#### **Related Projects:**

(Dollars in Thousands)

Closeout (FY)

(Donars in Thousand	s)											_
	Funding By Phase -	Prior Fund	ling		P	roposed Fi	unding					
Phase	Allotments	Spent E	nc/ID-Adv	Pre-Enc	Balance	FY 2014	FY 2015	FY 2016	FY 2017	FY 2018	FY 2019	6 Yr Tota
(04) Construction	6,073	326	1,309	1,984	2,453	37,686	61,074	1,750	. 0	0	0	100,510
TOTALS	6,073	326	1,309	1,984	2,453	37,686	61,074	1,750	0	0	0	100,510
	Funding By Source -	Prior Fun	ding		P	roposed Fr	unding					
Source	Allotments	Spent E	nc/ID-Adv	Pre-Enc	Balance	FY 2014	FY 2015	FY 2016	FY 2017	FY 2018	FY 2019	6 Yr Total
GO Bonds - New (0300)		326	1,309	1,984	2,453	37,686	61,074 _	1,7 <u>50</u>	_ 0	00	0	100,510
TOTALS	6,073	326	1,309	1,984	2,453	37,686	61,074	1,750		0	0	100,510

000

FY 2016

178 87

1,038 244

FY 2017

187 91

1,090 256

FY 2018

197 96 1,144

269

37,686

Estimated Operating Impact

Expenditure (+) or Cost Reduction (-)

Personnel Services Materials/Supplies

Fixed Costs

Additional Appropriation Data	
First Appropriation FY	2012
Original 6-Year Budget Authority	63,010
Budget Authority Thru FY 2013	127,471
FY 2013 Budget Authority Changes	0
Current FY 2013 Budget Authority	127,471
Budget Authority Request for FY 2014	106,583
Increase (Decrease)	-20,888

morease (Boorease)		-20,000	TOTAL	0	1,562	1,640	1,722
Milestone Data	Projected	Actual	Full Time Equivalent Da	ata	_		
Environmental Approvals	04/15/2012		Object			FTE	FY 2014
Design Start (FY)	11/01/2012		Personal Services			0.0	
Design Complete (FY)	09/22/2013		Non Personal Services			0.0	
Construction Start (FY)	06/30/2013						
Construction Complete (EV)	00/21/2016						



6 Year Total

939 458 5,461

8,631

100.0

207 101

# AM0-GI552-ROSE/RENO SCHOOL SMALL CAP PROJECT

Agency:

DISTRICT OF COLUMBIA PUBLIC SCHOOLS (GA0)

Implementing Agency:

DEPARTMENT OF GENERAL SERVICES (AM0)

Project No:

GI552

Ward:

3

Location:

3815 FORT DRIVE NW

Facility Name or Identifier: ROSE/RENO SCHOOL

Status:

Ongoing Subprojects

Useful Life of the Project:

Estimated Full Funding Cost:\$15,552,000

#### Description:

This project modernizes the historic Rose-Reno School and includes an addition to connect the school to the adjacent Alice Deal Middle School.

Alice Deal Middle School, which is adjacent to Rose-Reno School, has strong enrollment projections and needs additional classrooms to accommodate the existing student population. Improved learning environments contribute to student achievement. This project aligns with Sustainable DC Actions: Equity and Diversity 1.1 and Built Environment 3.5.

# **Progress Assessment:**

The project has a completed conceptual design that is approved by DCPS. In fall 2012, stakeholders will evaluate and, if necessary, revise the conceptual design prior to commencement of the design development phase.

### Related Projects:

(Dollars in Thousands)

	Funding By Phase -	Prior Fun	nding		E	roposed Fu	unding					
Phase	Allotments	Spent	Enc/ID-Adv	Pre-Enc	Balance	FY 2014	FY 2015	FY 2016	FY 2017	FY 2018	FY 2019	6 Yr Total
(01) Design	461	. 0	0	0	461	0	0	0	0	0	0	0
(04) Construction	5,629	0	609	587	4,433	8,655	0	0	0	0	0	8,655
(05) Equipment	807	614	100	_ 0	94	0_		_0	_ 0	0	. 0	0
TOTALS	6,897	614	708	587	4,988	8,655	0	0	00	0	0	8,655
	Funding By Source -	Prior Fu	nding			roposed Fu	unding					
Source CO Banda, New (0300)	Allotments	Spent	Enc/ID-Adv	Pre-Enc	Balance	FY 2014	FY 2015	FY 2016	FY 2017	FY 2018	FY 2019	6 Yr Total

Additional Appropriation Data	
First Appropriation FY	2012
Original 6-Year Budget Authority	807
Budget Authority Thru FY 2013	6,897
FY 2013 Budget Authority Changes	0
Current FY 2013 Budget Authority	6,897
Budget Authority Request for FY 2014	15,552
Increase (Decrease)	8,655

Data	2012	Expenditure (+) or Cost Reduction (-)	FY 2014		FY 2016	FY 2017	FY 2018	FY 2019	6 Year Total
	807	Personnel Services	170	178	187	197	207	217	1,156
	6,897	Materials/Supplies	3	3	3	3	4	4	20
ges	0	Fixed Costs	36	38	39	41	43	46	243
ty	6,897	Contractual Services	8	9	9	10	10	11	57
2014	15,552	1T	3	3	4	4	4	4	22
8,655	TOTAL	220	231	243	255	268	281	1,499	
Projected	Actual	Full Time Equiva	lent Data						

Environmental Approvals
Design Start (FY)
Design Complete (FY)
Construction Start (FY)
Construction Complete (FY)
Closeout (FY)

Milestone Data

Full Time Equivalent Data			" "
Object	FTE	FY 2014 Budget	% of Project
Personal Services	0.0	Ō	0.0
Non Personal Services	0.0	8.655	100.0

# **AM0-YY153-ROSS ES RENOVATION**

Agency:

DISTRICT OF COLUMBIA PUBLIC SCHOOLS (GA0)

Implementing Agency:

DEPARTMENT OF GENERAL SERVICES (AM0)

Project No:

YY153

Ward:

Location:

1730 R STREET NW

Facility Name or Identifier: ROSS ES

Status:

In multiple phases

Useful Life of the Project:

Estimated Full Funding Cost: \$5,236,000

# **Description:**

The Ross ES Modernization project involves the modernization and renovation of this school using a systemic/phased approach consisting of three phases. Each phase is spaced out over multiple fiscal years. The modernization will include classroom renovations; mechanical, electrical, window, and plumbing replacements; restoration of the exterior; new roofing; other interior improvements; new fixtures, furniture, and equipment; and IT upgrades.

#### Justification:

This project was included in the Master Facilities Plan adopted by Section 4111 of the Fiscal Year 2011 Budget Support Act of 2010. Improved learning environments contribute to student achievement. This project aligns with Sustainable DC Actions: Equity and Diversity 1.1 and Built Environment 3.5.

# **Progress Assessment:**

#### Related Projects:

(Donars in Thousand	is)											
	Funding By Phase	- Prior Fun	nding		P	roposed F	unding					
Phase	Allotments	Spent	Enc/ID-Adv	Pre-Enc	Balance	FY 2014	FY 2015	FY 2016	FY 2017	FY 2018	FY 2019	6 Yr Total
(04) Construction	2,500	1,959	41	500	0	0	0	0	. 0	2,736	0	2,736
TOTALS	2,500	1,959	41	500	0	0	0	0	0	2,736	0	2,736
	Funding By Source	- Prior Fu	nding		F	roposed F	unding					
Source	Allotments	Spent	Enc/ID-Adv	Pre-Enc	Balance	FY 2014	FY 2015	FY 2016	FY 2017	FY 2018	FY 2019	6 Yr Total
GO Bonds - New (0300)	2,500	1,959	41	500	0	0	0	0	0	2,736	0	2,736
TOTALS	2,500	1,959	41	500	0	0	0	0	Ö	2,736	0	2,736

First Appropriation FY	2012
Original 6-Year Budget Authority	3,800
Budget Authority Thru FY 2013	4,219
FY 2013 Budget Authority Changes	. 0
Current FY 2013 Budget Authority	4,219
Budget Authority Request for FY 2014	5,236
Increase (Decrease)	1,017

Milestone Data	Projected	Actual
Environmental Approvals	04/15/2010	
Design Start (FY)	01/05/2010	
Design Complete (FY)	05/31/2010	
Construction Start (FY)	06/30/2010	
Construction Complete (FY) Closeout (FY)	08/31/2021	

Expenditure (+) or Cost Reduction (-)	FY 2014	FY 2015	FY 2016	FY 2017	FY 2018	FY 2019	6 Year Total
Personnel Services	85	89	94	98	103	108	578
Materials/Supplies	4	4	5	5	5	5	29
Fixed Costs	50	53	55	58	61	64	340
Contractual Services	12	12	13	14	14	15	80
iT.	4	5	5	5	5	6	30
TOTAL	155	163	171	180	189	198	1,057

Full Time Equivalent Data			
Object	FTE	FY 2014 Budget	% of Project
Personal Services	0.0	0	0.0
Non Personal Services	0.0	0	0.0



# AM0-SE337-SEATON ES MODERNIZATION/RENOVATION

Agency:

DISTRICT OF COLUMBIA PUBLIC SCHOOLS (GA0)

Implementing Agency:

DEPARTMENT OF GENERAL SERVICES (AM0)

Project No:

SE337

Ward:

6

Location:

1503 10TH STREET NW

Facility Name or Identifier: SEATON ES

Status:

In multiple phases

Useful Life of the Project:

30

Estimated Full Funding Cost:\$15,164,000

#### Description:

The Seaton ES Modernization project involves the modernization and renovation of this school using a systemic/phased approach consisting of three phases. Each phase is spaced out over multiple fiscal years. The modernization will include classroom renovations; mechanical, electrical, window, and plumbing replacements; restoration of the exterior; new roofing; other interior improvements; new fixtures, furniture, and equipment; and IT upgrades.

#### Justification:

This project was included in the Master Facilities Plan adopted by Section 4111 of the Fiscal Year 2011 Budget Support Act of 2010. Improved learning environments contribute to student achievement. This project aligns with Sustainable DC Actions: Equity and Diversity 1.1 and Built Environment 3.5.

#### **Progress Assessment:**

#### **Related Projects:**

(Donais in Thousand	<u> </u>											
	Funding By Phase -	Prior Fur	nding		F	Proposed Fi	unding					
Phase	Allotments	Spent	Enc/ID-Adv	Pre-Enc	Balance	FY 2014	FY 2015	FY 2016	FY 2017	FY 2018	FY 2019	6 Yr Total
(01) Design	18	18	0	0	0	0	0	0	0	0	0	0
(04) Construction	868	500	49	0	319	0	0_	0	0_	7,524	6,754	14,278
TOTALS	886	518	49	0	319	0	0	0	0	7,524	6,754	14,278
	Funding By Source	Prior Fu	nding		i i	roposed F	unding					
Source	Allotments	Spent	Enc/ID-Adv	Pre-Enc	Balance	FY 2014	FY 2015	FY 2016	FY 2017	FY 2018	FY 2019	6 Yr Total
GO Bonds - New (0300)	886	518	49	0	319	0	0	0	0	7,524	6,754	14,278
TOTALS	886	518	49	0	319	. 0	. 0	. 0	0	7,524	6,754	14,278

2012
8,286
7,953
0
7,953
15,164
7,211

Milestone Data	Projected	Actua
Environmental Approvals	04/15/2011	
Design Start (FY)	01/15/2011	
Design Complete (FY)	05/31/2011	
Construction Start (FY)	06/30/2011	
Construction Complete (FY) Closeout (FY)	08/31/2021	

Expenditure (+) or Cost Reduction (-)	FY 2014	FY 2015	FY 2016	FY 2017	FY 2018	FY 2019	6 Year Total
Personnel Services	85	89	94	98	103	108	578
Materials/Supplies	12	13	13	14	15	16	83
Fixed Costs	145	152	160	168	176	185	987
Contractual Services	34	36	38	40	41	44	232
IT	13	14	14	15	16	17	88
TOTAL	289	304	319	335	352	369	1,969

Full Time Equivalent Data			
Object	FTE	FY 2014 Budget	% of Project
Personal Services	0.0	¯ O	0.0
Non Personal Services	0.0	0	0.0



# AM0-GM314-SELECTIVE ADDITIONS/NEW CONSTRUCTION LABOR

Agency:

DISTRICT OF COLUMBIA PUBLIC SCHOOLS (GA0)

Implementing Agency:

DEPARTMENT OF GENERAL SERVICES (AM0)

Project No:

GM314

Ward:

Location:

DISTRICT-WIDE

Facility Name or Identifier: VARIOUS

racinty Manie of Identifier.

Ongoing Subprojects

Status:

Ongoing

Useful Life of the Project:

30

Estimated Full Funding Cost: \$2,800,000

Description

This project funds internal and external capital labor required for selective additions and new construction modernization projects.

Justification:

Improved learning environments contribute to student achievement. Providing funds for labor to invest in capital projects enables new schools to be constructed and the modernization of existing schools to occur.

#### **Progress Assessment:**

# Related Projects:

(Dones in Incapanta	-,											
	- Prior Fundi	ng		P	roposed Fi	unding						
Phase	Allotments	Spent En	c/ID-Adv	Pre-Enc	Balance	FY 2014	FY 2015	FY 2016	FY 2017	FY 2018	FY 2019	6 Yr Total
(03) Project Management	1,233	636	369	0	228	290	1,282	_0	0	0_	0	_1,572
TOTALS	1,233	636	369	0	228	290	1,282	0	0	0_		1,572
	Funding By Source	- Prior Fundi	ng		P	roposed Fr	unding					
Source	Allotments	Spent En	c/ID-Adv	Pre-Enc	Balance	FY 2014	FY 2015	FY 2016	FY 2017	FY 2018	FY 2019	6 Yr Total
GO Bonds - New (0300)	1,233	636	369	0	228	290	1,282 _	0	0	0_	0	1,572
TOTALS	1 233	636	369	0	228	290	1.282		0			1.572

Additional Appropriation Data	
First Appropriation FY	2012
Original 6-Year Budget Authority	1,169
Budget Authority Thru FY 2013	2,807
FY 2013 Budget Authority Changes	0
Current FY 2013 Budget Authority	2,807
Budget Authority Request for FY 2014	2,805
Increase (Decrease)	-2

Estimated Operating Impact Summary							
Expenditure (+) or Cost Reduction (-)	FY 2014	FY 2015	FY 2016	FY 2017	FY 2018	FY 2019	6 Yr Total
No estimated operating impact							

Milestone Data	Projected	Actual
Environmental Approvals		
Design Start (FY)		
Design Complete (FY)		
Construction Start (FY)		
Construction Complete (FY)		
Closeout (FY)		

Full Time Equivalent Data			
Object	FTE	FY 2014 Budget	% of Project
Personal Services	0.0	0	0.0
Non Personal Services	0.0	290	100.0

## AM0-YY120-SHAW MS MODERNIZATION

Agency:

DISTRICT OF COLUMBIA PUBLIC SCHOOLS (GA0)

Implementing Agency:

DEPARTMENT OF GENERAL SERVICES (AM0)

Project No:

YY120

Ward:

6

Location:

920 R STREET NW

Facility Name or Identifier: SHAW MS

Status:

In multiple phases

Useful Life of the Project:

Estimated Full Funding Cost:\$53,588,000

#### **Description:**

This project involves the design and construction of a new school and the associated swing space necessary to accommodate the students, faculty, and staff during construction. Modernization will consist of mechanical, electrical, and plumbing replacement; restoration of the exterior; new roofing; other interior improvements; new fixtures, furniture, and equipment; and IT upgrades.

#### Justification:

This project was included in the Master Facilities Plan adopted by Section 4111 of the Fiscal Year 2011 Budget Support Act of 2010. Improved learning environments contribute to student achievement. This project aligns with Sustainable DC Actions: Equity and Diversity 1.1 and Built Environment 3.5.

## **Progress Assessment:**

NA

#### **Related Projects:**

(Dollars in Thousands)

(DOLLARO III I III OMDANIO	<i>)</i>											
	Funding By Phase	- Prior Fund	ding	ng Proposed Funding					الأحساك المساكن المسا			
Phase	Allotments	Spent E	nc/ID-Adv	Pre-Enc	Balance	FY 2014	FY 2015	FY 2016	FY 2017	FY 2018	FY 2019	6 Yr Total
(04) Construction	0	. 0	_ 0	_ 0	0	4,410	20,867	28,311	0	0_	0	53,588
TOTALS	0	0	0	0	0	4,410	20,867	28,311	0	0	0	53,588
	Funding By Source	- Prior Fun	ding		P	roposed Fi	unding					
Source	Allotments	Spent E	Enc/ID-Adv	Pre-Enc	Balance	FY 2014	FY 2015	FY 2016	FY 2017	FY 2018	FY 2019	6 Yr Total
GO Bonds - New (0300)	0	<u> </u>	0_	0	0	4,410	20,867	28,311	0	0_	. 0	53,588
TOTALS		0	0		0	4 410	20.867	28 311	Ö	- 0	0	53 588

Additional Appropriation Data	
First Appropriation FY	2012
Original 6-Year Budget Authority	54,820
Budget Authority Thru FY 2013	11,493
FY 2013 Budget Authority Changes	0
Current FY 2013 Budget Authority	11,493
Budget Authority Request for FY 2014	53,588
Increase (Decrease)	42,095

Projected Actual

Estillated Operating impact Sulfillary							
Expenditure (+) or Cost Reduction (-)	FY 2014	FY 2015	FY 2016	FY 2017	FY 2018	FY 2019	6 Yr Total
No estimated operating impact							

WifeStoffe Data
Environmental Approvals
Design Start (FY)
Design Complete (FY)
Construction Start (FY)
Construction Complete (FY)
Closeout (FY)

Full Time Equivalent Data			
Object	FTE	FY 2014 Budget	% of Project
Personal Services	0.0	0	0.0
Non Personal Services	0.0	4,410	100.0

# AM0-YY171-SHEPHERD ES MODERNIZATION/RENOVATION

Agency:

DISTRICT OF COLUMBIA PUBLIC SCHOOLS (GA0)

Implementing Agency:

DEPARTMENT OF GENERAL SERVICES (AM0)

Project No:

YY171

Ward:

Location:

7800 14TH STREET NW

Facility Name or Identifier:

SHEPHERD ES

Status:

In multiple phases

Useful Life of the Project:

Estimated Full Funding Cost: \$28,241,000

**Description:** 

The Shepherd ES Modernization project involves the modernization and renovation of this school using a systemic/phased approach consisting of three phases. Each phase is spaced out over multiple fiscal years. The modernization will include classroom renovations; mechanical, electrical, window, and plumbing replacements, restoration of the exterior, new roofing; other interior improvements, new fixtures, furniture, and equipment; and IT upgrades.

Justification:

This project was included in the Master Facilities Plan adopted by Section 4111 of the Fiscal Year 2011 Budget Support Act of 2010. Improved learning environments contribute to student achievement. This project aligns with Sustainable DC Actions: Equity and Diversity 1.1 and Built Environment 3.5.

**Progress Assessment:** 

**Related Projects:** 

(Dollars in Thousands)

TOTALS

(Donais in Thousand	s)											
	Funding By Phase -	Prior Fun	iding		P	roposed Fi	unding					
Phase	Allotments	Spent	Enc/ID-Adv	Pre-Enc	Balance	FY 2014	FY 2015	FY 2016	FY 2017	FY 2018	FY 2019	6 Yr Total
(04) Construction	13,735	424	1,260	10,006	2,045	6,678	0	0	0	7,828	0	14,506
TOTALS	13,735	424	1,260	10,006	2,045	6,678	0	0	0	7,828	0	14,506
	Funding By Source -	Prior Fu	nding		P	roposed Fu	unding					
Source	Allotments		Enc/ID-Adv	Pre-Enc	Balance	FY 2014	FY 2015	FY 2016	FY 2017	FY 2018	FY 2019	6 Yr Total
GO Bonds - New (0300)	13 735	424	1 260	10 006	2045	6 678	^	Λ.	^	7 828	^	14 506

2,045

10,006

Additional Appropriation Data	
First Appropriation FY	2012
Original 6-Year Budget Authority	13,442
Budget Authority Thru FY 2013	21,184
FY 2013 Budget Authority Changes	0
Current FY 2013 Budget Authority	21,184
Budget Authority Request for FY 2014	28,241
Increase (Decrease)	7,057

13,735

424

1,260

Milestone Data	Projected	Actual
Environmental Approvals	04/15/2013	
Design Start (FY)	01/02/2013	
Design Complete (FY)	05/31/2013	
Construction Start (FY)	06/30/2013	
Construction Complete (FY)	08/31/2021	
Closeout (FY)		

Expenditure (+) or Cost Reduction (-)	FY 2014	FY 2015	FY 2016	FY 2017	FY 2018	FY 2019	6 Year Total
Personnel Services	85	89	94	98	103	108	578
Materials/Supplies	15	16	16	17	18	19	102
Fixed Costs	178	187	196	206	216	227	1,211
Contractual Services	42	44	46	48	51	53	285
IT	16	17	18	18	19	20	108
TOTAL	336	352	370	389	408	428	2,283

6,678

Full Time Equivalent Data			
Object	FTE	FY 2014 Budget	% of Project
Personal Services	0.0	0	0.0
Non Personal Services	0.0	6,678	100.0



#### **AM0-YY156-SIMON ES RENOVATION**

Agency:

DISTRICT OF COLUMBIA PUBLIC SCHOOLS (GA0)

Implementing Agency:

DEPARTMENT OF GENERAL SERVICES (AM0)

Project No:

YY156

Ward:

8

Location:

**401 MISSISSIPPI AVENUE SE** 

Facility Name or Identifier: SIMON ES

Status:

In multiple phases

Useful Life of the Project:

Estimated Full Funding Cost:\$18,954,000 Description:

The Simon ES Modernization project involves the modernization and renovation of this school using a systemic/phased approach consisting of three phases. Each phase is spaced out over multiple fiscal years. The modernization will include classroom renovations; mechanical, electrical, window, and plumbing replacements; restoration of the exterior; new roofing; other interior improvements; new fixtures, furniture, and equipment; and IT upgrades.

#### Justification:

This project was included in the Master Facilities Plan adopted by Section 4111 of the Fiscal Year 2011 Budget Support Act of 2010. Improved learning environments contribute to student achievement. This project aligns with Sustainable DC Actions: Equity and Diversity 1.1 and Built Environment 3.5.

#### **Progress Assessment:**

#### **Related Projects:**

(Donais in Thousand	<u> </u>											
	Funding By Phase -	Prior Fun	ding		P	roposed F	unding					
Phase	Alfotments	Spent	Enc/ID-Adv	Pre-Enc	Balance	FY 2014	FY 2015	FY 2016	FY 2017	FY 2018	FY 2019	6 Yr Total
(04) Construction	8,673	7,336	395	864	77	0	0	0	0	10,281	0	10,281
TOTALS	8,673	7,336	395	864	77	0	0	0	Ō	10,281		10,281
	Funding By Source -	Prior Fu	nding		Р	roposed F	unding					
Source	Allotments	Spent	Enc/ID-Adv	Pre-Enc	Balance	FY 2014	FY 2015	FY 2016	FY 2017	FY 2018	FY 2019	6 Yr Total
GO Bonds - New (0300)	8,661	7,336	395	864	66	0	0	0	0	10,281	0	10,281
Pay Go (0301)	11	0	0	0	11	0	0	0	0	0_	0	0
TOTALS	8,673	7,336	395	864	77	0		0	0	10,281	0	10,281

Additional Appropriation Data	
First Appropriation FY	2012
Original 6-Year Budget Authority	16,698
Budget Authority Thru FY 2013	16,244
FY 2013 Budget Authority Changes	•
Reprogrammings YTD for FY 2013	2,075
Current FY 2013 Budget Authority	18,319
Budget Authority Request for FY 2014	18,954
Increase (Decrease)	635

Milestone Data	Projected	Actu
Environmental Approvals	04/15/2010	
Design Start (FY)	01/05/2010	
Design Complete (FY)	05/31/2010	
Construction Start (FY)	06/30/2010	
Construction Complete (FY)	08/31/2021	
Closeout (FY)		

Estimated Operating Impact Summary							
Expenditure (+) or Cost Reduction (-)	FY 2014	FY 2015	FY 2016	FY 2017	FY 2018	FY 2019	6 Year Total
Personnel Services	85	89	94	98	103	108	578
Materials/Supplies	12	13	14	14	15	16	84
Fixed Costs	148	155	163	171	180	189	1,006
Contractual Services	35	36	38	40	42	44	236
IT	13	14	15	15	16	17	90
TOTAL	293	308	323	339	356	374	1,995

Full Time Equivalent Data			
Object	FTE	FY 2014 Budget	% of Project
Personal Services	0.0	0	0.0
Non Personal Services	0.0	0	0.0

# AM0-YY195-SMOTHERS ES MODERNIZATION/RENOVATION

Agency:

DISTRICT OF COLUMBIA PUBLIC SCHOOLS (GA0)

Implementing Agency:

DEPARTMENT OF GENERAL SERVICES (AM0)

Project No:

YY195

Ward:

7

Location:

4400 BROOKS STREET NE

Facility Name or Identifier: SMOTHERS ES

Status:

In multiple phases

Useful Life of the Project:

30

Estimated Full Funding Cost: \$9,698,000

# Description:

The Smothers ES Modernization project involves the modernization and renovation of this school using a systemic/phased approach consisting of three phases. Each phase is spaced out over multiple fiscal years. The modernization will include classroom renovations; mechanical, electrical, window, and plumbing replacements; restoration of the exterior; new roofing; other interior improvements; new fixtures, furniture, and equipment; and IT upgrades.

#### Justification:

This project was included in the Master Facilities Plan adopted by Section 4111 of the Fiscal Year 2011 Budget Support Act of 2010. Improved learning environments contribute to student achievement. This project aligns with Sustainable DC Actions: Equity and Diversity 1.1 and Built Environment 3.5.

#### **Progress Assessment:**

#### **Related Projects:**

Construction Complete (FY) Closeout (FY)

(Dollars in Thousands	)											
	Funding By Phase -	Prior Fundin	g		P	roposed F	unding					
Phase	Allotments	Spent Enc	1D-Adv	Pre-Enc	Balance	FY 2014	FY 2015	FY 2016	FY 2017	FY 2018	FY 2019	6 Yr Total
(04) Construction	0	0	0	_ 0	0	0	0	5,809	0	0_	3,889	9,698
TOTALS	0	0	0	0	0	0	0	5,809	0	0	3,889	9,698
	Funding By Source	- Prior Fundir	ıg		P	roposed F	unding					
Source	Allotments	Spent Enc	ID-Adv	Pre-Enc	Balance	FY 2014	FY 2015	FY 2016	FY 2017	FY 2018	FY 2019	6 Yr Total
GO Bonds - New (0300)	0	0	0	0	0	0	0	5,809	0	0_	3,889	9,698
TOTALS	0							5,809	0		3.889	9,698

Additional Appropriation First Appropriation FY Original 6-Year Budget Authori Budget Authority Thru FY 2013 FY 2013 Budget Authority Cha Current FY 2013 Budget Author Budget Authority Request for F Increase (Decrease)	ty nges rity	2012 6,750 6,469 0 6,469 9,698 3,229	Estimated Operal Expenditure (+) or Cost Reduction (-) Personnel Services Materials/Supplies Fixed Costs Contractual Services IT		FY 2015 0 0 0 0 0 0		FY 2017 89 9 102 24 9	FY 2018 94 9 107 25 10	FY 2019 98 9 111 26 10 255	6 Year Total 366 35 417 98 37
Milestone Data Environmental Approvals Design Start (FY)	Projected 04/15/2016 01/05/2016	Actual	Full Time Equiva Object Personal Services	lent Data	1	FTE 0.0		4 Budget	% of	Project 0.0
Design Complete (FY) Construction Start (FY)	05/31/2016 06/30/2016		Non Personal Service	s		0.0		ŏ		0.0

#### AM0-GI010-SPECIAL EDUCATION CLASSROOMS

Agency: DISTRICT OF COLUMBIA PUBLIC SCHOOLS (GA0)

Implementing Agency: DEPARTMENT OF GENERAL SERVICES (AM0)

Project No: GI010

Ward:

Location: DISTRICT-WIDE

Facility Name or Identifier: VARIOUS

Status: In multiple phases

Useful Life of the Project: 30

Estimated Full Funding Cost:\$17,771,000

#### **Description:**

Special education classrooms will be built in DC public schools and non-special education classrooms will be adapted to accommodate special education students in the least restrictive environment possible. Other capital interior finishes to accommodate special education needs, such as bathrooms, are also included in the project.

#### Justification:

To the greatest extent possible, special education students will be accommodated in the least possible restrictive environment within non-special education classrooms adapted in such a manner that all eligible students may obtain a public education. As a result of this commitment, the cost of non-public tuition as well as special education transportation should begin to decrease.

# **Progress Assessment:**

On-going project.

#### Related Projects:

There are no related projects.

(Dollars in Thousands)

(Donars in Thousand	LS)											
	Funding By Phase -	Prior Fun	nding		P	roposed Fi	unding					
Phase	Allotments	Spent	Enc/ID-Adv	Pre-Enc	Balance	FY 2014	FY 2015	FY 2016	FY 2017	FY 2018	FY 2019	6 Yr Total
(04) Construction	2,801	976	89	1,442	294	0	1,009	1,001	998	8,541	3,421	14,970
TOTALS	2,801	976	89	1,442	294	0	1,009	1,001	998	8,541	3,421	14,970
	Funding By Source -	Prior Fu	nding		Р	roposed F	unding					
Source	Allotments	Spent	Enc/ID-Adv	Pre-Enc	Balance	FY 2014	FY 2015	FY 2016	FY 2017	FY 2018	FY 2019	6 Yr Total
GO Bonds - New (0300)	2,801	976	89	1,442_	294	0	1,009	1,001	998	8,541	3,421	14,970
TOTALS	2.801	976	89	1.442	294	0	1,009	1,001	998	8,541	3,421	14,970

Additional Appropriation Data	
First Appropriation FY	2012
Original 6-Year Budget Authority	63,400
Budget Authority Thru FY 2013	59,218
FY 2013 Budget Authority Changes	0
Current FY 2013 Budget Authority	59,218
Budget Authority Request for FY 2014	17,771
Increase (Decrease)	-41,447

Projected

Estimated Operating Impact Summary							
Expenditure (+) or Cost Reduction (-)	FY 2014	FY 2015	FY 2016	FY 2017	FY 2018	FY 2019	6 Yr Total
No actimated apprating impact							

Willestone Data
Environmental Approvals
Design Start (FY)
Design Complete (FY)
Construction Start (FY)
Construction Complete (FY)
Closeout (FY)

Full Time Equivalent Data			
Object	FTE	FY 2014 Budget	% of Project
Personal Services	0.0	_ 0	0,0
Non Personal Services	0.0	0	0.0

# AM0-YY102-SPINGARN CAREER AND TECHNICAL EDUCATION **CENTER**

Agency:

DISTRICT OF COLUMBIA PUBLIC SCHOOLS (GA0)

Implementing Agency:

DEPARTMENT OF GENERAL SERVICES (AM0)

Project No:

Ward:

Location:

801 26TH STREET NE

Facility Name or Identifier: SPINGARN HS

Status:

In multiple phases

Useful Life of the Project:

Estimated Full Funding Cost: \$26,000,000

## **Description:**

Full modernization of Spingarn HS will incorporate a Career and Technical Education (CTE) program. Modernization will consist of mechanical, electrical and plumbing replacement; restoration of the exterior; new roofing; interior improvements; new FFE; and IT upgrades.

#### Justification:

This project was included in the Master Facilities Plan adopted by Section 4111 of the Fiscal Year 2011 Budget Support Act of 2010. Improved learning environments contribute to student achievement. This project aligns with Sustainable DC Actions: Equity and Diversity 1.1 and Built Environment 3.5.

# **Progress Assessment:**

#### Related Projects:

(Donas in Thousand	•• <i>)</i>												
	Funding By F	hase -	Prior Fundin	g		9	roposed F	unding					
Phase	Allots	nents	Spent Enc	ID-Adv	Pre-Enc	Balance	FY 2014	FY 2015	FY 2016	FY 2017	FY 2018	FY 2019	6 Yr Total
(04) Construction		.0	0	0	0	0	3,000	23,000	0	0	0_	0	26,000
TOTALS		0	0	0	0	0	3,000	23,000	0	0	0_	0	26,000
	Funding By S	ource -	Prior Fundir	g			roposed Fi	unding					
Source	Alloti	nents	Spent Enc	1D-Adv	Pre-Enc	Balance	FY 2014	FY 2015	FY 2016	FY 2017	FY 2018	FY 2019	6 Yr Total
GO Bonds - New (0300)		0	0	_ 0_	0	0	3,000	23,000	0	0	0	0	26,000
TOTALS		0				0	3,000	23,000	0	0	0	0	26,000

Additional Appropriation Data	
First Appropriation FY	2012
Original 6-Year Budget Authority	65,100
Budget Authority Thru FY 2013	31,560
FY 2013 Budget Authority Changes	. 0
Current FY 2013 Budget Authority	31,560
Budget Authority Request for FY 2014	26,000
Increase (Decrease)	-5.560

Milestone Data	Projected	Actual
Environmental Approvals	04/15/2014	
Design Start (FY)	01/05/2014	
Design Complete (FY)	05/31/2014	
Construction Start (FY)	06/30/2014	
Construction Complete (FY) Closeout (FY)	08/31/2015	

Estimated Operating Impact Summary								
Expenditure (+) or Cost Reduction (-)	FY 2014	FY 2015	FY 2016	FY 2017	FY 2018	FY 2019	6 Year Total	
Personnel Services	0	170	178	187	197	207	939	
Materials/Supplies	0	56	59	62	65	68	311	
Fixed Costs	0	670	703	739	776	814	3,702	
Contractual Services	0	158	165	174	182	191	870	
IT	0	60	63	66	69	73	332	
TOTAL	0	1,114	1,169	1,228	1,289	1,354	6,154	

Full Time Equivalent Data			
Object	FTE	FY 2014 Budget	% of Project
Personal Services	0.0	_ 0	0.0
Non Personal Services	0.0	3.000	100.0

# AM0-GM313-STABILIZATION CAPITAL LABOR - PROGRAM MGMT

Agency:

DISTRICT OF COLUMBIA PUBLIC SCHOOLS (GA0)

Implementing Agency:

DEPARTMENT OF GENERAL SERVICES (AM0)

Project No:

GM313

Ward:

Location:

DISTRICT-WIDE

Facility Name or Identifier: VARIOUS

Status:

Ongoing Subprojects

Useful Life of the Project:

Estimated Full Funding Cost:\$5,474,000

Description:

This project funds internal and external capital labor required for stabilization capital projects.

Justification:

**Progress Assessment:** 

**Related Projects:** 

(Donars in Thousand	15 <i>)</i>											
	Funding By Phase -	Prior Fundin	g		P	roposed F	unding					
Phase	Allotments	Spent Enc/	ID-Adv	Pre-Enc	Balance	FY 2014	FY 2015	FY 2016	FY 2017	FY 2018	FY 2019	6 Yr Total
(03) Project Management	1,610	1,409	9	0	192	965	655	701	209	560	774	3,864
TOTALS	1,610	1,409	9	0	192	965	655	701	209	560	774	3,864
	Funding By Source	Prior Fundin	g		P	roposed Fi	unding					
Source	Allotments	Spent Enc/	ID-Adv	Pre-Enc	Balance	FY 2014	FY 2015	FY 2016	FY 2017	FY 2018	FY 2019	6 Yr Total
GO Bonds - New (0300)	1,610	1,409	9	0	192	965	655	701	209	560	774	3,864
TOTALS	1.610	1.409	9	0	192	965	655	701	209	560	774	3.864

Additional Appropriation Data	
First Appropriation FY	2012
Original 6-Year Budget Authority	15,353
Budget Authority Thru FY 2013	4,140
FY 2013 Budget Authority Changes	0
Current FY 2013 Budget Authority	4,140
Budget Authority Request for FY 2014	5,474
Increase (Decrease)	1,334

Estimated Operating Impact Summary							
Expenditure (+) or Cost Reduction (-)	FY 2014	FY 2015	FY 2016	FY 2017	FY 2018	FY 2019	6 Yr Total
No No And							

Milestone Data	Projected	Actual
Environmental Approvals Design Start (FY) Design Complete (FY) Construction Start (FY) Construction Complete (FY) Closeout (FY)		

Full Time Equivalent Data			
Object	FTE	FY 2014 Budget	% of Project
Personal Services	6.0	621	64.4
Non Personal Services	0.0	344	35.6

# AM0-YY196-STANTON ES MODERNIZATION/RENOVATION

Agency:

DISTRICT OF COLUMBIA PUBLIC SCHOOLS (GA0)

Implementing Agency:

DEPARTMENT OF GENERAL SERVICES (AM0)

Project No:

YY196

Ward:

Location:

2501 25TH STREET SE

Facility Name or Identifier: STANTON ES

Status:

In multiple phases

Useful Life of the Project:

Estimated Full Funding Cost: \$20,008,000

#### **Description:**

The Stanton ES Modernization project involves the modernization and renovation of this school using a systemic/phased approach consisting of three phases. Each phase is spaced out over multiple fiscal years. The modernization will include classroom renovations; mechanical, electrical, window, and plumbing replacements; restoration of the exterior; new roofing; other interior improvements; new fixtures, furniture, and equipment; and IT upgrades.

#### Justification:

This project was included in Master Facilities Plan adopted by Section 4111 of the Fiscal Year 2011 Budget Support Act of 2010. Improved learning environments contribute to student achievement. This project aligns with Sustainable DC Actions: Equity and Diversity 1.1 and Built Environment

#### **Progress Assessment:**

# **Related Projects:**

(Dollars in Thousand	S)											
	Funding By Phase	- Prior Fundin	g		P	roposed F	unding					
Phase	Allotments	Spent Enc	/ID-Adv	Pre-Enc	Balance	FY 2014	FY 2015	FY 2016	FY 2017	FY 2018	FY 2019	6 Yr Total
(04) Construction	0_	0	0	0	0_	11,422	0	0	0	8,586	0	20,008
TOTALS	0	0	0	0	0	11,422	0	0	0	8,586		20,008
	Funding By Source	- Prior Fundir	ng		Р	roposed Fi	unding					
Source	Allotments	Spent Enc	/ID-Adv	Pre-Enc	Balance	FY 2014	FY 2015	FY 2016	FY 2017	FY 2018	FY 2019	6 Yr Total
GO Bonds - New (0300)		0	0	0	. 0	11,422	. 0	0	0	8,586	0	20,008
TOTALS	0	0	0	0	0	11 422	_	0		8 586		20 008

Additional Appropriation Data	
First Appropriation FY	2012
Original 6-Year Budget Authority	14,400
Budget Authority Thru FY 2013	13,797
FY 2013 Budget Authority Changes	0
Current FY 2013 Budget Authority	13,797
Budget Authority Request for FY 2014	20,008
Increase (Decrease)	6,211

TOTAL	349	366	384	404	424	445	2,37
IT	17	18	18	19	20	21_	114
Contractual Services	44	46	49	51	53	56	299
Fixed Costs	187	196	206	217	227	239	1,273
Materials/Supplies	16	16	17	18	19	20	107
Personnel Services	85	89	94	98	103	108	578
Expenditure (+) or Cost Reduction (-)	FY 2014	FY 2015	FY 2016	FY 2017	FY 2018	FY 2019	6 Year Total

Milestone Data	Projected	Actual
Environmental Approvals	04/15/2014	
Design Start (FY)	01/05/2014	
Design Complete (FY)	05/31/2014	
Construction Start (FY)	06/30/2014	
Construction Complete (FY) Closeout (FY)	08/31/2021	

Full Time Equivalent Data			
Object	FTE	FY 2014 Budget	% of Project
Personal Services	0.0	_ 0	0.0
Non Personal Services	0.0	11,422	100.0

# AM0-YY157-STUART HOBSON MS RENOVATION

Agency:

DISTRICT OF COLUMBIA PUBLIC SCHOOLS (GA0)

Implementing Agency:

DEPARTMENT OF GENERAL SERVICES (AM0)

Project No:

YY157

Ward: Location:

430 E STREET NE

Facility Name or Identifier: STUART-HOBSON MS

Status:

In multiple phases

Useful Life of the Project:

6

Estimated Full Funding Cost:\$40,468,000

#### Description:

The Stuart Hobson MS Modernization project involves the modernization and renovation of this school using a systemic/phased approach consisting of more than 1 phase. Each phase is spaced out over multiple fiscal years. The modernization will include an addition in support of the performing arts program, classroom renovations, mechanical, electrical, window and plumbing replacements; restoration of the exterior; new roofing, other interior improvements, new fixtures, furniture, and equipment; and IT upgrades.

This project was included in the Master Facilities Plan adopted by Section 4111 of the Fiscal Year 2011 Budget Support Act of 2010. Improved learning environments contribute to student achievement. This project aligns with Sustainable DC Actions: Equity and Diversity 1.1 and Built Environment 3.5.

#### **Progress Assessment:**

#### Related Projects:

(Dollars in Thousands)

(Donats in Thousand	,13 <i>)</i>											
	Funding By Phase	- Prior Fun	ding		F	roposed Fi	inding					
Phase	Allotments	Spent	Enc/ID-Adv	Pre-Enc	Balance	FY 2014	FY 2015	FY 2016	FY 2017	FY 2018	FY 2019	6 Yr Total
(04) Construction	23,035	13,704	9,328	_ 0	3_	17,433	0	0	0	0	0	17,433
TOTALS	23,035	13,704	9,328	0	3	17,433	0	0	0	0	0	17,433
	Funding By Source	- Prior Fur	nding		F	roposed Fi	unding					
Source	Allotments	Spent	Enc/ID-Adv	Pre-Enc	Balance	FY 2014	FY 2015	FY 2016	FY 2017	FY 2018	FY 2019	6 Yr Total
GO Bonds - New (0300)	23,035	13,704	9,328	0	3	17,433	0 _	0	0	0	0	17,433
TOTALS	23,035	13.704	9,328	0	3	17.433	0		0	0		17,433

First Appropriation FY	2012
Original 6-Year Budget Authority	19,100
Budget Authority Thru FY 2013	33,625
FY 2013 Budget Authority Changes	0
Current FY 2013 Budget Authority	33,625
Budget Authority Request for FY 2014	40,468
Increase (Decrease)	6,843

Actual

TOTAL	614	645	677	711	747	784	4,177
IT	28	30	31	33	34	36	192
Contractual Services	74	78	82	86	90	95	504
Fixed Costs	315	331	348	365	383	402	2,145
Materials/Supplies	26	28	29	31	32	34	180
Personnel Services	170	178	187	197	207	217	1,156
Expenditure (+) or Cost Reduction (-)	FY 2014	FY 2015	FY 2016	FY 2017	FY 2018	FY 2019	6 Year Total

Milestone Data	Projected
Environmental Approvals	04/15/2012
Design Start (FY)	01/05/2012
Design Complete (FY)	05/31/2012
Construction Start (FY)	06/30/2012
Construction Complete (FY) Closeout (FY)	08/31/2014

Full Time Equivalent Data			
Object	FTE	FY 2014 Budget	% of Project
Personal Services	0.0	0	0.0
Non Personal Services	0.0	17,433	100.0

# **AM0-NP537-THOMAS ELEMENTARY**

Agency:

DISTRICT OF COLUMBIA PUBLIC SCHOOLS (GA0)

Implementing Agency:

DEPARTMENT OF GENERAL SERVICES (AM0)

**Project No:** 

NP537

Ward:

7

Location:

650 ANACOSTIA AVENUE NE

Facility Name or Identifier: THOMAS ES

Status:

In multiple phases

Useful Life of the Project:

30

Estimated Full Funding Cost:\$16,650,000

#### Description:

The Thomas ES Modernization project involves the modernization and renovation of this school using a systemic/phased approach consisting of three phases. Each phase is spaced out over multiple fiscal years. The modernization will include classroom renovations; mechanical, electrical, window, and plumbing replacements; restoration of the exterior; new roofing; other interior improvements; new fixtures, furniture, and equipment; and IT upgrades.

#### Justification:

This project was included in the Master Facilities Plan adopted by Section 4111 of the Fiscal Year 2011 Budget Support Act of 2010. Improved learning environments contribute to student achievement. This project aligns with Sustainable DC Actions: Equity and Diversity 1.1 and Built Environment 3.5.

## Progress Assessment:

#### **Related Projects:**

(Dollars in Thousa

(Dollars in Thousand	S)											
	Funding By Phase - Prior Funding				Proposed Funding							
Phase	Allotments	Spent En	c/ID-Adv	Pre-Enc	Balance	FY 2014	FY 2015	FY 2016	FY 2017	FY 2018	FY 2019	6 Yr Total
(04) Construction	712		209	_500	3	0	0	0	0	6,836	9,102	15,938
TOTALS	712	0	209	500	3	0	0	0	0	6,836	9,102	15,938
	Funding By Source	- Prior Fundi	ng		Р	roposed Fi	unding					
Source	Allotments	Spent En	c/ID-Adv	Pre-Enc	Balance	FY 2014	FY 2015	FY 2016	FY 2017	FY 2018	FY 2019	6 Yr Total
GO Bonds - New (0300)		0	209	500	3	0	0	0	. 0	6,836	9,102	15,938
TOTALS	712	- 0	209	500	3	0	0	0		6.836	9 102	15 938

Additional Appropriation First Appropriation FY Original 6-Year Budget Authority Budget Authority Thru FY 2013 FY 2013 Budget Authority Chan Current FY 2013 Budget Author Budget Authority Request for FY Increase (Decrease)	ges ity	2012 7,273 16,179 0 16,179 16,650 471	Extimated Ope Expenditure (+) Cost Reduction Personnel Service: Materials/Supplies Fixed Costs Contractual Service IT
Milestone Data	Projected	Actual	Full Time Equi

Projected	Α¢
04/15/2010	
01/15/2010	
05/31/2010	
06/30/2010	
08/31/2019	
	01/15/2010 05/31/2010 06/30/2010

Estimated Operat	ing Imp	act Sum	nary				
Expenditure (+) or Cost Reduction (-)	FY 2014	FY 2015	FY 2016	FY 2017	FY 2018	FY 2019	6 Year Total
Personnel Services	85	89	94	98	103	108	578
Materials/Supplies	22	23	24	25	27	28	149
Fixed Costs	261	274	288	302	317	333	1,774
Contractual Services	61	64	68	71	75	78	417
JT _	23	25	26	27	28	30	159
TOTAL	452	475	499	524	550	577	3,077

Full Time Equivalent Data			
Object	FTE	FY 2014 Budget	% of Project
Personal Services	0.0	0	0.0
Non Personal Services	0.0	0	0.0

#### AM0-PL337-TRUESDELL ES MODERNIZATION/RENOVATION

Agency:

DISTRICT OF COLUMBIA PUBLIC SCHOOLS (GA0)

Implementing Agency:

DEPARTMENT OF GENERAL SERVICES (AM0)

Project No:

PL337

Ward:

Location:

820 INGRAHAM STREET NW

Facility Name or Identifier:

TRUESDELL ES

Status:

In multiple phases

Useful Life of the Project:

Estimated Full Funding Cost:\$13,587,000

#### Description:

The Truesdell ES Modernization project involves the modernization and renovation of this school using a systemic/phased approach consisting of three phases. Each phase is spaced out over multiple fiscal years. The modernization will include classroom renovations; mechanical, electrical, window, and plumbing replacements, restoration of the exterior; new roofing; other interior improvements, new fixtures, furniture, and equipment; and IT upgrades.

#### Justification:

This project was included in the Master Facilities Plan adopted by Section 4111 of the Fiscal Year 2011 Budget Support Act of 2010. Improved learning environments contribute to student achievement. This project aligns with Sustainable DC Actions: Equity and Diversity 1.1 and Built Environment 3.5.

#### **Progress Assessment:**

# **Related Projects:**

S)											
Funding By Phase	- Prior Fundin	g		P	roposed F	unding					
Allotments	Spent Enc	1D-Adv	Pre-Enc	Balance	FY 2014	FY 2015	FY 2016	FY 2017	FY 2018	FY 2019	6 Yr Total
0_	. 0	_ 0	0	0	0	0	536	5,820	0	7,231	13,587
0	0	0	0	0	0	0	536	5,820	0	7,231	13,587
Funding By Source	- Prior Fundir	g		P	roposed F	unding					
Allotments	Spent Enc.	1D-Adv	Pre-Enc	Balance	FY 2014	FY 2015	FY 2016	FY 2017	FY 2018	FY 2019	6 Yr Total
0_	0	. 0	0		0	0_	536	5,820	0	7,231	13,587
0	0		0				536	5,820		7.231	13,587
	Funding By Phase Allotments 0 0 Funding By Source	Funding By Phase - Prior Fundin Allotments Spent Enc. 0 0 0 0 Funding By Source - Prior Fundin	Funding By Phase - Prior Funding           Allotments         Spent         Enc/ID-Adv           0         0         0           0         0         0           Funding By Source - Prior Funding	Funding By Phase - Prior Funding           Allotments         Spent Enc/ID-Adv         Pre-Enc           0         0         0           0         0         0           0         0         0    Pre-Enc 0 0 0 0 0 0 0 0 0 0 0 0 0 0 0 0 0 0 0	Funding By Phase - Prior Funding	Funding By Phase - Prior Funding         Proposed Finding           Allotments         Spent Enc/D-Adv 0         Pre-Enc 0         Balance FY 2014           0         0         0         0         0           0         0         0         0         0         0           Funding By Source - Prior Funding         Proposed Figure 1         Proposed Figure 2         Proposed Figure 3	Funding By Phase - Prior Funding         Proposed Funding           Allotments         Spent Enc/ID-Adv 0         Pre-Enc 0         Balance 0         FY 2014 FY 2015 FY	Proposed Funding	Funding By Phase - Prior Funding  Allotments	Funding By Phase - Prior Funding  Allotments	Funding By Phase - Prior Funding  Allotments

First Appropriation FY	2012
Original 6-Year Budget Authority	10,501
Budget Authority Thru FY 2013	16,667
FY 2013 Budget Authority Changes	
Reprogrammings YTD for FY 2013	-218
Current FY 2013 Budget Authority	16,449
Budget Authority Request for FY 2014	13,587
Increase (Decrease)	-2.862

Milestone Data	Projected	Actual
Environmental Approvals	04/15/2010	
Design Start (FY)	01/15/2010	
Design Complete (FY)	05/31/2010	
Construction Start (FY)	06/30/2010	
Construction Complete (FY)	08/31/2019	
Closeout (FY)		

Expenditure (+) or Cost Reduction (-)	FY 2014	FY 2015	FY 2016	FY 2017	FY 2018	FY 2019	6 Year Total
Personnel Services	85	89	94	98	103	108	578
Materials/Supplies	13	14	14	15	16	17	89
Fixed Costs	156	164	172	180	189	199	1,060
Contractual Services	37	38	40	42	45	47	249
IT	14	15	15	16	17	18	95
TOTAL	305	320	336	353	370	389	2,072

Full Time Equivalent Data			
Object	FTE	FY 2014 Budget	% of Project
Personal Services	0.0	0	0.0
Non Personal Services	0.0	0	0.0

# AM0-TA137-TUBMAN ES MODERNIZATION

Agency:

DISTRICT OF COLUMBIA PUBLIC SCHOOLS (GA0)

Implementing Agency:

DEPARTMENT OF GENERAL SERVICES (AM0)

**Project No:** 

TA137

Ward:

Location:

3101 13TH STREET NW

Facility Name or Identifier: TUBMAN ES

Status:

Predesign

Useful Life of the Project:

Estimated Full Funding Cost:\$13,300,000

Description:

The Tubman ES Modernization project involves the modernization and renovation of this school using a systemic/phased approach consisting of three phases. Each phase is spaced out over multiple fiscal years. The modernization will include classroom renovations; mechanical, electrical, window, and plumbing replacements; restoration of the exterior; new roofing; other interior improvements; new fixtures, furniture, and equipment; and IT upgrades.

# Justification:

This project was included in the Master Facilities Plan adopted by Section 4111 of the Fiscal Year 2011 Budget Support Act of 2010. Improved learning environments contribute to student achievement. This project aligns with Sustainable DC Actions: Equity and Diversity 1.1 and Built Environment 3.5.

# Progress Assessment:

#### **Related Projects:**

(Dollars in Thousands)

(Donats in Thousand	13 <i>)</i>											
	Funding By Phase	- Prior Fundin	g		P	roposed F	unding					
Phase	Allotments	Spent Enc	/ID-Adv	Pre-Enc	Balance	FY 2014	FY 2015	FY 2016	FY 2017	FY 2018	FY 2019	6 Yr Total
(04) Construction	0	0	0	0	. 0	0	0	6,354	0	0	6,920	13,274
TOTALS	0	0	0	0	0	0	0	6,354	0	0	6,920	13,274
	Funding By Source	· Prior Fundir	ng		F	roposed F	unding					
Source	Allotments	Spent Enc	/ID-Adv	Pre-Enc	Balance	FY 2014	FY 2015	FY 2016	FY 2017	FY 2018	FY 2019	6 Yr Total
GO Bonds - New (0300)	0	0	0	0	0	0	0	6,354	.0	0	6,920	13,274
TOTALS	0	. 0	0	0	0	0	0	6,354	0	0	6,920	13,274

Additional Appropriation Data	l
First Appropriation FY	2012
Original 6-Year Budget Authority	6,704
Budget Authority Thru FY 2013	11,820
FY 2013 Budget Authority Changes	0
Current FY 2013 Budget Authority	11,820
Budget Authority Request for FY 2014	13,274
Increase (Decrease)	1,454

Actual

Estimated Operat	ing Imp	act Sumi	mary				
Expenditure (+) or Cost Reduction (-)	FY 2014	FY 2015	FY 2016	FY 2017	FY 2018	FY 2019	6 Year Total
Personnel Services	85	89	94	98	103	108	578
Materials/Supplies	12	13	14	14	15	16	85
Fixed Costs	149	156	164	172	181	190	1,012
Contractual Services	35	37	39	40	43	45	238
IT	13	14_	15	15	16	17	91
TOTAL	294	309	325	341	358	376	2,003

Milestone Data	Projected
Environmental Approvals	04/15/2009
Design Start (FY)	01/15/2009
Design Complete (FY)	05/31/2009
Construction Start (FY)	06/30/2009
Construction Complete (FY)	08/31/2019
Closeout (FY)	

Full Time Equivalent Data			
Object	FTE	FY 2014 Budget	% of Project
Personal Services	0.0	Ō	0.0
Non Personal Services	0.0	0	0.0

# AM0-PT337-TYLER ES MODERNIZATION

Agency:

DISTRICT OF COLUMBIA PUBLIC SCHOOLS (GA0)

Implementing Agency:

DEPARTMENT OF GENERAL SERVICES (AM0)

Project No:

PT337

Ward:

6

Location:

738 10TH STREET SE

Facility Name or Identifier: TYLER ES

Status:

In multiple phases

Useful Life of the Project:

Estimated Full Funding Cost:\$12,586,000

#### **Description:**

The Tyler ES Modernization project involves the modernization and renovation of this school using a systemic/phased approach consisting of three phases. Each phase is spaced out over multiple fiscal years. The modernization will include classroom renovations; mechanical, electrical, window, and plumbing replacements; restoration of the exterior; new roofing; other interior improvements; new fixtures, furniture, and equipment; and IT upgrades.

#### Justification:

This project was included in the Master Facilities Plan adopted by Section 4111 of the Fiscal Year 2011 Budget Support Act of 2010. This project aligns with Sustainable DC Actions: Equity and Diversity 1.1 and Built Environment 3.5.

## **Progress Assessment:**

#### Related Projects:

	Funding By Phase	- Prior Fund	ing		P	roposed Fi	unding					
Phase	Allotments	Spent E	nc/ID-Adv	Pre-Enc	Balance	FY 2014	FY 2015	FY 2016	FY 2017	FY 2018	FY 2019	6 Yr Totai
(04) Construction	7	0	_ 0	7	0	0	0	0	5,348	0	7,231	12,579
TOTALS	7	0	0	7	0	0	0	0"	5,348	. 0	7,231	12,579
	Funding By Source	- Prior Fund	ling		P	roposed Fi	unding					
Source	Aliotments	Spent E	nc/ID-Adv	Pre-Enc	Balance	FY 2014	FY 2015	FY 2016	FY 2017	FY 2018	FY 2019	6 Yr Total
GO Bonds - New (0300)	7	0		7	0	0	0	0	5,348	0	7,231	12,579
TOTALS	7	0	0	7	0	0	0	0	5,348	0	7,231	12,579

Additional Appropriation	n Data		Estimated Operating
First Appropriation FY Original 6-Year Budget Autho Budget Authority Thru FY 201 FY 2013 Budget Authority Ch Current FY 2013 Budget Auth Budget Authority Request for Increase (Decrease)	3 anges ority	2012 5,737 12,164 0 12,164 12,586 422	Expenditure (+) or Cost Reduction (-) Personnel Services Materials/Supplies Fixed Costs Contractual Services IT
Milestone Data	Projected	Actual	Full Time Equivalent

85 13	89 14	94 14	98 15	103 16	108	578
13	14	14	15	10		
				סו	17	89
155	163	171	180	189	198	1,057
37	38	40	42	44	47	249
14	15	15	16	17	18	95
304	319	335	352	369	388	2,067
	37 14	37 38 14 15	37 38 40 14 15 15	37 38 40 42 14 15 15 16	37 38 40 42 44 14 15 15 16 17	37 38 40 42 44 47 14 15 15 16 17 18

Milestone Data	Projected
Environmental Approvats	04/15/2010
Design Start (FY)	01/15/2010
Design Complete (FY)	05/31/2010
Construction Start (FY)	06/30/2010
Construction Complete (FY)	08/31/2019
Closeout (FY)	

Full Time Equivalent Data			
Object	FTE	FY 2014 Budget	% of Project
Personal Services	0.0	0	0.0
Non Personal Services	0.0	0	0.0

# AM0-YY1VN-VAN NESS MODERNIZATION/RENOVATION

DISTRICT OF COLUMBIA PUBLIC SCHOOLS (GA0) Agency:

DEPARTMENT OF GENERAL SERVICES (AM0) Implementing Agency:

Project No: YY1VN

Ward:

Location: 1100 5TH STREET, SE

Facility Name or Identifier: VAN NESS

Status: Developing scope of work

Useful Life of the Project:

Estimated Full Funding Cost: \$9,880,000

#### **Description:**

The Van Ness ES Modernization project involves the modernization and renovation of this school using a systemic/phased approach consisting of three phases. Each phase is spaced out over multiple fiscal years. The modernization will include classroom renovations; mechanical, electrical, window, and plumbing replacements; restoration of the exterior; new roofing; other interior improvements; new fixtures, furniture, and equipment; and IT upgrades.

#### Justification:

This project was included in the Master Facilities Plan adopted by Section 4111 of the Fiscal Year 2011 Budget Support Act of 2010. Improved learning environments contribute to student achievement. This project aligns with SustainableDC Actions: Equity and Diversity 1.1 and Built Environment 3.5.

#### **Progress Assessment:**

This is a new project.

#### **Related Projects:**

(Dollars in Thousands)

(Dollars in Thousand	is)											
	Funding By Phase -	Prior Fundir	ıg			Proposed Fi	unding					
Phase	Allotments	Spent End	/ID-Adv	Pre-Enc	Balance	FY 2014	FY 2015	FY 2016	FY 2017	FY 2018	FY 2019	6 Yr Total
(04) Construction	0	0	_0	0	. 0	0	9,880	0	0	0	0	9,880
TOTALS	0	0	0	0	0	0	9,880	0	0	0	0	9,880
	Funding By Source	- Prior Fundi	ng		F	Proposed Fi	unding					
Source	Allotments	Spent End	ЛD-Adv	Pre-Enc	Balance	FY 2014	FY 2015	FY 2016	FY 2017	FY 2018	FY 2019	6 Yr Total
GO Bonds - New (0300)		0	0	0	0	. 0	9,880	. 0	0	0	0	9,880
TOTALS	0	0	0	- 0	0		9 880			Δ.		0.000

Additional Appropriation Data	
First Appropriation FY	
Original 6-Year Budget Authority	0
Budget Authority Thru FY 2013	0
FY 2013 Budget Authority Changes	0
Current FY 2013 Budget Authority	0
Budget Authority Request for FY 2014	9.880
Increase (Decrease)	9.880

Actual

Expenditure (+) or Cost Reduction (-)	FY 2014	FY 2015	FY 2016	FY 2017	FY 2018	FY 2019	6 Year Total
Personnel Services	0	170	178	187	197	207	939
Materials/Supplies	0	12	13	14	14	15	68
Fixed Costs	0	147	154	162	170	179	813
Contractual Services	0	35	36	38	40	42	191
IT	0	13	14	15	15	16	73
TOTAL	0	377	396	416	437	458	2,084

Willestone Data	Projected
Environmental Approvals	04/15/2015
Design Start (FY)	01/05/2015
Design Complete (FY)	05/31/2015
Construction Start (FY)	06/30/2015
Construction Complete (FY) Closeout (FY)	08/31/2015
Groodbar (r 1)	

Full Time Equivalent Data			
Object	FTE	FY 2014 Budget	% of Project
Personal Services	0.0	Ō	0.0
Non Personal Services	0.0	0	0.0

# AM0-YY106-WASHINGTON-METRO MODERNIZATION/RENOVATION

Agency:

DISTRICT OF COLUMBIA PUBLIC SCHOOLS (GA0)

Implementing Agency:

DEPARTMENT OF GENERAL SERVICES (AM0)

Project No:

Ward:

1

Location:

355 W STREET NW

Facility Name or Identifier: WASHINGTON METROPOLITAN HS

Status:

In multiple phases

Useful Life of the Project:

Estimated Full Funding Cost:\$10,917,000

#### **Description:**

The Washington Metropolitan HS Modernization project involves the modernization and renovation of this school using a systemic/phased approach consisting of three phases. Each phase is spaced out over multiple fiscal years. The modernization will include classroom renovations; mechanical, electrical, window, and plumbing replacements; restoration of the exterior, new roofing; other interior improvements; new fixtures, furniture, and equipment; and IT upgrades.

#### Justification:

This project was included in the Master Facilities Plan adopted by Section 4111 of the Fiscal Year 2011 Budget Support Act of 2010. Improved learning environments contribute to student achievement. This project aligns with Sustainable DC Actions: Equity and Diversity 1.1 and Built Environment 3.5.

### **Progress Assessment:**

#### Related Projects:

(Dollars in Thousands)

Closeout (FY)

(DOCTORD WE THOUGHTO	,											
	Funding By Phase	- Prior Fund	ing		F	roposed Fi	unding					
Phase	Aliotments	Spent E	nc/ID-Adv	Pre-Enc	Balance	FY 2014	FY 2015	FY 2016	FY 2017	FY 2018	FY 2019	6 Yr Total
(04) Construction	0	0	_ 0	0	0	0	0	6,892	0	0_	4,025	10,917
TOTALS	0	0	0	0	0	0	0	6,892	0	0	4,025	10,917
	Funding By Source	- Prior Func	ding	-	F	roposed Fi	unding					
Source	Allotments	Spent E	nc/ID-Adv	Pre-Enc	Balance	FY 2014	FY 2015	FY 2016	FY 2017	FY 2018	FY 2019	6 Yr Totai
GO Bonds - New (0300)	0		_ 0	0	0	0	0	6,892	. 0	0	4,025	10,917
TOTALS	0	0	0					6.892	Ō		4.025	10 917

Additional Appropriation	Data		Estimated Operat	ing Imp	act Sumi	nary		•	
First Appropriation FY Original 6-Year Budget Authorit		2012 3,473	Expenditure (+) or Cost Reduction (-)			FY 2016			
Budget Authority Thru FY 2013 FY 2013 Budget Authority Chan Current FY 2013 Budget Author Budget Authority Request for FY	ges ity	7,192 0 7,192 10,917	Personnel Services Materials/Supplies Fixed Costs Contractual Services	0 0	0 0	85 17 200 47	89 18 210 49	94 19 221 52	98 19 232 55
Increase (Decrease)	. 2411	3,725	TOTAL	0	0	18 367	19 386	20 <b>405</b>	21 <b>425</b>
Milestone Data	Projected	Actual	Full Time Equival	ent Data	1			-	
Environmental Approvals Design Start (FY) Design Complete (FY) Construction Start (FY) Construction Complete (FY)	04/15/2016 01/15/2016 05/31/2016 06/30/2016 08/31/2022		Object Personal Services Non Personal Service	s		FTE 0.0 0.0	FY 201	4 Budget 0 0	% of

# AM0-YY197-WATKINS ES MODERNIZATION/RENOVATIONS

Agency:

DISTRICT OF COLUMBIA PUBLIC SCHOOLS (GA0)

Implementing Agency:

DEPARTMENT OF GENERAL SERVICES (AM0)

Project No:

YY197

Ward:

6

Location:

400 12TH STREET SE

Facility Name or Identifier: WATKINS ES

Status:

In multiple phases

Useful Life of the Project:

Estimated Full Funding Cost:\$16,997,000

#### **Description:**

The Watkins ES Modernization project involves the modernization and renovation of this school using a systemic/phased approach consisting of three phases. Each phase is spaced out over multiple fiscal years. The modernization will include classroom renovations; mechanical, electrical, window, and plumbing replacements; restoration of the exterior; new roofing; other interior improvements; new fixtures, furniture, and equipment; and IT upgrades.

#### Justification:

This project was included in Master Facilities Plan adopted by Section 4111 of the Fiscal Year 2011 Budget Support Act of 2010. Improved learning environments contribute to student achievement. This project aligns with Sustainable DC Actions: Equity and Diversity 1.1 and Built Environment

#### **Progress Assessment:**

#### **Related Projects:**

(Donais in Thousand	13 <i>)</i>												
	Funding By Phase -	Funding By Phase - Prior Funding				Proposed Funding							
Phase	Allotments	Spent Enc/	D-Adv	Pre-Enc	Balance	FY 2014	FY 2015	FY 2016	FY 2017	FY 2018	FY 2019	6 Yr Total	
(04) Construction	0	0	0	0	0	1,000	8,953	0	0	0	7,044	16,997	
TOTALS	0	0	0	0	0	1,000	8,953	0	0	0	7,044	16,997	
	Funding By Source	Prior Fundin	g		F	roposed F	unding						
Source	Alfotments	Spent Enc/	D-Adv	Pre-Enc	Balance	FY 2014	FY 2015	FY 2016	FY 2017	FY 2018	FY 2019	6 Yr Total	
GO Bonds - New (0300)		0	0	0	0	1,000	8,953	0	0	0	7,044	16,997	
TOTALS	0	0	0	0	0	1,000	8,953	0	0	0	7,044	16,997	

First Appropriation FY	2012
Original 6-Year Budget Authority	11,100
Budget Authority Thru FY 2013	10,638
FY 2013 Budget Authority Changes	ď
Current FY 2013 Budget Authority	10,638
Budget Authority Request for FY 2014	16,997
Increase (Decrease)	6.359

Projected	Actua
04/15/2015	
01/05/2015	
05/31/2015	
06/30/2015	
08/31/2022	
	04/15/2015 01/05/2015 05/31/2015 06/30/2015

Estimated Operating Impact Summary										
Expenditure (+) or Cost Reduction (-)	FY 2014	FY 2015	FY 2016	FY 2017	FY 2018	FY 2019	6 Year Total			
Personnel Services	0	85	89	94	98	103	470			
Materials/Supplies	0	13	14	14	15	16	72			
Fixed Costs	0	155	162	171	179	188	855			
Contractual Services	0	36	38	40	42	44	201			
IT	0	14	15	15	16	17	77			
TOTAL	0	303	318	334	351	368	1,674			

Full Time Equivalent Data			
Object	FTE	FY 2014 Budget	% of Project
Personal Services	0.0	_ 0	0.0
Non Personal Services	0.0	1.000	100.0

# AM0-YY173-WEST ES MODERNIZATION/RENOVATION

Agency:

DISTRICT OF COLUMBIA PUBLIC SCHOOLS (GA0)

Implementing Agency:

DEPARTMENT OF GENERAL SERVICES (AM0)

Project No:

YY173

Ward:

Location:

1333 FARRAGUT STREET NW

Facility Name or Identifier:

WEST EC

Status:

In multiple phases

Useful Life of the Project:

30

Estimated Full Funding Cost:\$24,880,000

#### Description:

The West ES Modernization project involves the modernization and renovation of this school using a systemic/phased approach consisting of three phases. Each phase is spaced out over multiple fiscal years. The modernization will include classroom renovations; mechanical, electrical, window, and plumbing replacements; restoration of the exterior; new roofing, other interior improvements, new fixtures, furniture, and equipment; and IT upgrades.

#### Justification:

This project was included in the Master Facilities Plan adopted by Section 4111 of the Fiscal Year 2011 Budget Support Act of 2010. Improved learning environments contribute to student achievement. This project aligns with Sustainable DC Actions: Equity and Diversity 1.1 and Built Environment 3.5.

#### **Progress Assessment:**

#### **Related Projects:**

(Dollars in Th

(Dollars in Thousand	S)											
	Funding By Phase	Funding By Phase - Prior Funding					Proposed Funding					
Phase	Allotments	Spent Er	nc/ID-Adv	Pre-Enc	Balance	FY 2014	FY 2015	FY 2016	FY 2017	FY 2018	FY 2019	6 Yr Tota
(04) Construction	0	0	0	0	0	6,799	12,557	0	0	0	5,524	24,880
TOTALS	0	0	0	0	0	6,799	12,557	0	0	0	5,524	24,880
	Funding By Source	- Prior Fund	ling		F	roposed F	unding					
Source	Allotments	Spent Er	nc/ID-Adv	Pre-Enc	Balance	FY 2014	FY 2015	FY 2016	FY 2017	FY 2018	FY 2019	6 Yr Tota
GO Bonds - New (0300)	0	0	0		0	6,799	12,557	0	0	0	5,524	24,880
TOTALS		0	_			6 700	12 557				5 524	24 880

Additional Appropriation	ı Data	_	Estimated Operat	ing Imp	act Sum	mary			
First Appropriation FY Original 6-Year Budget Authority Budget Authority Thru FY 2013 FY 2013 Budget Authority Changes Current FY 2013 Budget Authority Budget Authority Request for FY 2014	ty nges rity	2012 10,301 5,253 0 5,253 24,880	Expenditure (+) or Cost Reduction (-) Personnel Services Materials/Supplies Fixed Costs Contractual Services	85 13 155 37 14	FY 2015 89 14 163 38 15	94 14 171 40 15	98 15 180 42 16	FY 2018 103 16 189 44 17	108 17 198 47 18
Increase (Decrease)		19,627	TOTAL	304	319	335	352	369	388
Milestone Data Environmental Approvals	Projected 04/14/2014	Actual	Full Time Equiva Object	lent Data	<u> </u>	FTE	FY 201	4 Budget	% of P

# AM0-WT337-WHITTIER EC MODERNIZATION/RENOVATION

Agency:

DISTRICT OF COLUMBIA PUBLIC SCHOOLS (GA0)

Implementing Agency:

DEPARTMENT OF GENERAL SERVICES (AM0)

Project No:

WT337

Ward:

4

Location:

**424 SHERIDAN STREET NW** 

Facility Name or Identifier:

WHITTIER EC In multiple phases

Status:

Useful Life of the Project:

Estimated Full Funding Cost:\$14,423,000

#### **Description:**

The Whittier EC Modernization project involves the modernization and renovation of this school using a systemic/phased approach consisting of three phases. Each phase is spaced out over multiple fiscal years. The modernization will include a cafeteria addition, classroom renovations, mechanical, electrical, window and plumbing replacements; restoration of the exterior; new roofing; other interior improvements; new fixtures, furniture, and equipment; and IT upgrades.

#### Justification:

This project was included in the Master Facilities Plan adopted by Section 4111 of the Fiscal Year 2011 Budget Support Act of 2010. Improved learning environments contribute to student achievement. This project aligns with Sustainable DC Actions: Equity and Diversity 1.1 and Built Environment 3.5.

#### **Progress Assessment:**

#### Related Projects:

(Dullars III Thousand	13 <i>)</i>											
	Funding By Phase -	Prior Fur	nding		P	roposed Fu	unding					
Phase	Allotments	Spent	Enc/ID-Adv	Pre-Enc	Balance	FY 2014	FY 2015	FY 2016	FY 2017	FY 2018	FY 2019	6 Yr Total
(01) Design	1	0	1	0	0	0	0	0	0	0	0	0
(04) Construction	2,345	2,228	31	0	86	_ 0	0	0	5,157	0_	6,920	12,077
TOTALS	2,346	2,228	32	0_	86	0	0	0	5,157	0	6,920	12,077
	Funding By Source	- Prior Fu	nding			roposed Fi	unding	-				
Source	Allotments	Spent	Enc/ID-Adv	Pre-Enc	Balance	FY 2014	FY 2015	FY 2016	FY 2017	FY 2018	FY 2019	6 Yr Totai
GO Bonds - New (0300)	2,346	2,228	32	0	86	0	0	0	5,157	0	6,920	12,077
TOTALS	2,346	2,228	32	0	86			- 0	5,157	0	6,920	12,077

Additional Appropriation Data	
First Appropriation FY	2012
Original 6-Year Budget Authority	11,396
Budget Authority Thru FY 2013	7,503
FY 2013 Budget Authority Changes	0
Current FY 2013 Budget Authority	7,503
Budget Authority Request for FY 2014	14,423
Increase (Decrease)	6,920

TOTAL	294	309	325	341	358	376	2,003
IT	13	14	15	15	16	17	9
Contractual Services	35	37	39	40	43	45	238
Fixed Costs	149	156	164	172	181	190	1,012
Materials/Supplies	12	13	14	14	15	16	85
Personnel Services	85	89	94	98	103	108	578
Expenditure (+) or Cost Reduction (-)	FY 2014	FY 2015	FY 2016	FY 2017	FY 2018	FY 2019	6 Year Total

Milestone Data	Projected
Environmental Approvals	04/15/2010
Design Start (FY)	01/15/2010
Design Complete (FY)	05/31/2010
Construction Start (FY)	06/30/2010
Construction Complete (FY)	08/31/2019
Closeout (EV)	

Full Time Equivalent Data			
Object	FTE	FY 2014 Budget	% of Project
Personal Services	0.0	¯ O	0.0
Non Personal Services	0.0	0	0.0

# AM0-SG106-WINDOW REPLACEMENT - DCPS

Agency:

DISTRICT OF COLUMBIA PUBLIC SCHOOLS (GA0)

Implementing Agency:

DEPARTMENT OF GENERAL SERVICES (AM0)

Project No:

SG106

Ward:

Location:

DISTRICT-WIDE

Facility Name or Identifier: VARIOUS

Status:

Ongoing Subprojects

Useful Life of the Project:

30

Estimated Full Funding Cost:\$34,468,000

#### Description:

This stabilization project encompasses small capital window projects and window replacement projects that are required to ensure that school facilities can operate efficiently and that the classroom environment is conducive to the academic advancement of DCPS students.

#### Justification:

Ongoing project.

#### **Progress Assessment:**

Ongoing project.

#### **Related Projects:**

None

(Dollars in Thousands)												
	Funding By Phase - Prior Funding					Proposed Funding						
Phase	Allotments	Spent	Enc/ID-Adv	Pre-Enc	Balance	FY 2014	FY 2015	FY 2016	FY 2017	FY 2018	FY 2019	6 Yr Total
(01) Design	75	25	44	0	7	0	0	0	0	0	0	0
(03) Project Management	28	0	9	0	19	0	0	0	0	0	0	0
(04) Construction	11,209	4,690	2,059		4,460	3,039	613	853	2,650	1,000	15,000	23,155
TOTALS	11,313	4,715	2,112	0	4,486	3,039	613	853	2,650	1,000	15,000	23,155
	Funding By Source -	Prior Fu	nding		P	roposed Fi	unding					
Source	Allotments	Spent	Enc/ID-Adv	Pre-Enc	Balance	FY 2014	FY 2015	FY 2016	FY 2017	FY 2018	FY 2019	6 Yr Total
GO Bonds - New (0300)	11,313	4,715	2,112	0	4,486	3,039	613	853	2,650	1,000	15,000	23,155
TOTALS	44 242	4 745	2 4 4 2		4 400	2.020	040	052	0.000	4.000	40 000	00 455

Additional Appropriati	on Data				
First Appropriation FY		2012			
Original 6-Year Budget Author	ority	11,219			
Budget Authority Thru FY 20	13	14,352			
FY 2013 Budget Authority Ch	0				
Current FY 2013 Budget Aut	hority	14,352			
<b>Budget Authority Request for</b>	FY 2014	34,468			
Increase (Decrease)		20,116			
Milestone Data	Projected	Actual			

Estimated Operating Impact Summary								
Expenditure (+) or Cost Reduction (-)	FY 2014	FY 2015	FY 2016	FY 2017	FY 2018	FY 2019	6 Yr Total	Τ
No estimated operating impact								

Wilestone Data	
Environmental Approvals	
Design Start (FY)	
Design Complete (FY)	
Construction Start (FY)	
Construction Complete (FY)	
Closeout (FY)	

Full Time Equivalent Data			
Object	FTE	FY 2014 Budget	% of Project
Personal Services	0.0	0	0.0
Non Personal Services	0.0	3,039	100.0

# (HA0) DEPARTMENT OF PARKS AND RECREATION

#### **MISSION**

The Department of Parks and Recreation enhances the quality of life and wellness of DC residents and visitors by providing equal access to affordable and quality recreational services by organizing programs, activities and events, as well as by building and maintaining safe and beautiful open spaces and recreational amenities.

#### SCOPE

The DPR manages and maintains 358 parks, including 69 recreation facilities, 78 playgrounds, 40 aquatic centers, and hundreds of play courts, athletic fields, and green spaces. The Department offers recreational athletic, educational, aquatic, environmental, nutritional services, senior, teen, therapeutic, and youth development programs.

#### CAPITAL PROGRAM OBJECTIVES

- 1. Provide accessible, safe and nurturing environments to support high quality, outcomes-based recreational programming.
- 2. Provide sustainable indoor and outdoor recreational spaces.
- 3. Enhance customer experience by modernizing and maintaining existing facilities in excellent condition.
- 4. Align the capital budget to ensure funding of projects from planning and design, through construction.
- 5. Provide modern and efficient vehicle fleet to support programming.

#### HIGHLIGHTS OF RECENT ACCOMPLISHMENTS

New recreation centers: Completed 4 new or renovated recreation centers at Ft. Stanton Recreation Center, Park View Recreation Center, Raymond Recreation Center and Bald Eagle Recreation Center and Boxing Annex. Continued efforts to construct new recreation centers at Barry Farm Recreation and Aquatic Center, Friendship Recreation Center, and Ridge Road Recreation Center.

Renovated playgrounds and parks: Established playground scorecard and evaluation process to determine capital enhancements. Launched PlayDC to replace 23 existing playgrounds across the District with modern, intergenerational play spaces focused on sustainability and accessibility.

New community gardens: Installed new community gardens in all wards, including Park View Recreation Center, Palisades Recreation Center, Ft. Stevens Recreation Center, Harry Thomas Recreation Center, Lansburgh Park, Hillcrest Recreation Center, Ft. Greble, and Douglass Recreation Center

#### Elements on this page of the Agency Summary include:

- Funding Tables: Past budget allotments show the allotment balance, calculated as allotments received to date less all obligations (the sum of expenditures, encumbrances, intra-District advances and pre-encumbrances). Agencies are allowed to encumber and pre-encumber funds up to the limit of a capital project's budget authority, which might be higher than allotments received to date. For this reason, a negative balance on a projectsheet does not necessarily indicate overspending or an anti-deficiency violation. A negative balance is permitted in this calculation of remaining allotment authority.
- Additional Appropriations Data (\$000): Provides a summary of the budget authority over the life of the project. The table can be read as follows:
  - , Original 6-Year Budget Authority: Represents the authority from the fiscal year in which budget was first appropriated through the next 5 years.
  - , Budget Authority Thru FY 2018: Represents the lifetime budget authority, including the 6 year budget authority for FY 2013 through 2018
  - . FY 2013 Budget Authority Revisions: Represents the changes to the budget authority as a result of reprogramming, redirections and rescissions (also reflected in Appendix F) for the current fiscal year.
  - 6-Year Budget Authority Thru 2018: This is the total 6-year authority for FY 2013 through FY 2018 including changes from the current fiscal year.
  - , Budget Authority Request for 2014 through 2019 : Represents the 6 year budget authority for 2014 through 2019
  - Increase (Decrease): This is the change in 6 year budget requested for FY 2014 FY 2019 (change in budget authority is shown in Appendix A).
- Estimated Operating Impact: If a project has operating impacts that the agency has quantified, the effects are summarized in the respective year of impact
- FTE Data (Total budget in FTE Table might differ from actual budget due to rounding): Provides the number for Full Time Equivalent (FTE) employees approved as eligible to be charged to capital projects by, or on behalf of, the agency. Additionally it provides the total budget for these employees (Personal Services), the non personnel portion of the budget in the agency's capital plan and, the percentage of the agency CIP budget from either expense category.
- Facility Location Map: For those agencies with facilities projects, a map reflecting projects and their geographic location within the District of Columbia.

(Dollars in Thousands)

	Funding By Ph	ase - Prior	Funding		P	oposed F	unding							
Phase	Allotments	Spent	Enc/ID-Adv	Pre-Enc	Balance	FY 2014	FY:	2015	FY 2016	FY 20	17 F	2018	FY 2019	6 Yr Total
(01) Design	15,245	10,671	1,061	2,556	956	4,409	) 2	,500	0		0	0	0	6,909
(02) SITE	3,125	0	0	3,125	0	(	)	0	0		0	0	0	0
(03) Project Management	16,657	14,008	1,525	240	884	(	)	0	0		0	0	0	0
(04) Construction	218,349	131,385	19,507	60,552	6,905	47,082	33	165	20,300	16,30	00 '	14,800	18,675	150,322
(05) Equipment	7,041	6,334	308	308	90	(	)	0	0		0	0	0	0
TOTALS	260,417	162,399	22,401	66,782	8,834	51,491	35	,665	20,300	16,30	90 '	14,800	18,675	157,232
	Funding By So	urce - Prio	r Funding		Pi	oposed F	unding							
Source	Allotments	Spent	Enc/ID-Adv	Pre-Enc	Balance	FY 2014	FY:	2015	FY 2016	FY 20°	17 F)	/ 2018	FY 2019	6 Yr Total
GO Bonds - New (0300)	250,048	157,779	22,096	64,854	5,320	51,191	35	,365	20,000	16,00	00	9,500	18,375	150,432
Pay Go (0301)	8,914	3,695	74	1,652	3,492	300	)	300	300	30	00	300	300	1,800
Equipment Lease (0302)	1,178	925	231	0	22	C	)	0	0		0	0	0	0
Private Donations (0306)	0	0	0	0	0	(	)	0	0		0	5,000	0	5,000
Local Transportation Revenue (0330)	277	0	0	277	0	(	)	0	0		0	0	0	0
TOTALS	260,417	162,399	22,401	66,782	8,834	51,49	35	,665	20,300	16,30	00	14,800	18,675	157,232
Additional Appropriation	on Data			stimated Operat	ing Impa	t Summa	rv							
First Appropriation FY Original 6-Year Budget Aut			1998 I	xpenditure (+) o cost Reduction (-	EV 2014	FY 2015		FY 2017	FY 2018	FY 2019	6 Year Total			
Budget Authority Thru FY 2				ersonnel Services	2,126	2,318	2,434	2,555		1,193	13,307			
FY 2013 Budget Authority				aterials/Supplies	18	19	20	21	22	23	121			
Reprogrammings YTD for				ced Costs	290	319	335	375		240	1,928			
Current FY 2013 Budget A				ontractual Services		210	235	265		168	1,364			
Budget Authority Request I	for FY 2014		417,649 IT		16	17	18	19		21	111			
Increase (Decrease)				uipment	147	154	162	166		187	995			
			TO	OTAL	2,782	3,037	3,203	3,401	3,571	1,832	17,826			

Object
Personal Services
Non Personal Services

FTE FY 2014 Budget 1.0 109

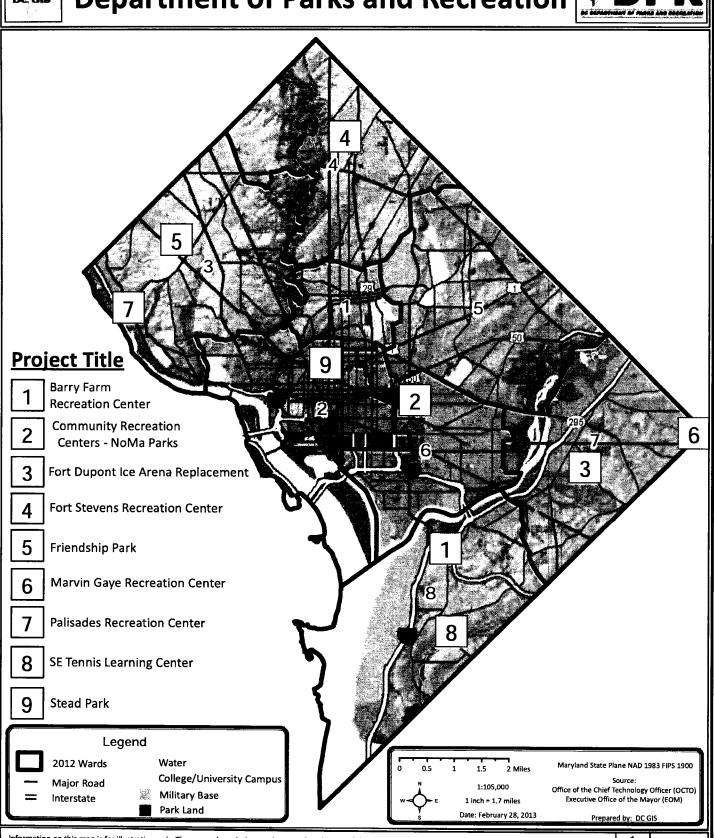
51,382

0.0



# Department of Parks and Recreation





Information on this map is for illustration only. The user acknowledges and agrees that the use of this information is at the sole risk of the user. No endorsement, liability, or responsibility for information or opinions expressed are assumed or accepted by any agency of the District of Columbia Government.



octo

# **AM0-QE511-ADA COMPLIANCE**

Agency:

DEPARTMENT OF PARKS AND RECREATION (HA0)

Implementing Agency:

DEPARTMENT OF GENERAL SERVICES (AM0)

Project No:

OE511

Ward:

Location:

**DISTRICT-WIDE** 

Facility Name or Identifier:

**VARIOUS** 

Status:

In multiple phases

Useful Life of the Project:

Estimated Full Funding Cost:\$4,758,000

Description:

DPR facilities were part of facility condition assessments in 2009. As part of each building assessment, an ADA checklist was developed. General improvements funds are being requested to ensure that the agency brings recreation facilities up to ADA compliance. It is the Department's mission to ensure that recreational opportunities are available to all residents, including those with physical challenges. This project will include, but not be limited to the following work in accordance with DPR's standards: (1) Examination of the existing conditions; (2) Construction document preparation; (3) Field inspections; and (4) Renovations/construction as needed to comply with ADA standards.

#### Justification:

DPR needs to bring more facilities into compliance with the Americans with Disabilities Act, and make more centers accessible to all citizens of the District. Projects may include constructing additional ramps, expanding door ways where necessary, installing compliant signage, and ensuring accessible restrooms.

#### **Progress Assessment:**

Funding for this project began in FY 2008. DPR has made significant improvements to the Ward 7 Therapuetic Center. All of DPR's polling sites were made accessible for the September 2010 primary election.

#### **Related Projects:**

None.

(Dollars in Thousands)

	Funding By Phase -	Prior Fu	nding		) F	roposed Fi	unding					
Phase	Allotments	Spent	Enc/ID-Adv	Pre-Enc	Balance	FY 2014	FY 2015	FY 2016	FY 2017	FY 2018	FY 2019	6 Yr Total
(01) Design	146	50	14	0	82	0	0	0	0	0	0	0
(03) Project Management	36	0	0	0	36	0	0	0	0	0	0	0
(04) Construction	1,575	132	375	73	995	1,500	1,500	0	0	0	0	3,000
TOTALS	1,758	182	390	73	1,113	1,500	1,500	0	. 0	0	0	3,000
	Funding By Source -	Prior Fu	inding			roposed Fi	unding					
Source	Allotments	Spent	Enc/ID-Adv	Pre-Enc	Balance	FY 2014	FY 2015	FY 2016	FY 2017	FY 2018	FY 2019	6 Yr Total
GO Bonds - New (0300)	1,758	182	390	73	1,113	1,500	1,500	0	0	0	0	3,000
TOTALS	1,758	182	390	73	1,113	1,500	1,500	0	0	0	0	3,000

Additional Appropriation Data	
First Appropriation FY	2012
Original 6-Year Budget Authority	4,358
Budget Authority Thru FY 2013	16,108
FY 2013 Budget Authority Changes	0
Current FY 2013 Budget Authority	16,108
Budget Authority Request for FY 2014	4,758
Increase (Decrease)	-11,350

Estimated Operating Impact Summary							
Expenditure (+) or Cost Reduction (-)	FY 2014	FY 2015	FY 2016	FY 2017	FY 2018	FY 2019	6 Yr Total
No estimated operating impact							

Milestone Data	Projected	Actual
Environmental Approvals		
Design Start (FY)		
Design Complete (FY)		
Construction Start (FY)	10/01/2011	
Construction Complete (FY)	09/30/2017	
Closeout (FY)	12/31/2018	

Full Time Equivalent Data			
Object	FTE	FY 2014 Budget	% of Project
Personal Services	0.0	0	0.0
Non Personal Services	0.0	1,500	100.0

# AM0-ON702-ATHLETIC FIELD AND PARK IMPROVEMENTS

Agency: DEPARTMENT OF PARKS AND RECREATION (HA0)

Implementing Agency: DEPARTMENT OF GENERAL SERVICES (AM0)

Project No: QN702

Ward:

Location: DISTRICT WIDE

Facility Name or Identifier: VARIOUS

Status: Ongoing Subprojects

Useful Life of the Project: 8

Estimated Full Funding Cost: \$5,036,000

#### **Description:**

Athletic fields, parks, playgrounds, and play courts around the District of Columbia are in need of major renovation and redevelopment. This project will allow DPR to make improvements to much of its inventory. [DPR will be able to standardize ball fields, redevelop athletic fields with new field surfaces, install new play ground equipment and resurface outdoor play courts across the District of Columbia. DPR will continue its efforts in lighting restoration to ensure improved security and maximum use of facilities.

#### Justification

Funding is needed to continually improve athletic fields, parks, and playgrounds across the District. These amenities are critical to DPR's mission to provide safe recreational opportunities for District residents. This project aligns with SustainableDC Action: Health and Wellness 1.1.

#### Progress Assessment:

Since FY2008, DPR has made significant improvements to its athletic field inventory across the District. DPR has also focused on refurbishing new park, play court, and playground amenities to bring safe recreational environments to our residents.

#### **Related Projects:**

Athletic Field and Park Improvements are on-going.

(Dollars in Thousands)

Allotments 355	Spent En	nc/ID-Adv 321	Pre-Enc 0	Balance 9	FY 2014 0	FY 2015 0	FY 2016 0	FY 2017 0	FY 2018 0	FY 2019 0	6 Yr Total
	24	321	0	9	0	0	0	0	0	0	C
00											
90	18	0	0	72	0	0	0	0	٥	0	C
591	307	254	30	0	2,000	2,000	_ 0	0	0	0	4,000
1,036	349	575	30	81	2,000	2,000	0	0	0	0	4,000
	591	591 307	591 307 254	591 307 254 30	59130725400	591         307         254         30         0         2,000           1,036         349         575         30         81         2,000	591 307 254 30 0 2,000 2,000	591         307         254         30         0         2,000         2,000         0           1,036         349         575         30         81         2,000         2,000         0	591         307         254         30         0         2,000         2,000         0         0           1,036         349         575         30         81         2,000         2,000         0         0	<u>591 307 254 30 0 2,000 2,000 0 0 0</u>	591         307         254         30         0         2,000         2,000         0         0         0         0           1,036         349         575         30         81         2,000         2,000         0         0         0         0         0

F	unding By Source -	Prior Fundi	ing		P	roposed Fu	ınding					
Source	Allotments	Spent En	c/ID-Adv	Pre-Enc	Balance	FY 2014	FY 2015	FY 2016	FY 2017	FY 2018	FY 2019	6 Yr Total
GO Bonds - New (0300)	1,036	349	575	30	81	2,000	2,000	0	0	0	0	4,000
TOTALS	1,036	349	575	30	81	2,000	2,000	0	0	0	0	4,000

Additional Appropriation Data	
First Appropriation FY	2012
Original 6-Year Budget Authority	1,036
Budget Authority Thru FY 2013	4,036
FY 2013 Budget Authority Changes	0
Current FY 2013 Budget Authority	4,036
Budget Authority Request for FY 2014	5,036
Increase (Decrease)	1,000

Expenditure (+) or Cost Reduction (-)	FY 2014	FY 2015	FY 2016	FY 2017	FY 2018	FY 2019	6 Year Total
Equipment	25	26	28	_29	30	32	170
TOTAL	25	26	28	29	30	32	170

Milestone Data	Projected	Actual
Environmental Approvals		
Design Start (FY)		
Design Complete (FY)		
Construction Start (EV)		

Full Time Equivalent Data			
Object	FTE	FY 2014 Budget	% of Project
Personal Services	0.0	¯ O	0.0
Non Personal Services	0.0	2,000	100.0

Construction Complete (FY)
Closeout (FY)
09/30/2017

# AM0-QS541-BARRY FARM RECREATION CENTER

Agency:

DEPARTMENT OF PARKS AND RECREATION (HA0)

Implementing Agency:

DEPARTMENT OF GENERAL SERVICES (AM0)

Project No:

QS541

8

Ward:

1230 SUMNER ROAD, SE

Location:

Facility Name or Identifier: BARRY FARM RECREATION CENTER

Status:

Ongoing Subprojects

Useful Life of the Project:

Estimated Full Funding Cost: \$7,700,000

#### Description:

This project will coincide with the New Communities development at Barry Farm. The new recreation center will help expand the recreational, leisure, and education opportunities for residents because the existing facility is not meeting the needs of the community. The design for this new facility includes multi-purpose rooms, a fitness room, a senior room, and a computer lab. Exterior elements include a new athletic field, indoor swimming pool, and playground.

#### Justification:

The community currently lacks the recreational and educational amenities needed to serve its population, which is why this project is necessary. This project aligns with Sustainable DC Action: Health and Wellness 1.1.

#### **Progress Assessment:**

The construction phase of the project will begin in spring 2013.

#### Related Projects:

None.

)											
Funding By Phase -	Prior Fur	nding		- F	Proposed Fu	unding					
Allotments	Spent	Enc/ID-Adv	Pre-Enc	Balance	FY 2014	FY 2015	FY 2016	FY 2017	FY 2018	FY 2019	6 Yr Total
1,315	1,016	299	0	0	6,385_	0	0	0_	0_	. 0	6,385
1,315	1,016	299	0	0	6,385	0	0	0		0	6,385
Funding By Source -	Prior Fu	nding			Proposed Fu	inding					
Allotments	Spent	Enc/ID-Adv	Pre-Enc	Balance	FY 2014	FY 2015	FY 2016	FY 2017	FY 2018	FY 2019	6 Yr Total
1,315	1,016	299	0	0	6,385	0			0_	_ 0	6,385
1,315	1,016	299	0	0	6,385	0	0	0	0	0	6,385
	Funding By Phase - Allotments 1,315 1,315 Funding By Source - Allotments 1,315	Funding By Phase - Prior Fur Allotments Spent 1,315 1,016 1,315 1,016 Funding By Source - Prior Fur Allotments Spent 1,315 1,016	Funding By Phase - Prior Funding   Allotments   Spent Enc/ID-Adv   1,315   1,016   299	Funding By Phase - Prior Funding   Allotments   Spent Enc/ID-Adv   1,315   1,016   299   0	Funding By Phase - Prior Funding	Proposed Funding By Phase - Prior Funding   Proposed Funding By Phase - Prior Funding   Pre-Enc   Balance   FY 2014	Proposed Funding   Proposed Funding   Proposed Funding	Funding By Phase - Prior Funding   Proposed Funding   Proposed Funding	Proposed Funding   Proposed Fu	Proposed Funding   Proposed Fu	Proposed Funding   Proposed Fu

Additional Appropriation Data	
First Appropriation FY	2012
Original 6-Year Budget Authority	1,315
Budget Authority Thru FY 2013	4,000
FY 2013 Budget Authority Changes	
Reprogrammings YTD for FY 2013	0
Current FY 2013 Budget Authority	4,000
Budget Authority Request for FY 2014	7,700
Increase (Decrease)	3,700

Milestone Data	Projected	Actual
Environmental Approvals		
Design Start (FY)	10/01/2010	10/01/2010
Design Complete (FY)	10/01/2011	
Construction Start (FY)	12/01/2011	
Construction Complete (FY)	12/30/2013	
Closeout (FY)	05/11/2014	

Estimated Operating Impact Summary								
Expenditure (+) or Cost Reduction (-)	FY 2014	FY 2015	FY 2016	FY 2017	FY 2018	FY 2019	6 Year Total	
Personnel Services	510	536	562	590	620	651	3,469	
Materials/Supplies	8	8	8	9	9	10	52	
Fixed Costs	92	97	102	107	112	118	627	
Contractual Services	28	29	31	32	34	35	189	
IT	8	9	9	10	10	10	56	
Equipment	31	33	34	32	38	40	208	
TOTAL	677	711	746	780	823	864	4,601	

Full Time Equivalent Data			
Object	FTE	FY 2014 Budget	% of Project
Personal Services	0.0	_ 0	0.0
Non Personal Services	0.0	6,385	100.0



# AM0-QM8DC-DOUGLAS COMMUNITY CENTER

Agency:

DEPARTMENT OF PARKS AND RECREATION (HA0)

Implementing Agency:

DEPARTMENT OF GENERAL SERVICES (AM0)

Project No:

QM8DC

Ward:

8

Location:

1898 STANTON TERRACE SE

Facility Name or Identifier: DOUGLAS COMMUNITY CENTER

Status:

Developing scope of work

Useful Life of the Project:

20

Estimated Full Funding Cost:\$1,000,000

Description:

This project consists of initial site planning and conceptual design for future upgrades to the community center facility and property.

#### Justification:

The recreation center is not open year-round, but is located adjacent to the recently modernized Leckie Elementary School. Students from the school use the recreation center and the playing fields and courts. Improvements are needed in order to encourage better use of the facility and the grounds.

# **Progress Assessment:**

New project.

#### **Related Projects:**

None

(Dollars	in	Thous	sands

Closeout (FY)

	Funding By Phase	- Prior Fu	nding		F	roposed Fr	unding					
Phase	Allotments	Spent	Enc/ID-Adv	Pre-Enc	Balance	FY 2014	FY 2015	FY 2016	FY 2017	FY 2018	FY 2019	6 Yr Total
(01) Design		0	0	. 0	. 0	500	500		0	0	0	1,000
TOTALS		0	0	0	0	500	500	0	0	0	0	1,000
	Funding By Source	- Prior Fu	inding		F	roposed F	unding					
Source	Allotments	Spent	Enc/iD-Adv	Pre-Enc	Balance	FY 2014	FY 2015	FY 2016	FY 2017	FY 2018	FY 2019	6 Yr Total
GO Bonds - New (0300)	0	0	0	0_		500	500	0_	0	0	0_	1,000
TOTALS			_			500	500	Λ.				1,000

Additional Appropriation Data	
First Appropriation FY	
Original 6-Year Budget Authority	0
Budget Authority Thru FY 2013	0
FY 2013 Budget Authority Changes	0
Current FY 2013 Budget Authority	0
Budget Authority Request for FY 2014	1,000
Increase (Decrease)	1,000

Estimated Operating Impact Summary							
Expenditure (+) or Cost Reduction (-)	FY 2014	FY 2015	FY 2016	FY 2017	FY 2018	FY 2019	6 Yr Total
No estimated operating impact							

Milestone Data	Projected	Actual
Environmental Approvals		
Design Start (FY)	10/01/2013	
Design Complete (FY)	09/30/2014	
Construction Start (FY)		
Construction Complete (FY)		

a l	Full Time Equivalent Data			
	Object	FTE	FY 2014 Budget	% of Project
	Personal Services	0.0	0	0.0
	Non Personal Services	0.0	500	100.0

# AM0-OD738-FORT DUPONT ICE ARENA REPLACEMENT

Agency:

DEPARTMENT OF PARKS AND RECREATION (HA0)

Implementing Agency:

DEPARTMENT OF GENERAL SERVICES (AM0)

Project No:

**OD738** 

Ward:

7

Location:

3779 ELY PLACE SE

Facility Name or Identifier: FORT DUPONT ICE ARENA

Status:

Ongoing Subprojects

Useful Life of the Project:

Estimated Full Funding Cost:\$21,125,000

This project will fund design development and construction for the modernization and possible expansion of the Fort Dupont Ice Arena in Ward 7. The Friends of Fort Dupont Ice Arena will raise private donations to assist the project funding.

The existing ice arena was constructed in 1976 as a temporary facility celebrating the American Bicentennial. It is a heavily used recreational facility but is beyond its useful life.

#### **Progress Assessment:**

In 2010 the National Park Service transferred property in Fort Dupont Park to the District of Columbia. A portion of the property serves as the location of the Baseball Academy to be constructed by the Washington Convention and Sports Authority (Events DC) and the Washington Nationals Foundation. The Fort Dupont Ice Arena is on the remaining portion of the property along with a shared surface parking lot.

#### Related Projects:

N/A.

(Dollars in Thousands)

(Donais in Thousand	is)											
	Funding By Phase -	Prior Fundir	ıg		P	roposed Fi	unding					
Phase	Allotments	Spent End	/ID-Adv	Pre-Enc	Balance	FY 2014	FY 2015	FY 2016	FY 2017	FY 2018	FY 2019	6 Yr Total
(03) Project Management	20	7	13	0	0	0	0	0	0	0	0	0
(04) Construction	730	0	0	730_	0	0	1,500	1,000	8,000	9,500	375	20,375
TOTALS	750	7	13	730	. 0	0	1,500	1,000	8,000	9,500	375	20,375
	Funding By Source -	Prior Fundi	ng		Р	roposed Fi	unding					
Source	Allotments	Spent End	/ID-Adv	Pre-Enc	Balance	FY 2014	FY 2015	FY 2016	FY 2017	FY 2018	FY 2019	6 Yr Total
GO Bonds - New (0300)	750	7	13	730	0	0	1,500	1,000	8,000	4,500	375	15,375
Private Donations (0306)	0	0	_0_	0		0	0	0	0	5,000	0	5,000
TOTALS	750	7	13	730	Ó	0	1.500	1 000	8.000	9.500	375	20.375

Additional Appropriation Data	
First Appropriation FY	2013
Original 6-Year Budget Authority	750
Budget Authority Thru FY 2013	750
FY 2013 Budget Authority Changes	0
Current FY 2013 Budget Authority	750
Budget Authority Request for FY 2014	21,125
Increase (Decrease)	20,375

Estimated Operating Impact Summary							
Expenditure (+) or Cost Reduction (-)	FY 2014	FY 2015	FY 2016	FY 2017	FY 2018	FY 2019	6 Yr Total
No estimated operating impact							

Milestone Data Environmental Approvals Design Start (FY)

Design Complete (FY)
Construction Start (FY) Construction Complete (FY) Closeout (FY)

Full Time Equivalent Data			
Object	FTE	FY 2014 Budget	% of Project
Personal Services	0.0	0	0.
Non Personal Services	0.0	0	0.

# AM0-Q10FG-FORT GREBLE RECREATION CENTER

Agency:

DEPARTMENT OF PARKS AND RECREATION (HA0)

Implementing Agency:

DEPARTMENT OF GENERAL SERVICES (AM0)

Project No:

Q10FG

Ward:

8

Location:

299 ELMIRA STREET SW

Facility Name or Identifier: FORT GREBLE RECREATION CENTER

Status:

Developing scope of work

Useful Life of the Project:

Estimated Full Funding Cost:\$1,000,000

#### Description:

Fort Greble Recreation Center is located adjacent to Leckie Elementary School. The center is not open year-round at the present time, although students and residents use the playing field and courts. This project involves a strategic land use and site plan, along with conceptual designs for the future rehabilitation of the recreation center.

#### Justification:

The center is underutilized because of its age and condition. This study will examine alternative approaches for modernization.

#### **Progress Assessment:**

# **Related Projects:**

None

	Ĺ	Dol	lars	in	Tho	usand	S
--	---	-----	------	----	-----	-------	---

(Source III viio abaili	<b></b> )											
	Funding By Phase	Prior Fundii	ng		P	roposed Fi	unding					
Phase	Allotments	Spent En	c/ID-Adv	Pre-Enc	Balance	FY 2014	FY 2015	FY 2016	FY 2017	FY 2018	FY 2019	6 Yr Total
(01) Design	0	0	0	0	0	0	1,000	0	0	0	0	1,000
TOTALS	0	0	0	0	0	0	1,000	0	0	0	0	1,000
	Funding By Source	- Prior Fundi	ng		P	roposed F	unding					
Source	Allotments	Spent En	c/ID-Adv	Pre-Enc	Balance	FY 2014	FY 2015	FY 2016	FY 2017	FY 2018	FY 2019	6 Yr Total
GO Bonds - New (0300)	0	0	0	. 0	0	0	1,000	0_	0_	0	0	1,000
TOTALS	0	0	0	. 0	0	0	1,000	0	0	0	0	1,000

Additional Appropriation Data	
First Appropriation FY	
Original 6-Year Budget Authority	0
Budget Authority Thru FY 2013	0
FY 2013 Budget Authority Changes	0
Current FY 2013 Budget Authority	0
Budget Authority Request for FY 2014	1,000
Increase (Decrease)	1,000

Estimated Operating Impact Summary			•				
Expenditure (+) or Cost Reduction (-)	FY 2014	FY 2015	FY 2016	FY 2017	FY 2018	FY 2019	6 Yr Total
No estimated operating impact							

Milestone Data	Projected
Environmental Approvals	
Design Start (FY)	
Design Complete (FY)	
Construction Start (FY)	
Construction Complete (FY)	
Closeout (FY)	

Actual	Full Time Equivalent Data			
	Object	FTE	FY 2014 Budget	% of Project
	Personal Services	0.0	0	0.0
	Non Personal Services	0.0	0	0.0

# AM0-QM8FT-FORT STEVENS RECREATION CENTER

Agency: DEPARTMENT OF PARKS AND RECREATION (HA0)

Implementing Agency: DEPARTMENT OF GENERAL SERVICES (AM0)

Project No: QM8FT

Ward: 4

Location: 1327 VAN BUREN ST. NW

Facility Name or Identifier: FORT STEVENS RECREATION CENTER

Status: Developing scope of work

Useful Life of the Project: 10

Estimated Full Funding Cost:\$1,000,000

#### Description:

The recreation and senior center at Fort Stevens are in need of stabilization. Funds will be used on small capital projects to stabilize and upgrade the facility. Conceptual design studies will be undertaken to determine what, if any, additional improvements are necessary.

#### Justification:

This recreation center is heavily used and is in need of capital improvements in order to sustain the level of use and activity.

#### **Progress Assessment:**

New project.

# **Related Projects:**

None

(Dollars in Thousands)

(Donas in Thousand	13)											
	Funding By Phase	- Prior Fundir	1g		F	Proposed F	unding					
Phase	Allotments	Spent End	/ID-Adv	Pre-Enc	Balance	FY 2014	FY 2015	FY 2016	FY 2017	FY 2018	FY 2019	6 Yr Total
(04) Construction	0	0	0	0	0	0	1,000	0	0	. 0	0	1,000
TOTALS	0	0	0	. 0	0	0	1,000	0	. 0	0	0	1,000
	Funding By Source	- Prior Fundi	ng		Į,	roposed F	unding					
Source	Allotments	Spent End	/ID-Adv	Pre-Enc	Balance	FY 2014	FY 2015	FY 2016	FY 2017	FY 2018	FY 2019	6 Yr Total
GO Bonds - New (0300)	0	0	0	0	0	0	1,000	0		0	0	1,000
TOTALS	0	0		0	0	0	1,000	0		0		1,000

Estimated Operating Impact Summary

Additional Appropriation Data	
First Appropriation FY	
Original 6-Year Budget Authority	0
Budget Authority Thru FY 2013	0
FY 2013 Budget Authority Changes	0
Current FY 2013 Budget Authority	0
Budget Authority Request for FY 2014	1,000
Increase (Decrease)	1.000

No estimated operating impact		

Milestone Data	FIUJEC
Environmental Approvals	
Design Start (FY)	
Design Complete (FY)	
Construction Start (FY)	
Construction Complete (FY)	
Closeout (FY)	

Full Time Equivalent Data			
Object	FTE	FY 2014 Budget	% of Project
Personal Services	0.0	0	0.0
Non Personal Services	0.0	0	0.0

# AM0-QN751-FRANKLIN SQUARE PARK

Agency:

DEPARTMENT OF PARKS AND RECREATION (HA0)

Implementing Agency:

DEPARTMENT OF GENERAL SERVICES (AM0)

Project No:

ON751

Ward:

2

Location:

950 13TH STREET NW

Facility Name or Identifier: FRANKLIN SQUARE PARK

Status:

Ongoing Subprojects

Useful Life of the Project:

Estimated Full Funding Cost:\$800,000

#### Description:

This project supports planning and design for renovations at Franklin Square Park, a National Park Service property.

### Justification:

Planning and conceptual design for renovations to the park will be considered for future federal funding that will serve to provide an enhanced park experience and increase property values of nearby commercial property. This project aligns with SustainableDC Action: Health and Wellness 1.1.

# **Progress Assessment:**

New Project.

# Related Projects:

N/A.

(Donats in Thousands)												
	Funding By Phase -	Prior Fund	ling		P	roposed Fi	unding					
Phase	Aliotments	Spent E	nc/ID-Adv	Pre-Enc	Balance	FY 2014	FY 2015	FY 2016	FY 2017	FY 2018	FY 2019	6 Yr Total
(01) Design	0	0	0	0	0	500	0	0	0	0	0	500
(04) Construction	300	0	300	0_	. 0	_ 0	0	0	0_	0	0	0
TOTALS	300	0	300	0	0	500	0	0	0	0	0	500
	Funding By Source -	Prior Fund	ding		P	roposed Fi	unding					
Source	Allotments	Spent E	nc/ID-Adv	Pre-Enc	Balance	FY 2014	FY 2015	FY 2016	FY 2017	FY 2018	FY 2019	6 Yr Total
GO Bonds - New (0300)		. 0	_300 _	0	0	500	0	0	_ 0_	_ 0_	0	500
TOTALS	300	0	300	- 0	0	500						500

Additional Appropriation Data	
First Appropriation FY	2013
Original 6-Year Budget Authority	300
Budget Authority Thru FY 2013	300
FY 2013 Budget Authority Changes	0
Current FY 2013 Budget Authority	300
Budget Authority Request for FY 2014	800
Increase (Decrease)	500

Estimated Operating Impact Summary								
Expenditure (+) or Cost Reduction (-)	FY 2014	FY 2015	FY 2016	FY 2017	FY 2018	FY 2019	6 Yr Total	
No estimated operation impact								

Milestone Data	Projected	Actual
Environmental Approvals		
Design Start (FY)		
Design Complete (FY)		
Construction Start (FY)		
Construction Complete (FY)		
Closeout (FY)		

Full Time Equivalent Data			
Object	FTE	FY 2014 Budget	% of Project
Personal Services	0.0	0	0.0
Non Personal Services	0.0	500	100.0

# AM0-QJ801-FRIENDSHIP PARK

Agency: DEPARTMENT OF PARKS AND RECREATION (HA0)

Implementing Agency: DEPARTMENT OF GENERAL SERVICES (AM0)

Project No: QJ801 Ward: 3

**Location:** 4500 VAN NESS STREET NW

Facility Name or Identifier: FRIENDSHIP PARK
Status: Ongoing Subprojects

Useful Life of the Project: 30

Estimated Full Funding Cost:\$5,500,000

### Description:

This project involves a design and construction of a new recreation center to expand and enhance program offerings. The new facility will include greater community utilization, greater access to restrooms, storage space for sporting equipment, and the ability to plan and offer supervised, managed increased programming for residents of all ages.

#### Justification:

This project is necessary because the existing facilty does not meet the needs of the surrounding community. This project aligns with Sustainable DC Action: Health and Wellness 1.1.

### **Progress Assessment:**

This project has not started as of yet.

# **Related Projects:**

None

(Donars in Thousand	3)											
	Funding By Phase -	Prior Fu	nding		Į.	roposed Fi	unding					
Phase	Alfotments	Spent	Enc/ID-Adv	Pre-Enc	Balance	FY 2014	FY 2015	FY 2016	FY 2017	FY 2018	FY 2019	6 Yr Totai
(03) Project Management	65	38	16	11	0	0	0	0	0	0	0	0
(04) Construction	4,935	_ 9	135	4,756	34	500	0	0	0	0	0	500
TOTALS	5,000	48	151	4,767	34	500	0	0	0	0	0	500
	Funding By Source -	Prior Fu	nding			roposed Fu	inding					
Source	Allotments	Spent	Enc/ID-Adv	Pre-Enc	Balance	FY 2014	FY 2015	FY 2016	FY 2017	FY 2018	FY 2019	6 Yr Total
GO Bonds - New (0300)	5,000	48	151	4,767	34	500	0	0	0	0	0	500
TOTALS	5,000	48	151	4,767	34	500	0	0	0	0	0	500

Additional Appropriation Data	
First Appropriation FY	2012
Original 6-Year Budget Authority	3,500
Budget Authority Thru FY 2013	5,000
FY 2013 Budget Authority Changes	. 0
Current FY 2013 Budget Authority	5,000
Budget Authority Request for FY 2014	5,500
Increase (Decrease)	500

Milestone Data	Projected	Actual
Environmental Approvals	<del>-</del>	
Design Start (FY)	06/01/2011	
Design Complete (FY)	12/31/2011	
Construction Start (FY)		

Dodgii Compicto (i i i	
Construction Start (FY)	
Construction Complete (FY)	
Closeout (FY)	

Estimated Operat	ing Impa	act Sum	mary				
Expenditure (+) or Cost Reduction (-)	FY 2014	FY 2015	FY 2016	FY 2017	FY 2018	FY 2019	6 Year Total
Personnel Services	85	89	93	98	103	108	578
Materials/Supplies	2	2	2	2	2	2	12
Fixed Costs	21	22	23	24	25	27	142
Contractual Services	5	5	5	6	6	6	33
IT	2	2	2	2	2	2	13
Equipment	_12	13	14	14	15	16	85
TOTAL	127	133	139	147	154	162	862

Full Time Equivalent Data			
Object	FTE	FY 2014 Budget	% of Project
Personal Services	0.0	0	0.0
Non Personal Services	0.0	500	100.0

### AM0-RG001-GENERAL IMPROVEMENTS - DPR

Agency:

DEPARTMENT OF PARKS AND RECREATION (HA0)

Implementing Agency:

DEPARTMENT OF GENERAL SERVICES (AM0)

Project No:

RG001

Ward:

Location:

DISTRICT-WIDE

Facility Name or Identifier: VARIOUS

Status:

Ongoing Subprojects

Useful Life of the Project:

Estimated Full Funding Cost:\$16,624,000

#### Description:

The General Improvements project ensures monies are available to address projects as they are identified, especially emergencies and unmet needs. This project includes urgent renovations to parks and recreation centers, replacement of water fountains, and major repairs, renovation, and installation of new heating, ventilating, and air conditioning (HVAC) systems at various DC Department of Parks and Recreation (DPR) facilities across the city. The project also addresses major repairs, renovation, and replacement of roofing systems at various DPR facilities across the city. Many DPR facilities have experienced major roof leakage indicating that their roofs are beyond repair and require replacement. This project ensures funding is available to remediate deteriorated landscape and protect resources from the damaging effects of storm water runoff. Also, DPR needs to bring more facilities into compliance with the Americans with Disabilities Act, and make more centers accessible to all citizens of the District by constructing additional ramps and expanding doorways where necessary.

#### Justification:

General improvement projects address conditions considered significant enough to require substantial capital improvement. These projects result in enhanced aesthetics and improved safety for District taxpayers. General Improvements spending on parks and recreation centers is consistent with the Agency's objective to preserve and enhance the District's public open spaces, athletic fields, and landscaped parks as well as making sound investments in DPR's facility inventory.

### Progress Assessment:

General Improvements are ongoing.

#### Related Projects:

QE511C ADA Compliance DPR

(Donald III I III abana	· ·											
	Funding By Phase -	Prior Fu	nding		F	roposed Fi	unding					
Phase	Allotments	Spent	Enc/ID-Adv	Pre-Enc	Balance	FY 2014	FY 2015	FY 2016	FY 2017	FY 2018	FY 2019	6 Yr Total
(01) Design	533	308	189	3	33	109	0	0	0	0	0	109
(03) Project Management	1,007	344	626	0	37	0	0	0	0	0	0	0
(04) Construction	5,334	1,180	3,052	806	296	5,776	2,665	300	300	300	300	9,641
TOTALS	6,874	1,833	3,867	809	366	5,885	2,665	300	300	300	300	9,750
	Funding By Source -	Prior Fu	ınding		P	roposed F	unding					
Source	Aflotments	Spent	Enc/ID-Adv	Pre-Enc	Balance	FY 2014	FY 2015	FY 2016	FY 2017	FY 2018	FY 2019	6 Yr Total
GO Bonds - New (0300)	6,774	1,833	3,867	809	266	5,585	2,365	0	0	0	0	7,950
Pay Go (0301)	100	0	0	0	100	300	300	300	300	300	300	1,800
TOTALS	6,874	1,833	3,867	809	366	5,885	2,665	300	300	300	300	9,750

Additional Appropriation Data	
First Appropriation FY	2012
Original 6-Year Budget Authority	66,364
Budget Authority Thru FY 2013	20,329
FY 2013 Budget Authority Changes	
Reprogrammings YTD for FY 2013	-1,550
Current FY 2013 Budget Authority	18,779
Budget Authority Request for FY 2014	16,624
Increase (Decrease)	-2,155

Estimated Operat	ing Impa	act Sum	nary				
Expenditure (+) or Cost Reduction (-)	FY 2014	FY 2015	FY 2016	FY 2017	FY 2018	FY 2019	6 Year Total
Personnel Services	85	89	94	98	103	108	578
Equipment	12	13	14	14	15	16	85
TOTAL	98	102	107	113	119	124	663

Milestone Data	Projected	Actual
Environmental Approvals		
Design Start (FY)		
Design Complete (FY)		
Construction Start (FY)	10/01/2011	
Construction Complete (FY)	09/30/2016	
Closeout (FY)	09/30/2017	

Full Time Equivalent Data			
Object	FTE	FY 2014 Budget	% of Project
Personal Services	1.0	109	1.9
Non Personal Services	0.0	5,776	98.1



# AM0-Q11HR-HILLCREST RECREATION CENTER

Agency:

DEPARTMENT OF PARKS AND RECREATION (HA0)

Implementing Agency:

DEPARTMENT OF GENERAL SERVICES (AM0)

Project No:

O11HR

Ward:

7

Location:

3100 DENVER STREET, SE

Facility Name or Identifier: HILLCREST RECREATION CENTER

Status:

Developing scope of work

Useful Life of the Project:

Estimated Full Funding Cost:\$500,000

**Description:** 

This project involves preliminary design for upgrades to the facility and the site.

Justification:

The adjacent school property, Winston ES, is being closed. Therefore, there may be opportunities for alternative uses of the site.

### **Progress Assessment:**

# **Related Projects:**

None

(Dollars in Thousand	ls)												
	Funding By Pha	se -	Prior Funding			F	roposed Fi	unding					
Phase	Allotmen	ts	Spent Enc/ID	)-Adv	Pre-Enc	Balance	FY 2014	FY 2015	FY 2016	FY 2017	FY 2018	FY 2019	6 Yr Total
(01) Design		0	. 0	0	0	0	0	500	0	0	0	0	500
TOTALS		0	0	Ò	0	0	0	500	0	0	0	0	500
	Funding By Sour	rce -	Prior Funding			F	roposed Fi	unding					
Source	Allotmen	rts	Spent Enc/ID	)-Adv	Pre-Enc	Balance	FY 2014	FY 2015	FY 2016	FY 2017	FY 2018	FY 2019	6 Yr Total
GO Bonds - New (0300)		0	0	0	0	0	0	500	0	0	0	0	500
TOTALS		$\overline{}$	0	_				500					500

Additional Appropriation Data	
First Appropriation FY	
Original 6-Year Budget Authority	0
Budget Authority Thru FY 2013	0
FY 2013 Budget Authority Changes	0
Current FY 2013 Budget Authority	0
Budget Authority Request for FY 2014	500
Increase (Decrease)	500

Estimated Operating Impact Summary Expenditure (+) or Cost Reduction No estimated operating impact

wilestone Data	
Environmental Approvals	
Design Start (FY)	
Design Complete (FY)	
Construction Start (FY)	
Construction Complete (FY)	
Closeout (FY)	

Full Time Equivalent Data			
Object	FTE	FY 2014 Budget	% of Project
Personal Services	0.0	0	0.0
Non Personal Services	0.0	0	0.0

# AM0-QI237-MARVIN GAYE RECREATION CENTER

Agency:

DEPARTMENT OF PARKS AND RECREATION (HA0)

Implementing Agency:

DEPARTMENT OF GENERAL SERVICES (AM0)

Project No:

QI237

Ward:

7

Location:

6201 BANKS PLACE NE

Facility Name or Identifier: MARVIN GAYE RECREATION CENTER

Status:

Ongoing Subprojects

Useful Life of the Project:

Description:

Formerly known as the Watts Branch Recreation Center, the Marvin Gave Recreation Center is an old building consisting of a small kitchen and multi-purpose room. These amenities do not adequately serve the needs of the public, and DPR will use the funding available to build a new facility to better meet the needs of this community.

Justification:

The existing facility is small and old.

Estimated Full Funding Cost:\$14,290,000

**Progress Assessment:** 

The project is progressing as planned.

Related Projects:

None.

TOTALS

(Dollars in Thousands	s)											
	Funding By Phase -	Prior Fu	nding		Р	roposed Fu	unding					
Phase	Allotments	Spent	Enc/ID-Adv	Pre-Enc	Balance	FY 2014	FY 2015	FY 2016	FY 2017	FY 2018	FY 2019	6 Yr Total
(01) Design	1,270	0	0	1,270	0	0	0	0	0	0	0	0
(03) Project Management	20	0	20	0	0	0	0	0	0	0	0	0
(04) Construction	1,000	149	0	851	0_	0	4,500	7,500	0	0	0	12,000
TOTALS	2,290	149	20	2,121	0	0	4,500	7,500	0	0	0	12,000
	Funding By Source -	Prior Fu	inding		F	roposed Fu	unding					
Source	Aliotments	Spent	Enc/ID-Adv	Pre-Enc	Balance	FY 2014	FY 2015	FY 2016	FY 2017	FY 2018	FY 2019	6 Yr Total
GO Bonds - New (0300)	2,290	149	20	2,121	0	0	4,500	7,500	0	0	0	12,000

Additional Appropriation	n Data	
First Appropriation FY		2012
Original 6-Year Budget Author	rity	2,290
Budget Authority Thru FY 201	3	2,290
FY 2013 Budget Authority Cha	anges	0
Current FY 2013 Budget Auth	ority	2,290
Budget Authority Request for	FY 2014	14,290
Increase (Decrease)		12,000
Milestone Data	Projected	Actual

2.290

Expenditure (+) or Cost Reduction (-)	FY 2014	FY 2015	FY 2016	FY 2017	FY 2018	FY 2019	6 Year Total
Personnel Services	89	94	98	103	108	0	493
Fixed Costs	2	2	3	42	3	0	52
Contractual Services	1	2	2	2	3	0	10
TOTAL	93	98	103	147	114	0	555

4,500

7,500

Milestone Data Environmental Approvals Design Start (FY) Design Start (FY)
Design Complete (FY)
Construction Start (FY)
Construction Complete (FY)
Closeout (FY)

Full Time Equivalent Data			
Object	FTE	FY 2014 Budget	% of Project
Personal Services	0.0	0	0.0
Non Personal Services	0.0	0	0.0



# AM0-QN7MM-METRO MEMORIAL PARK

DEPARTMENT OF PARKS AND RECREATION (HA0)

Implementing Agency:

DEPARTMENT OF GENERAL SERVICES (AM0)

Project No:

QN7MM

Ward:

Location:

1ST STREET & NEW HAMPSHIRE, NE

Facility Name or Identifier: METRO MEMORIAL

Status:

Developing scope of work

Useful Life of the Project:

Estimated Full Funding Cost:\$1,621,000

#### **Description:**

The memorial is intended to honor the remembrance of the nine victims, first respondents, and others whose lives were altered by the 2009 D.C. Metrorail Red Line train collision. The selected artist, landscape architect, or design team will work in collaboration with the District Department of General Services (DGS) to install all artistic elements of the permanent memorial park.

#### Justification:

The memorial park should allow for meditation, remembrance, reflection, hope, and renewal. Accommodations are inclusive of an entrance marker, public artwork, seating, play area, pedestrian walkway, landscaping, and solar lighting, along with other environmentally sustainable features.

### **Progress Assessment:**

New Project.

### **Related Projects:**

None.

(Dollars in I nousands	<del></del>							_				
	Funding By Phase -					roposed Fi						
Phase	Allotments	Spent Enc	nD-Adv	Pre-Enc	Balance	FY 2014	FY 2015	FY 2016	FY 2017	FY 2018	FY 2019	6 Yr Total
(01) Design	342	0	0	0	342	500	0	0	0	0	0	500
(04) Construction	. 0	0	0	0	0	1,121	0	0	. 0	0	0	1,121
TOTALS	342	0	0	0	342	1,621	0	0	0	0		1,621
	Funding By Source -	- Prior Fundir	g		F	roposed F	unding					
Source	Allotments	Spent Enc	ID-Adv	Pre-Enc	Balance	FY 2014	FY 2015	FY 2016	FY 2017	FY 2018	FY 2019	6 Yr Total
GO Bonds - New (0300)	342	0	_ 0	0	342	1,621	0	0	0	0	0	1,621
TOTALS	342	0	0	0	342	1,621	0	0	0	0		1.621

Additional Appropriation Data	
First Appropriation FY	2013
Original 6-Year Budget Authority	342
Budget Authority Thru FY 2013	0
FY 2013 Budget Authority Changes	
Reprogrammings YTD for FY 2013	342
Current FY 2013 Budget Authority	342
Budget Authority Request for FY 2014	1,963
Increase (Decrease)	1,621

Estimated Operating Impact Summary								Í
Expenditure (+) or Cost Reduction (-)	FY 2014	FY 2015	FY 2016	FY 2017	FY 2018	FY 2019	6 Yr Total	-
No estimated operation impact								

Milestone Data	Projected	A
Environmental Approvals	04/15/2014	
Design Start (FY)	01/02/2014	
Design Complete (FY)	05/31/2014	
Construction Start (FY)	06/30/2014	
Construction Complete (FY)	08/31/2014	
Closeout (EV)		

Full Time Equivalent Data			
Object	FTE	FY 2014 Budget	% of Project
Personal Services	0.0	_ O	0.0
Non Personal Services	0.0	1,621	100.0

# AM0-QM802-NOMA PARKS & REC CENTERS

Agency:

DEPARTMENT OF PARKS AND RECREATION (HA0)

Implementing Agency:

DEPARTMENT OF GENERAL SERVICES (AM0)

Project No:

OM802

Ward:

6

Location:

NOMA

Facility Name or Identifier: NOMA PARKS

Status:

New

Useful Life of the Project:

Estimated Full Funding Cost:\$50,000,000

The Department of Parks and Recreation (DPR) intends to improve the recreational and educational opportunities for residents of the NoMa neighborhood by acquiring property and developing public parks and recreational/civic spaces for ownership by the District of Columbia.

The NoMa BID hired AECOM to prepare a Public Realm Design Plan. The plan calls for a system of connected, flexible open spaces with a variety of amenities that would better serve the community. This project aligns with Sustainable DC Action: Health and Wellness 1.1.

#### **Progress Assessment:**

This project is on-going.

#### **Related Projects:**

AH7GPC-ARTS & HUMANITIES GRANTS & PROJECTS

(Dollars in Thousands)

Construction Complete (FY)

Closeout (FY)

	Funding By Phase	- Prior Fu	nding		P	roposed F	unding					
Phase	Allotments	Spent	Enc/ID-Adv	Pre-Enc	Balance	FY 2014	FY 2015	FY 2016	FY 2017	FY 2018	FY 2019	6 Yr Total
(01) Design	9	0	5	5	0	0	0	0	0	0	0	0
(04) Construction	0	0	0	0	0	10,000	7,500	7,500	5,000	5,000	15,000	50,000
TOTALS	9	Ö	5	5	0	10,000	7,500	7,500	5,000	5,000	15,000	50,000
	Funding By Source	- Prior Fu	nding		Р	roposed Fi	unding					T.
Source	Allotments	Spent	Enc/ID-Adv	Pre-Enc	Balance	FY 2014	FY 2015	FY 2016	FY 2017	FY 2018	FY 2019	6 Yr Total
GO Bonds - New (0300)	9	. 0	_5	5	0	10,000	7,500	7,500	5,000	5,000	15,000	50,000
TOTALS	9	0	5	5	0	10,000	7,500	7,500	5,000	5,000	15,000	50,000

First Appropriation FY	2012
Original 6-Year Budget Authority	40,101
Budget Authority Thru FY 2013	11,547
FY 2013 Budget Authority Changes	
Reprogrammings YTD for FY 2013	-91
Current FY 2013 Budget Authority	11,456
Budget Authority Request for FY 2014	50,009
Increase (Decrease)	38,554

Estimated Operating Impact Summary								
Expenditure (+) or Cost Reduction (-)	FY 2014	FY 2015	FY 2016	FY 2017	FY 2018	FY 2019	6 Yr Total	Ξ
No estimated operating impact								

Milestone Data	Projected	Actual
Environmental Approvals		
Design Start (FY)		
Design Complete (FY)		
Construction Start (EV)	10/01/2012	

09/30/2017

Full Time Equivalent Data			
Object	FTE	FY 2014 Budget	% of Project
Personal Services	0.0	0	0.0
Non Personal Services	0.0	10,000	100.0

220 - HA0

# AM0-QM8PR-PALISADES RECREATION CENTER

Agency:

DEPARTMENT OF PARKS AND RECREATION (HA0)

Implementing Agency:

DEPARTMENT OF GENERAL SERVICES (AM0)

Project No:

QM8PR

Ward:

3

Location:

5200 SHERIER PL NW

Facility Name or Identifier:

PALISADES RECREATION CENTER

Status:

Developing scope of work

Useful Life of the Project:

Estimated Full Funding Cost: \$9,500,000

Description:

Funds will be used to design and implement renovations at the Palisades Recreation Center. The project will focus on ADA improvements and upgrades to the facility to better meet program needs.

DPR has spent approximately \$3 million on improvements to the playing fields, roads, and sidewalks at Palisades Recreation Center. The field house has not been rehabilitated in many years or made compliant with ADA requirements.

#### **Progress Assessment:**

New project.

#### Related Projects:

None

(Dollars in Thousands)

Milestone Data

Environmental Approvals
Design Start (FY)
Design Complete (FY)
Construction Start (FY)
Construction Complete (FY)
Closeout (FY)

(Dollars in I nousand	S)						_					
	Funding By Phase	- Prior Fundir	g		P	roposed Fi	unding					
Phase	Allotments	Spent End	/ID-Adv	Pre-Enc	Balance	FY 2014	FY 2015	FY 2016	FY 2017	FY 2018	FY 2019	6 Yr Total
(04) Construction	0_	0	0	0	00	1,500	4,000	4,000	0_	0	0	9,500
TOTALS	0	0	0	0	0	1,500	4,000	4,000	0	0	0	9,500
	Funding By Source	- Prior Fundi	ng		Р	roposed Fi	unding					والمرا
Source	Allotments	Spent End	/ID-Adv	Pre-Enc	Balance	FY 2014	FY 2015	FY 2016	FY 2017	FY 2018	FY 2019	6 Yr Total
GO Bonds - New (0300)	0		0	0	0	1,500	4,000	4,000	. 0	0	0	9,500
TOTALS	0	0	- 0	0	0	1,500	4,000	4.000	0	0	0	9,500

Additional Appropriation Data	
First Appropriation FY	
Original 6-Year Budget Authority	0
Budget Authority Thru FY 2013	0
FY 2013 Budget Authority Changes	0
Current FY 2013 Budget Authority	0
Budget Authority Request for FY 2014	9,500
Increase (Decrease)	9,500

Projected

10/01/2013 09/30/2014 10/01/2014 09/30/2016 10/01/2016

9,500			
Actual	Full Time Equivalent Data		
	Object	FTE	FY 2014 Budget
	Personal Services	0.0	_ 0
	Non Personal Services	0.0	1,500

Estimated Operating Impact Summary Expenditure (+) or Cost Reduction (-) No estimated operating impact

# **AM0-QN750-PARK IMPROVEMENTS**

Agency:

DEPARTMENT OF PARKS AND RECREATION (HA0)

Implementing Agency:

DEPARTMENT OF GENERAL SERVICES (AM0)

Project No:

ON750

Ward:

Location:

DISTRICT-WIDE

Facility Name or Identifier: VARIOUS LOCATIONS

Status:

Ongoing Subprojects

Useful Life of the Project:

Estimated Full Funding Cost:\$34,134,000

#### Description:

This project will allow DPR to improve playgrounds and parks across the District, as designated by the DC Council. The selected sites include: Banneker, Harrison, Kennedy, Rose Park, Forest Hills, Key Elementary, Newark, Palisades, Macomb, Emery, Ft Stevens, Upshur, Park, Hamilton, Takoma, Brentwood, Harry Thomas, Turkey Thicket, Randall, Pope Branch, Benning Park, Hillcrest, Congress Heights, Douglass, Ft. Greble, and Oxon Run. DPR will use a playground scorecard and demographic data to prioritize new parks and playgrounds for improvements.

#### Justification:

Many playgrounds suffer from deferred maintenance and require replacement of outdated equipment. The new playgrounds will all be ADA compliant. This project aligns with SustainableDC Action: Health and Wellness 1.1.

### **Progress Assessment:**

On-going projects.

### Related Projects:

RG001C General Improvements-DPR QE511C ADA Compliance-DPR RR015C General Improvements-DPR

(Dollars in Thousands)

Environmental Approvals Design Start (FY) Design Start (FY)
Design Complete (FY)
Construction Start (FY)
Construction Complete (FY)

Closeout (FY)

(Donard in Linearing	o j											
	Funding By Phase	Prior Fu	nding		P	roposed Fi	unding					
Phase	Allotments	Spent	Enc/ID-Adv	Pre-Enc	Balance	FY 2014	FY 2015	FY 2016	FY 2017	FY 2018	FY 2019	6 Yr Total
(01) Design	184	142	3	a	39	0	0	0	0	0	0	0
(03) Project Management	217	216	0	0	0	0	0	0	0	0	0	0
(04) Construction	31,534	3,160	8,769	15,813	3,791	2,200	0	. 0	0	. 0	0	2,200
TOTALS	31,934	3,518	8,772	15,813	3,830	2,200	0	0	0	0	0	2,200
	Funding By Source	- Prior Fu	ınding		P	roposed Fi	unding					Ť
Source	Allotments	Spent	Enc/ID-Adv	Pre-Enc	Balance	FY 2014	FY 2015	FY 2016	FY 2017	FY 2018	FY 2019	6 Yr Total
GO Bonds - New (0300)	27, <del>44</del> 0	3,518	8,772	14,182	968	2,200	0	0	0	0	0	2,200
Pay Go (0301)	4,494	0	0	1,631	2,863	0	0	0	0	0	0	0
TOTALS	31,934	3,518	8,772	15,813	3,830	2,200	0	0	0	0	Ö	2,200

Additional Appropriat	on Data	
First Appropriation FY		2012
Original 6-Year Budget Auth	ority	13,384
Budget Authority Thru FY 20	22,684	
FY 2013 Budget Authority C	hanges	
Reprogrammings YTD for	9,250	
Current FY 2013 Budget Au	thority	31,934
Budget Authority Request for	34,134	
Increase (Decrease)		2,200
Milestone Data	Projected	Actual

34,134 2,200	
Actual	

2,200
Actual

Estimated	Operating Impact Summary				
Expenditure (+) or Cost Reduction (-)					
No settended	anaratina impant				

estimated operating impact			

FY 2014 FY 2015 FY 2016 FY 2017 FY 2018 FY 2019 6 Yr Total

Full Time Equivalent Data			
Object	FTE	FY 2014 Budget	% of Project
Personal Services	0.0	0	0.0
Non Personal Services	0.0	2,200	100.0

# AM0-RE017-PARKVIEW RECREATION CENTER & SMALL HOUSE

Agency:

DEPARTMENT OF PARKS AND RECREATION (HA0)

Implementing Agency:

DEPARTMENT OF GENERAL SERVICES (AM0)

Project No:

RE017

Ward:

1

Location:

693 OTIS PLACE NW

Facility Name or Identifier: PARKVIEW RECREATION CENTER

Status:

Ongoing Subprojects

Useful Life of the Project:

Estimated Full Funding Cost:\$2,297,000

Description:

Restore and renovate the 'small house' on the grounds of the Parkview Recreation Center.

Justification:

The Park View site plays a central role in the neighborhood and needs improvements to adequately serve residents.

# **Progress Assessment:**

Ongoing project.

# **Related Projects:**

None

	Funding By Phase - Prior Funding				Proposed Funding							
Phase	Allotments	Spent	Enc/ID-Adv	Pre-Enc	Balance	FY 2014	FY 2015	FY 2016	FY 2017	FY 2018	FY 2019	6 Yr Total
(01) Design	6	6	0	0	0	400	0	0	0	0	0	400
(04) Construction	1,891	1,872	19	0	0_	0	0	0	0	0	0	0
TOTALS	1,897	1,878	19	0	. 0	400	0	0	0	0	0	400
	Funding By Source	- Prior Fu	ınding			roposed F	unding					
Source	Allotments	Spent	Enc/ID-Adv	Pre-Enc	Balance	FY 2014	FY 2015	FY 2016	FY 2017	FY 2018	FY 2019	6 Yr Total
GO Bonds - New (0300)	1,897	1,878	19	0	0	400	0	0	0	0	0	400
TOTALS	1,897	1,878	19	0	0	400	0	0	0	0	0	400

Additional Appropriation Data	
First Appropriation FY	2012
Original 6-Year Budget Authority	1,647
Budget Authority Thru FY 2013	1,647
FY 2013 Budget Authority Changes	
Reprogrammings YTD for FY 2013	250
Current FY 2013 Budget Authority	1,897
Budget Authority Request for FY 2014	2,297
Increase (Decrease)	400

Estimated Operating Impact Summary							
Expenditure (+) or Cost Reduction (-)	FY 2014	FY 2015	FY 2016	FY 2017	FY 2018	FY 2019	6 Yr Total
No estimated operating impact							

Milestone Data	Frojected
Environmental Approvals	
Design Start (FY)	
Design Complete (FY)	
Construction Start (FY)	
Construction Complete (FY)	
Closeout (FY)	

Actual	Full Time Equivalent Data			
	Object	FTE	FY 2014 Budget	% of Project
	Personal Services	0.0	0	0.0
	Non Personal Services	0.0	400	100.0

# AM0-QN7SW-SHERWOOD PLAYGROUND

DEPARTMENT OF PARKS AND RECREATION (HA0) Agency:

DEPARTMENT OF GENERAL SERVICES (AM0) Implementing Agency:

Project No: QN7SW

Ward: 6

Location: 650 10TH STREET, NE

Facility Name or Identifier: SHERWOOD PLAYGROUND

Status: Useful Life of the Project: Estimated Full Funding Cost:\$500,000

#### Description:

Design and build a new play space at Sherwood Recreation Center. The new play space will include play areas for the community and adjacent school, a community garden, and site furniture and amenities.

There has been an increase in the number of small children in the Sherwood neighborhood and community has expressed overwhelming support for a playground facility.

#### **Progress Assessment:**

New project.

### **Related Projects:**

New project.

(Dollars in Thousands)

Design Complete (FY)

Construction Start (FY)

Closeout (FY)

Construction Complete (FY)

	Funding By Phase -	ig	Proposed Funding									
Phase	Allotments	Spent End	/ID-Adv	Pre-Enc	Balance	FY 2014	FY 2015	FY 2016	FY 2017	FY 2018	FY 2019	6 Yr Total
(01) Design	0	. 0	0	0	0	500	0	0	0	0	0	500
TOTALS	0	0	0	0	0	500	0	0	. 0	0	0	500
	Funding By Source -	Prior Fundi	ng		Р	roposed Fi	unding					
Source	Allotments	Spent End	/ID-Adv	Pre-Enc	Balance	FY 2014	FY 2015	FY 2016	FY 2017	FY 2018	FY 2019	6 Yr Total
GO Bonds - New (0300)	0	0	0	0	0	500	0	0	0	0	0	500
TOTALS	0	0	0	0	0	500	0	0	0	0	0	500

Estimated Operating Impact Summary

Expenditure (+) or Cost Reduction (-)

Non Personal Services

Additional Appropriation Data First Appropriation T9
First Appropriation T9
Original 6-Year Budget Authority
Budget Authority Thru FY 2013
FY 2013 Budget Authority Changes
Current FY 2013 Budget Authority
Budget Authority Request for FY 2014
Increase (FORTERS) Increase (Decrease)

08/31/2013

09/01/2013

12/31/2014

0 0 0 0 500 500 Milestone Data Projected Actual Full Time Equivalent Data Environmental Approvals Object FTE FY 2014 Budget Personal Services Design Start (FY) 06/01/2013 0.0

FY 2014 FY 2015 FY 2016 FY 2017 FY 2018 FY 2019 6 Yr Total

0.0

0 500

# AM0-SET38-SOUTHEAST TENNIS AND LEARNING CENTER

Agency:

DEPARTMENT OF PARKS AND RECREATION (HA0)

Implementing Agency:

DEPARTMENT OF GENERAL SERVICES (AM0)

**Project No:** 

SET38

Ward:

8

Location:

601 MISSISSIPPI AVENUE SE

Facility Name or Identifier: SOUTHEAST TENNIS AND LEARNING CENTER

Status:

Notice to proceed-design

Useful Life of the Project:

Estimated Full Funding Cost:\$18,700,000

Description:

Modernize the Southeast Tennis and Learning Center to better support programs.

Justification:

This project aligns with Sustainable DC Action: Built Environment 3.5.

**Progress Assessment:** 

NA

**Related Projects:** 

NA

(Dollars in Thousands)

(Donais in Thousands	<u>/</u>											
	Funding By Phase -	Prior Fur	nding		P	roposed Fi	unding					
Phase	Allotments	Spent	Enc/ID-Adv	Pre-Enc	Balance	FY 2014	FY 2015	FY 2016	FY 2017	FY 2018	FY 2019	6 Yr Total
(01) Design	0	0	0	0	0	1,000	500	0	0	0	0	1,500
(04) Construction	700	125	558	0	17	11,000	5,500	0	0	0	. 0	16,500
TOTALS	700	125	558	0	17	12,000	6,000	0	0	0	0	18,000
	Funding By Source -	Prior Fu	nding		P	roposed Fi	unding				-	
Source	Allotments	Spent	Enc/ID-Adv	Pre-Enc	Balance	FY 2014	FY 2015	FY 2016	FY 2017	FY 2018	FY 2019	6 Yr Total
GO Bonds - New (0300)	700	125	558	0	17	12,000	6,000	0	. 0	0	0	18,000
TOTALS	700	125	558	0	17	12,000	6,000	0	0	0	0	18,000

Additional Appropriation Data	
First Appropriation FY	2013
Original 6-Year Budget Authority	700
Budget Authority Thru FY 2013	0
FY 2013 Budget Authority Changes	
Reprogrammings YTD for FY 2013	700
Current FY 2013 Budget Authority	700
Budget Authority Request for FY 2014	18,700
Increase (Decrease)	18,000

Milestone Data	Projected	Actual
Environmental Approvals Design Start (FY) Design Complete (FY)		

Construction Start (FY)
Construction Complete (FY)
Closeout (FY)

Estimated Operating Impact Summary							
Expenditure (+) or Cost Reduction (-) No estimated operating impact	FY 2014	FY 2015	FY 2016	FY 2017	FY 2018	FY 2019	6 Yr Total

Full Time Equivalent Data			
Object	FTE	FY 2014 Budget	% of Project
Personal Services	0.0	Ō	0.0
Non Personal Services	0.0	12,000	100.0

# AM0-QN7SP-STEAD PARK

Agency:

DEPARTMENT OF PARKS AND RECREATION (HA0)

Implementing Agency:

DEPARTMENT OF GENERAL SERVICES (AM0)

Project No:

QN7SP

Ward:

2

Location:

1625 P STREET NW

Facility Name or Identifier: STEAD PARK

Status:

Developing scope of work

Useful Life of the Project:

Estimated Full Funding Cost:\$1,600,000

#### Description:

Stead Park is a 1.5-acre municipal park located in the Dupont Circle neighborhood of Northwest Washington, D.C.. Among its facilities are Stead Recreation Center, located at 1625 P Street NW; a lighted basketball court; an athletic field with a 60-foot baseball diamond; and a playground. Public events such as Summer Movie Mania, an outdoor screening sponsored by the city's government, are held at the park. Stead Park is also used as a practice field by the Washington Renegades RFC, the first rugby union club in the United States to recruit gay men and men of color. This project continues the modernization of Stead Park, including fields and improvements to the existing field house.

#### Justification:

The Friends of Stead Park have hired a landscape architecture firm and have detailed plans for a redesigned park.

#### **Progress Assessment:**

This is a new project.

# Related Projects:

None.

(Dollars in Thousands)

(Dollars in Thousand	s)		_									
	Funding By Phase	- Prior Fundir	g			roposed Fi	unding					
Phase	Allotments	Spent End	/ID-Adv	Pre-Enc	Balance	FY 2014	FY 2015	FY 2016	FY 2017	FY 2018	FY 2019	6 Yr Total
(04) Construction	0	0	0	0	0	1,600	. 0	0	0	0	0	1,600
TOTALS	0	0	0	0	0	1,600	0	0	0	0	0	1,600
	Funding By Source	- Prior Fundir	ng			roposed Fi	unding					
Source	Allotments	Spent End	/ID-Adv	Pre-Enc	Balance	FY 2014	FY 2015	FY 2016	FY 2017	FY 2018	FY 2019	6 Yr Tota
GO Bonds - New (0300)	0	0	0	0	0	1,600	0	0	0	0	0	1,600
TOTALS				Λ.		1 600						4 600

Additional Appropriation Data	
First Appropriation FY	
Original 6-Year Budget Authority	0
Budget Authority Thru FY 2013	0
FY 2013 Budget Authority Changes	0
Current FY 2013 Budget Authority	0
Budget Authority Request for FY 2014	1,600
Increase (Decrease)	1,600

Estimated Operating Impact Summary								
Expenditure (+) or Cost Reduction (-) No estimated operating impact	FY 2014	FY 2015	FY 2016	FY 2017	FY 2018	FY 2019	6 Yr Total	

Milestone Data Environmental Approvals Design Start (FY) Design Complete (FY) Construction Start (FY) Construction Complete (FY) Closeout (FY)

Full Time Equivalent Data			
Object	FTE	FY 2014 Budget	% of Project
Personal Services	0.0	0	0.0
Non Personal Services	0.0	1,600	100.0

# AM0-RG006-SWIMMING POOL REPLACEMENT

Agency:

DEPARTMENT OF PARKS AND RECREATION (HA0)

Implementing Agency:

DEPARTMENT OF GENERAL SERVICES (AM0)

Project No: Ward:

RG006

\*\*\*\*\*\*\*\*

Location:

DISTRICT-WIDE

Facility Name or Identifier: VARIOUS

Status:

In multiple phases

Useful Life of the Project:

30

Estimated Full Funding Cost:\$12,529,000

### Description:

The Department of Parks and Recreation operates 9 indoor aquatic centers, 18 outdoor pools, 5 children's pools, and 8 splash parks. DPR's aquatic inventory and aging and annual resources are needed to ensure our swimming facilities are a safe and enjoyable experience for District residents.

#### Justification:

DPR's swimming pools are aging and in need of major renovation and replacement. This project aligns with SustainableDC Action: Health and Wellness 1.1.

#### **Progress Assessment:**

DPR is continually working on its indoor and outdoor inventory of swimming pools and splash parks to serve District residents. Summer readiness for FY 2013 is underway and plans have already started for FY 2014.

### **Related Projects:**

N/A

	Funding By Phase - I	Proposed Funding										
Phase	Allotments	Spent	Enc/ID-Adv	Pre-Enc	Balance	FY 2014	FY 2015	FY 2016	FY 2017	FY 2018	FY 2019	6 Yr Total
(03) Project Management	109	84	0	0	25	0	0	0	0	0	0	0
(04) Construction	405	366	77	0	-38	3,000	3,000	0	3,000	0	3,000	12,000
(05) Equipment	15	0	0	0	15	0	0	0	0	0	0	0
TOTALS	529	450	77	0	1	3,000	3,000	0	3,000	0	3,000	12,000
	Funding By Source -	Prior Fu	nding		P	roposed Fi	unding					
Source	Allotments	Spent	Enc/ID-Adv	Pre-Enc	Balance	FY 2014	FY 2015	FY 2016	FY 2017	FY 2018	FY 2019	6 Yr Total

Additional Appropriation Data	
First Appropriation FY	2012
Original 6-Year Budget Authority	529
Budget Authority Thru FY 2013	8,484
FY 2013 Budget Authority Changes	0
Current FY 2013 Budget Authority	8,484
Budget Authority Request for FY 2014	12,529
Increase (Decrease)	4,045

on Data		Estimated Operat	ting Imp	act Sumi	nary				
ority	2012 529	Expenditure (+) or Cost Reduction (-)	FY 2014	FY 2015	FY 2016	FY 2017	FY 2018	FY 2019	6 Year Total
13	8,484	Contractual Services	75	79	83	87	91	96	510
anges	0	Equipment	38	39	41	43	46	48	255
nority	8,484	TOTAL	112	118	124	130	137	144	765
FY 2014	12.529								-

Milestone Data	Projected	Actual
Environmental Approvals		
Design Start (FY)		
Design Complete (FY)		
Construction Start (FY)	10/01/2011	
Construction Complete (FY)	09/30/2016	
Closeout (FY)	09/30/2017	

Full Time Equivalent Data			
Object	FTE	FY 2014 Budget	% of Project
Personal Services	0.0	_ 0	0.0
Non Personal Services	0.0	3,000	100.0

# AM0-URA37-URBAN AGRICULTURE

Agency:

DEPARTMENT OF PARKS AND RECREATION (HA0)

Implementing Agency:

DEPARTMENT OF GENERAL SERVICES (AM0)

Project No:

URA37

Ward:

Location:

DISTRICT-WIDE

Facility Name or Identifier: AGRICULTURE

Status:

Useful Life of the Project:

10

**Estimated Full Funding Cost:**\$500

# **Description:**

The Urban Agriculture project will expand opportunities for urban agriculture by constructing an urban farm, new community gardens, and edible landscapes at sites across the District. DPR recently received a grant through Sustainable DC and will use funds to further implement urban agriculture priorities.

#### Justification:

This project aligns with One City Action Plan Item 3.4.1, which calls on DPR to work with its sister agencies to ensure District residents have access to locally grown foods.

### Progress Assessment:

New project.

## **Related Projects:**

N/A.

(Dollars in Thousand	is)											
	Funding By Phase	- Prior Fundir	ng		F	Proposed Fi	unding					
Phase	Allotments	Spent End	/ID-Adv	Pre-Enc	Balance	FY 2014	FY 2015	FY 2016	FY 2017	FY 2018	FY 2019	6 Yr Total
(04) Construction	0	0	0	0_	0	500	0	. 0	0	0	0	500
TOTALS	0	0	0	0_	0	500	0	0	0	0	0	500
	Funding By Source	- Prior Fundi	ng		F	Proposed Fi	unding					
Source	Allotments	Spent En	/ID-Adv	Pre-Enc	Balance	FY 2014	FY 2015	FY 2016	FY 2017	FY 2018	FY 2019	6 Yr Total
GO Bonds - New (0300)	0	0	_0_	0_	0	500	0	0	0	0	0	500
TOTALS		0			0	500		Λ		6	_	500

Additional Appropria	ition Data	
First Appropriation FY		
Original 6-Year Budget Au Budget Authority Thru FY:		0
FY 2013 Budget Authority	ŏ	
Current FY 2013 Budget A		0
Budget Authority Request increase (Decrease)	for FY 2014	500 500
Milestone Data	Projected	Actual

Estimated Operating Impact Summary Expenditure (+) or Cost Reduction (-)
No estimated operating impact FY 2014 FY 2015 FY 2016 FY 2017 FY 2018 FY 2019 6 Yr Total

Milestone Data Environmental Approvals Design Start (FY) Design Complete (FY) Construction Start (FY) Construction Complete (FY) Closeout (FY)

Full Time Equivalent Data			
Object	FTE	FY 2014 Budget	% of Project
Personal Services	0.0	0	0.0
Non Personal Services	0.0	500	100.0

# AM0-RG0WH-WASHINGTON HIGHLANDS POOL

Agency:

DEPARTMENT OF PARKS AND RECREATION (HA0)

Implementing Agency:

DEPARTMENT OF GENERAL SERVICES (AM0)

Project No:

**RG0WH** 

Ward:

8

Location:

TBD

Facility Name or Identifier: WASHINGTON HIGHLANDS POOL

Status:

New

Useful Life of the Project:

Estimated Full Funding Cost:\$900,000

# Description:

Feasibility studies and planning of a possible pool in Ward 8. This project will analyze the need for an aquatic center in Ward 8 and, if needed, determine the best location. The budget will fund conceptual design and site planning.

There is increased demand for recreation facilities east of the Anacostia River. Existing acquatic facilities are over capacity.

#### **Progress Assessment:**

TBD

# Related Projects:

TBD

(Dollars in Thousand	ls)											
	Funding By Phase	- Prior Fundi	ng		P	roposed F	unding					
Phase	Allotments	Spent En	c/ID-Adv	Pre-Enc	Balance	FY 2014	FY 2015	FY 2016	FY 2017	FY 2018	FY 2019	6 Yr Total
(01) Design	0	. 0	0	0	0	900	0	0	0	0	0	900
TOTALS	0	0	0	0	0	900	0	0	0	0	0	900
	Funding By Source	- Prior Fund	ing	***	F	roposed F	unding					
Source	Allotments	Spent En	c/ID-Adv	Pre-Enc	Balance	FY 2014	FY 2015	FY 2016	FY 2017	FY 2018	FY 2019	6 Yr Total
GO Bonds - New (0300)	0	. 0	0	0	0	900	0	0	0	0	0	900
TOTALE	۸	^	^			900	_		Δ.	0		900

Additional Appropriation Data	
First Appropriation FY	
Original 6-Year Budget Authority	0
Budget Authority Thru FY 2013	0
FY 2013 Budget Authority Changes	0
Current FY 2013 Budget Authority	0
Budget Authority Request for FY 2014	900
Increase (Decrease)	900

Estimated Operating Impact Summary							
Expenditure (+) or Cost Reduction (-)	FY 2014	FY 2015	FY 2016	FY 2017	FY 2018	FY 2019	6 Yr Total
No estimated operating impact							

Milestone Data
Environmental Approvals
Design Start (FY)
Design Complete (FY)
Construction Start (FY)
Construction Complete (FY)
Closeout (FY)

FTE	FY 2014 Budget	% of Project
0.0	0	0.0
0.0	900	100.0
	0.0	

# (FA0) METROPOLITAN POLICE DEPARTMENT

### MISSION

The Metropolitan Police Department (MPD) safeguards the District of Columbia and protects its residents and visitors by providing the highest quality of police service with integrity, compassion, and a commitment to innovation that integrates people, technology, and progressive business systems.

#### BACKGROUND

MPD's capital program is categorized into two primary programs: fleet and technology. Facilities programs are under the management of the Department of General Services.

- · MPD's fleet program is a part of the citywide Master Lease Lease/Purchase financing program. MPD maintains approximately 1,640 vehicles in the fleet, including 935 marked cruisers, 480 unmarked cruisers, and 225 specialty/support vehicles. The Department funds the replacement cycle of patrol cars, motorcycles, and related equipment required to operate these vehicles.
- · MPD's technology program seeks to modernize and automate the police force. Maintaining the replacement schedule for computers, establishing paperless records, and consolidating criminal databases are keys to improving efficiency. Refreshing the citywide camera network is critical for observing and monitoring high-crime areas. The inventory of computers includes approximately 2,000 desktops and 850 laptops (deployed in the field). The criminal databases consist of more than 30 data sources. The citywide camera network includes 167 cameras.

### CAPITAL PROGRAM OBJECTIVES

- 1. Maintain fleet of police vehicles according to an established replacement cycle.
- 2. Maintain current IT investments and continuously identify and implement new technology solutions to achieve greater efficiency, automation of police operations, and enhanced community safety.

### RECENT ACCOMPLISHMENTS

- · Additional funding in FY 2013 has allowed MPD to replace some of its aging vehicles at the preferred replacement cycle. MPD projects two additional years of sustained funding will be required to return the entire fleet back to the preferred replacement cycle for the patrol fleet.
- · MPD deployed Phase 1 of the e-commerce system. Current capabilities include online requests and payment for citizen reports as well as online boat registration.

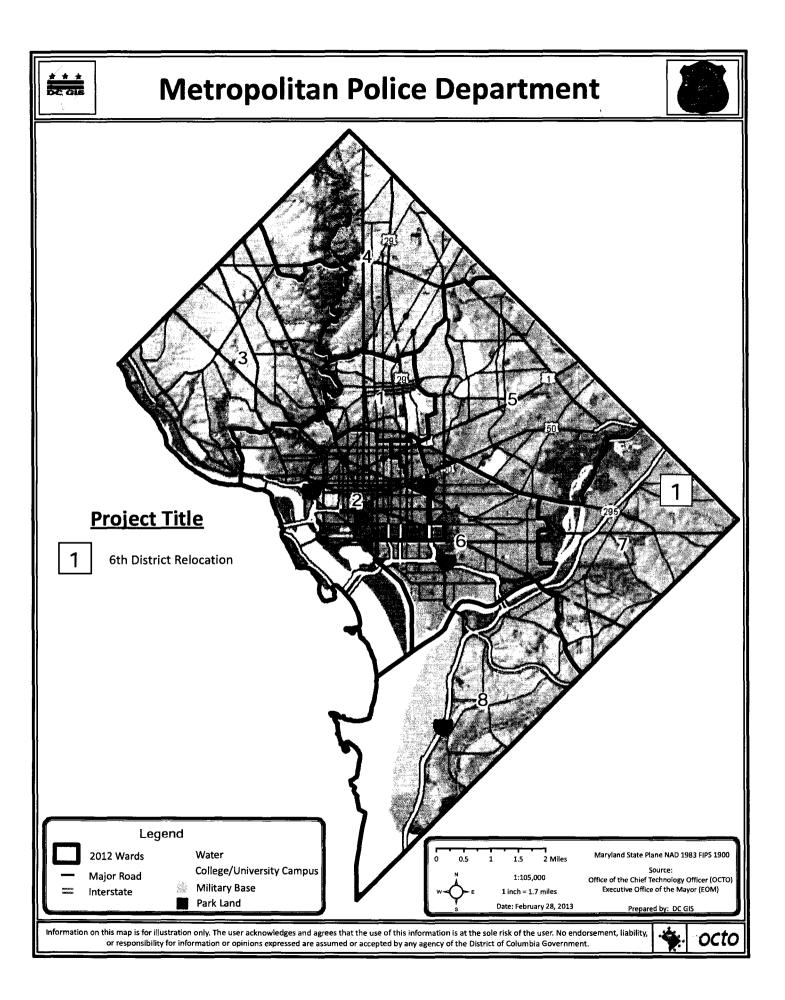
#### Elements on this page of the Agency Summary include:

- Funding Tables: Past budget allotments show the allotment balance, calculated as allotments received to date less all obligations (the sum of expenditures, encumbrances, intra-District advances and pre-encumbrances). Agencies are allowed to encumber and pre-encumber funds up to the limit of a capital project's budget authority, which might be higher than allotments received to date. For this reason, a negative balance on a projectsheet does not necessarily indicate overspending or an anti-deficiency violation. A negative balance is permitted in this calculation of remaining allotment authority.
- Additional Appropriations Data (\$000): Provides a summary of the budget authority over the life of the project. The table can be read as follows:
  - Original 6-Year Budget Authority: Represents the authority from the fiscal year in which budget was first appropriated through the next 5 years.
  - Budget Authority Thru FY 2018 : Represents the lifetime budget authority, including the 6 year budget authority for FY 2013 through 2018
  - FY 2013 Budget Authority Revisions: Represents the changes to the budget authority as a result of reprogramming, redirections and rescissions (also reflected in Appendix F) for the current fiscal year.
  - 6-Year Budget Authority Thru 2018: This is the total 6-year authority for FY 2013 through FY 2018 including changes from the current fiscal year.
  - Budget Authority Request for 2014 through 2019: Represents the 6 year budget authority for 2014 through 2019
  - Increase (Decrease): This is the change in 6 year budget requested for FY 2014 FY 2019 (change in budget authority is shown in Appendix A).
- Estimated Operating Impact: If a project has operating impacts that the agency has quantified, the effects are summarized in the respective year of impact
- FTE Data (Total budget in FTE Table might differ from actual budget due to rounding): Provides the number for Full Time Equivalent (FTE) employees approved as eligible to be charged to capital projects by, or on behalf of, the agency. Additionally it provides the total budget for these employees (Personal Services), the non personnel portion of the budget in the agency's capital plan and, the percentage of the agency CIP budget from either expense category.
- Facility Location Map: For those agencies with facilities projects, a map reflecting projects and their geographic location within the District of Columbia.

	Thousands)

	Funding By Ph	iase - Prio	r Funding		I₽	roposed Fui	nding					
Phase	Allotments		Enc/ID-Adv	Pre-Enc	Balance	FY 2014	FY 2015	FY 2016	FY 2017	FY 2018	FY 2019	6 Yr Tota
(01) Design	2,395	1,273	846	4	272	136	0	0	0	0	0	136
(02) SITE	1,056	529	112	0	415	0	0	0	0	0	0	0
(03) Project Management	4,849	371	0	0	4,478	0	0	0	0	0	0	C
(04) Construction	32,498	15,729	5,432	100	11,237	6,364	3,000	0	0	0	0	9,364
(05) Equipment	84,256	73,226	9,916	300	813	9,211	6,950	7,000	0	0	0	23,161
(06) IT Requirements							•	•				
Development/Systems	10,700	10,700	0	0	0	2,500	0	0	0	0	0	2,500
Design						,						-,
(07) IT Development &	4 940	4,799		^	16	^	0		^		0	,
Testing	4,819	4,799	4	0	10	0	U	0	0	0	U	C
(08) IT Deployment &	716	716	0	0	0	0	0	0	0	0	0	c
Tumover	710	710										
TOTALS	141,288	107,343	16,310	404	17,230	18,211	9,950	7,000	0	0	0	35,161
	Funding By So	urce - Pric	or Funding		Р	roposed Fu	ndina					
Source	Allotments		Enc/ID-Adv	Pre-Enc	Balance	FY 2014	FY 2015	FY 2016	FY 2017	FY 2018	FY 2019	6 Yr Tota
GO Bonds - New (0300)	70,036	56,070	1,745	404	11,817	14,500	6,900	3,000	0	0	0	24,400
Pay Go (0301)	20,219	5,896	9,566	0	4,756	. 0	´ 0	. 0	0	0	0	
Equipment Lease (0302)	49,033	44,108	4,267	0	658	3,711	3,050	4,000	0	0	0	10,761
LRMF - Bus Shelter Ad	2.000	4.000	700	^	•					•		•
Revenue (0333)	2,000	1,268	732	0	0	0	0	0	0	0	0	C
TOTALS	141,288	107,343	16,310	404	17,230	18,211	9,950	7,000	0	0	0	35,161

Additional Appropriation Data	Estimated Operating Impact Sumr	nary		
First Appropriation FY 1999	Expenditure (+) or Cost Reduction (-)	FY 2014 FY 2015	FY 2016 FY 2017	FY 2018 FY 2019 6 Yr Total
Original 6-Year Budget Authority 167,963	No estimated operating impact			
Budget Authority Thru FY 2013 181,329				
FY 2013 Budget Authority Changes	Full Time Equivalent Data			
Reprogrammings YTD for FY 2013 -92	Object	FTE FY 2014 Budget	% of Project	
Current FY 2013 Budget Authority 181,237	Personal Services	1.0 136	0.7	
Budget Authority Request for FY 2014 176,448	Non Personal Services	0.0 18.075	99.3	
Increase (Decrease) -4,788				



# AM0-PDR01-6TH DISTRICT RELOCATION

Agency:

METROPOLITAN POLICE DEPARTMENT (FA0)

Implementing Agency:

DEPARTMENT OF GENERAL SERVICES (AM0)

Project No:

PDR01

Ward:

Location:

5000 HAYES STREET NE

Facility Name or Identifier: 6TH DISTRICT HQ

Status:

Ongoing Subprojects

Useful Life of the Project:

# Estimated Full Funding Cost:\$14,000,000 **Description:**

Renovate the former Merritt Middle School to convert its use to a MPD facility housing the 6th District precinct and the Youth Investigative Division. Renovation costs would include overhaul of the existing mechanical, electrical and plumbing systems, constructing holding cells and locker rooms, and parking considerations.

#### Justification:

The 6th District and the Youth Investigative Division must relocate from their current respective locations because they have outgrown their existing spaces. This project aligns with Sustainable DC Action: Built Environment 3.5.

### **Progress Assessment:**

Programmatic requirements have been developed by MPD and DGS.

# Related Projects:

TBD

(Dollars in Thousands)

(Donars in Thousand	18)											
	Funding By Phase -	Prior Fundi	ng		P	roposed Fi	unding					
Phase	Allotments	Spent En	c/ID-Adv	Pre-Enc	Balance	FY 2014	FY 2015	FY 2016	FY 2017	FY 2018	FY 2019	6 Yr Total
(04) Construction	10,000	141	859	0	9,000	4,000	0	0	0	0	. 0	4,000
TOTALS	10,000	141	859	0	9,000	4,000	0	0	0	0	0	4,000
	Funding By Source -	Prior Fund	ing		P	roposed Fi	unding					
Source	Allotments	Spent En	c/ID-Adv	Pre-Enc	Balance	FY 2014	FY 2015	FY 2016	FY 2017	FY 2018	FY 2019	6 Yr Total
GO Bonds - New (0300)	10,000	141	859	0_	9,000	4,000	0	0	0	0	0	4,000
TOTALS	10,000	141	859	0	9,000	4.000	0	0	0	0	0	4,000

Additional Appropriation Data	
First Appropriation FY	2013
Original 6-Year Budget Authority	14,000
Budget Authority Thru FY 2013	14,000
FY 2013 Budget Authority Changes	0
Current FY 2013 Budget Authority	14,000
Budget Authority Request for FY 2014	14,000
Increase (Decrease)	0

Actual

Estimated Operating Impact Summary							
Expenditure (+) or Cost Reduction (-)	FY 2014	FY 2015	FY 2016	FY 2017	FY 2018	FY 2019	6 Yr Total
No actimated apprating impact							

Milestone Data	Projected				
Environmental Approvals					
Design Start (FY)	10/01/2012				
Design Complete (FY)	12/31/2013				
Construction Start (FY)	02/01/2013				
Construction Complete (FY)	04/30/2014				
Closeout (FY)	09/30/2014				

Full Time Equivalent Data			
Object	FTE	FY 2014 Budget	% of Project
Personal Services	0.0	0	0.0
Non Personal Services	0.0	4,000	100.0

# AM0-PL110-MPD SCHEDULED CAPITAL IMPROVEMENTS

Agency:

METROPOLITAN POLICE DEPARTMENT (FA0)

Implementing Agency:

DEPARTMENT OF GENERAL SERVICES (AM0)

Project No:

PL110

Ward:

Location:

VARIOUS

Facility Name or Identifier: VARIOUS

0 / 01

Status:

Ongoing Subprojects

Useful Life of the Project:

Estimated Full Funding Cost:\$17,637,000

10

# Description:

This project will address deferred facility needs of the Department by implementing infrastructure upgrades and quality of life improvements to community police stations, the police academy, and other police facilities. The scope of work includes upgrades to mechanical, electrical and plumbing (MEP) systems, to exterior security and conveying systems, and, to fire alarm and fire suppression systems. The scope also includes the major repair and replacement of roofs and windows; ADA upgrades (signage, accessible entry, parking, restrooms, etc.); fluourescent lighting systems with energy efficient lamps and electronic ballasts.

#### Justification:

Most of the District-owned police facilities are beyond the useful life identified in MPD's 1998 and 2005 Condition Assessment reports and need infrastructure upgrades.

#### **Progress Assessment:**

The project is progressing as planned. All MPD facilities were surveyed in FY 2009 (Q3), and minor renovation work was completed via DRES' FAST system and MPD's FMD contracts. Statement of works for major renovation work were developed for submission into PASS for work beginning in the second quarter of FY 2010.

### Related Projects:

N/A

Source	Funding By Source Allotments		inding Enc/ID-Adv	Pre-Enc	Balance	roposed Fu FY 2014	Inding FY 2015	FY 2016	FY 2017	FY 2018	FY 2019	6 Yr Total
TOTALS	12,137	3,787	898	100	7,352	2,500	3,000	0	. 0	0	0	5,500
(04) Construction	5,787	3,013	440	100	2,234	2,364	3,000	0	0	0	0	5,364
(03) Project Management	4,478	0	0	0	4,478	0	0	0	٥	0	0	0
(02) SITE	1,056	529	112	0	415	0	0	0	0	0	0	0
(01) Design	816	245	346	0	226	136	0	0	0	0	0	136
Phase	Allotments	Spent	Enc/ID-Adv	Pre-Enc	Balance	FY 2014	FY 2015	FY 2016	FY 2017	FY 2018	FY 2019	6 Yr Total
	Funding By Phase	- Prior Fu	nding		P	roposed Fi	unding					
(Dollars in Thousands	s)											

Fund	ling By Source -	Prior Fund	ing		ĮP	roposed Fι	ınding					
Source	Allotments	Spent Er	nc/ID-Adv	Pre-Enc	Balance	FY 2014	FY 2015	FY 2016	FY 2017	FY 2018	FY 2019	6 Yr Total
GO Bonds - New (0300)	6,909	3,258	786	100	2,765	2,500	3,000	0	0	0	0	5,500
Pay Go (0301)	5,228	529	112	0	4,587	0	0	0	0	0	0	0
TOTALS	12,137	3,787	898	100	7,352	2,500	3,000	0	0	0	0	5,500
Additional Appropriation Data		Es	timated C	perating I	mpact Sum	mary						

Additional Appropriati	on Data	
First Appropriation FY		2012
Original 6-Year Budget Auth	30,887	
Budget Authority Thru FY 20	24,237	
FY 2013 Budget Authority C	0	
Current FY 2013 Budget Aut	thority	24,237
<b>Budget Authority Request fo</b>	r FY 2014	17,637
Increase (Decrease)		-6,600
Milestone Data	Projected	Actual

Estimated Operating Impact Summary							
Expenditure (+) or Cost Reduction (-)	FY 2014	FY 2015	FY 2016	FY 2017	FY 2018	FY 2019	6 Yr Total
No estimated operating impact							

Willestone Data	Projected
Environmental Approvals	
Design Start (FY)	10/01/2009
Design Complete (FY)	10/01/2010
Construction Start (FY)	10/01/2009
Construction Complete (FY)	10/01/2015
Closeout (FY)	10/01/2015

Full Time Equivalent Data			
Object	FTE	FY 2014 Budget	% of Project
Personal Services	1.0	136	5.4
Non Personal Services	0.0	2,364	94.6

# FA0-PEQ22-SPECIALIZED VEHICLES - MPD

Agency:

METROPOLITAN POLICE DEPARTMENT (FA0)

Implementing Agency:

METROPOLITAN POLICE DEPARTMENT (FA0)

Project No:

PEQ22

Ward:

Location:

DISTRICT-WIDE

Facility Name or Identifier: VEHICLES

Status:

Ongoing Subprojects

Useful Life of the Project:

Estimated Full Funding Cost:\$16,670,000

### Description:

Project requirements are to support the annual replacement of the Police patrol cars for MPD, currently on a 5 year replacement schedule. As part of the Public Justice cluster, MPD requires the replacement vehicles to support the daily police operations, required by law and the citizens of the District of Columbia to preserve law and order within the District. The goal is to maintain the existing fleet of police vehicles according to an established replacement cycle. This budget returns MPD to the required funding level.

### Justification:

MPD maintains 1,639 vehicles in its fleet including 802 marked cruisers, 409 unmarked cruisers, and 428 speciality/support vehicles.

### **Progress Assessment:**

This project is ongoing to facilitate more rapid replacement of fleet vehicles.

### **Related Projects:**

PEQ20 - Master Lease budget

(Donais in Thousands	·											
	Funding By Phase -	Prior Fur	nding		P	roposed Fi	unding					
Phase	Allotments	Spent	Enc/ID-Adv	Pre-Enc	Balance	FY 2014	FY 2015	FY 2016	FY 2017	FY 2018	FY 2019	6 Yr Total
(05) Equipment	4,270	2,420	1,681	0	169	5,500	3,900	3,000	0	0	0	12,400
TOTALS	4,270	2,420	1,681	0	169	5,500	3,900	3,000	0	0	0	12,400
	Funding By Source -	Prior Fu	inding		P	roposed Fi	unding					
Source	Aliotments	Spent	Enc/ID-Adv	Pre-Enc	Balance	FY 2014	FY 2015	FY 2016	FY 2017	FY 2018	FY 2019	6 Yr Total
GO Bonds - New (0300)	0	. 0	0	0	0	5,500	3,900	3,000	0	0	0	12,400
Pay Go (0301)	4,270	2,420	1,681	0	169	0	0	0	0	0	0	0
TOTALS	4,270	2,420	1,681	0	169	5,500	3,900	3,000	0	0	0	12,400

Additional Appropriation Data	
First Appropriation FY	2012
Original 6-Year Budget Authority	9,688
Budget Authority Thru FY 2013	10,958
FY 2013 Budget Authority Changes	0
Current FY 2013 Budget Authority	10,958
Budget Authority Request for FY 2014	16,670
Increase (Decrease)	5,712

Estimated Operating Impact Summary								ı
Expenditure (+) or Cost Reduction (-)	FY 2014	FY 2015	FY 2016	FY 2017	FY 2018	FY 2019	6 Yr Total	
No estimated operating impact								

Milestone Data	Projected	Actual
Environmental Approvals		
Design Start (FY)		
Design Complete (FY)		
Construction Start (FY)		
Construction Complete (FY)		
Closeout (FY)		

Full Time Equivalent Data			
Object	FTE	FY 2014 Budget	% of Project
Personal Services	0.0	0	0.0
Non Personal Services	0.0	5,500	100.0